## **Reproduction Dash Pads**



				764	2894W
100	100	152		(E) (E)	200
black	red	brt. blue	lt. blue	turquoise	gold

#### 1967 Vinvl Wranned Dash Pad

Vinyl wrapped dash pad featuring a Madrid grain vinyl vacuum formed over a foam core center with a rigid back allowing the dash pad to install correctly while offering an authentic original appearance.

Note: Shipped	oversize.		OSI	
7642894W 7642895W	1967 1967	blackred		
7642896W	1967	bright blue	319.99	ca
7642897W 7642898W	1967 1967	light blueturquoise	319.99	ca
7642899W	1967	gold	319.99	ca

## 1967 Urethane Dash Pad

OER® reproduction of the padded dash for 1967 Camaro. Each dash pad is manufactured in modern urethane materials. Features correct original grain and faux stitching for an authentic factory appearance.

Note: Snippe	ea oversize		بيت	
7642894	1967	black	149.99	
7642895	1967	red	149.99	
7642896	1967	bright blue	149.99	
7642897	1967	light blue	149.99	
7642898	1967	turquoise	149.99	c
7642899	1967	gold	149.99	c
				=



1	7733950W
black red med. b	lue turquoise ivy gole

#### 1968 Vinyl Wrapped Dash Pad

COMPONENTS

CONSOLE

d

DASH

Vinyl wrapped dash pad featuring a Madrid grain vinyl vacuum formed over a foam core center with a rigid back allowing the dash pad to install correctly while offering an original appearance.

Note: Snippea	oversize.		40.00
7733950W	1968	black	369.99 ea
7734026W	1968	red	369.99 ca
7734027W	1968	medium blue	369.99 ca
7734028W	1968	turquoise	369.99 ca
772402011/	1060	in and a	260.00

#### 7734028 1968 Urethane Dash Pad

OER® reproduction dash pad is manufactured in modern urethane materials. Features correct original grain and faux stitching for an authentic factory appearance.


Note: Shippe	ed oversize.		<b>8</b> \$1
7733950	1968	black	259.99 ea
7734026	1968	red	259.99 ea
7734027	1968	medium blue	
7734028	1968	turquoise	259.99 ea
7734029	1968	ivy gold	259.99 ea











#### 1969 OE Style Dash Pad


OER® dash pads feature an injected molded ABS base to eliminate the possibility of shrinkage allowing for a perfect fit every time. Produced with injection molded vinyl skin in the correct Madrid grain, just like Genuine GM dash pads. Factory style stitching makes for a superb reproduction with an authentic OE appearance. Includes all hardware necessary for installation. Dash pads with AC feature the correct cutout area in the center of the dash to install the air vent assembly. Non-air conditioned models do not have cutout.

Without Fa	ctory AC		- OS1
3995785	1969	black	369.99 ea
3995792	1969	red	369.99 ea
3995793	1969	dark blue	
3995794	1969	dark green	369.99 ea
With Facto	ry AC		
3995788	1969	black	369.99 ea
3995789	1969	red	
3995790	1969	dark blue	369.99 ea
3995791	1969	dark green	369.99 ea



OER® reproduction of the padded dash for 1969 Camaro. Each dash pad is manufactured in modern urethane materials. Features correct original grain and faux stitching for an authentic factory appearance. Note: Shipped oversize.

Without Fe	actory AC		OS1
3935941	1969	black	299.99 ea
3950039	1969	red	299.99 ea
8950038	1969	dark blue	299.99 ea
3950041	1969	dark green	299.99 ea
With Facto	rv AC		
3939653	1969	black	299.99 ca
3950043	1969	red	299.99 ea
3950042	1969	dark blue	299.99 ea
3950045	1969	dark green	299.99 ea



#### 1970-78 OE Style Dash Pad

OER® reproduction of the 1970-78 Cheyrolet Camaro dash pad. Produced exactly like the GM factory dash pad with vinvl skin over foam construction to produce a beautiful replica of the original padded dash. Features a rigid injection molded core, the correct grain and factory style faux stitching, to provide an authentic original appearance. Available in black. Includes mounting clips and instructions for installation.





#### 1970-78 Urethane Dash Pad

Produced from all-new American tooling! Manufactured using modern urethane materials with a molded in color process (not painted) and features the correct grain material for an original appearance and quality fit. Includes mounting clips and instructions. Note: Shinned oversize

With AC			081
3972032B	1970-78	black	419.99 ca
3972033B	1976-77	firethorn red	439.99 ca
3972034B	1975-77	light blue	
3972035B	1978	camel tan	
3972036B	1978	dark carmine red	439.99 ca
Without AC			
3972003B	1970-78	black	419.99 ca
3972004B	1976-77	firethorn red	439.99 ca
3972005B	1975-77	light blue	
3972006B	1978	camel tan	439.99 ca

3972006B 1978 3972007B 1978

dark carmine red 439.99 ea

#### Dash Components





#### 1979-81 OE Style Dash Pad

Reproduction of the original Camaro dash pad featuring injection molded foam over an ABS center core providing the proper padding for an original feel and authentic appearance. All mounting holes are correctly placed ensuring accuracy upon installation. This OER

dash pad is manufactured to match the original GM design assuring a precise fit and an authentic factory original appearance. Important: 1979-81 dash pad mounting clip set use R330.

Note: Shipped double oversize. 476641 1979-81 OE style .. 399 99 ca





#### 1982-92 Camaro Dash Pad

Correct reproduction of the original padded dash for 1982-92 Camaro. Manufactured with original grain vinyl wrapping over a urethane molded dash pad structure for a precise fit and authentic original

appearance.	Available i	n black.	
Note: Shipped	double over	size.	- OS2
12511119	1982-92	vinyl wrapped	549.99 ca



#### 1993-02 Genuine GM Dash Pad

The sun can take its toll on your fourth gen Camaro dash pad. Available exclusively in black, these Genuine GM dash pads for 1993-02 offer an OE solution to the

Note: Ship	057		
G4322 G4357	1993-96 1997-99	Genuine GM	
G4358	2000-02	Genuine GM	670.99 ca



7	197	0-78 Co	iors —	3.37
01 black	02 red	08 medium blue	20 camel tan	54 dark red
	197	9-92 Co	lors –	Dec

01 black	02 red	12 dark blue	charce	al dar gres	k gi	27 ray
	265	1993-9	9 Col	ors	200	_
bli			12 lark o	57 harcoal	59 cognac	<u></u>

#### 1967-99 Form Fitted Padded Dash Cover Replacement form fitted padded dash covers for 1967-99 Camaro models. Produced from 100% solution

dyed polyester material. Contoured to the shape of the dashboard Note: Please add two digit color code when orde

21200	1967-68	all	39.99
21400	1969	all	39.99
21500	1970-78	without AC	39.99
21600	1970-78	with AC	39.99
21700	1979-81	all	39.99
21800	1982-83	all	39.99
22100	1984-92	all	39.99
22600	1993-96	w/o factory alarm	39.99
22700	1997-99	all	39.99
			_

ca

ca

ca

ca



#### 1968 Deluxe Dash Pad Trim Moldings Reproduction deluxe dash pad trim moldings for 1968 Camaro models with deluxe interior. Designed and

manufactured to replace the originals exactly using the same fastening system as the factory pieces. Includes LH, RH, and center connector molding as shown. Note: Designed for original GM dash pads and vinyl wrapped dash pads. Will not fit OER® urethane dash pads. K156 1968 149 99 set

K1433	3980355	3980361	K1440
	549		1 2 2 1 1 1 1 1 1 1 1 1 1 1 1 1 1 1 1 1

#### 1969-81 Camaro Padded Dash Clip Sets

Individual clips or sets of clips used to install reproduction or Genuine GM padded dash. 1970-78 GM dash pad installs with 3 clips (1 long and 2 short). OER® reproduction dash pads install using 6 clips

Dash Pad			
R849	1969	6 piece	8.99 sc
K814	1969	16 piece	12.99 se
R310	1970-78	6 pc for OER® pad	11.99 se
R311	1970-78	3 pc for GM pad	8.99 se
R330	1979-81	3 piece	14.99 se
Individual	Clips		
K1433	1968	pair	12.99 pr
12338152	1969	6 required	2.29 ea
3980355	1970-78	short style - RH	2.99 ea
3980361	1970-78	long style - LH	3.99 ea
3980355	1979-81	1 required	2.99 ea
K1440	1979-81	2 required	1.99 ca

#### 1979-81 Dash Pad Bracket — LH

This dash pad retainer bracket is required to retain the driver side portion of the dash pad to the instrument dash panel on 1979-81 Camaro models. Mounted on the upper left side of the dash pad where the instrument cluster is inserted, this bracket helps to line the dash pad properly and secure it in place.

K7904 1979-81 I.H ... 11.99 ca



#### 1982-92 Dash Pad Support Block Reproduction center dash pad support block for all

1982-92 Camaro models. Glued to the underside of the dash pad near the center to support the pad and prevent sagging 14046089 1982-92 2 required....... 18.99 ea



#### 198*2-*02 Fuse Panel Cover

Reproduction fuse panel cover for 1982-92 and 1998-02 Camaro models. Reproduced in ABS plastic with the correct texture, details, and markings. 15214 1982-89 911 28.99 ca 15249 1990-92 34.99 ca all... 34.99 pr 152952 1998-02 with LS1

DASH COMPONENTS













o

## Dash Components



#### 1967-68 Dash Carrier Assembly

Reproduction dash carrier assembly for 1967-68 Camaro models. Injection molded to exact specifications. Houses the speedometer and fuel gauge on the dash. Includes correct heat stamped silver rings

where required for an original appearance. 6480760 1967-68 dash carrier...... 129.99 ea K6701 1967-68 carrier screw set 4 99 set



#### 1969 Steel Dash Insert

Bolt-in steel dash insert for 1969 Camaro models Fabricated from 18 gauge steel and available with or without provisions to bolt in the stock heater/AC controller. Includes mounting studs for the stock windshield wiper switch and a hole for the stock headlight switch. An AC duct is also available on the left upper panel. Accommodates gauges up to 5" diameter, sold separately. All gauge and radio holes must be cut by purchaser.

Note: Special order, non-returnable.

Dash Insert without Hole for Vent D104012 1969 w/o heater and AC 834.99 ea





#### 1969 Instrument Panel Lamp Socket Plate

OER® reproduction instrument panel lamp socket plate for 1969 Camaro models. This EDP coated plate attaches to the back of the instrument housing, above the gauges, to provide access to mount the instrument panel lamp sockets. 2 plates required per vehicle. Includes hardware (2 screws and 1 wire retainer clip). 1969 lamp socket plate ..... 19.99 ea 748683 1969 hardware.... 2.99 set

# 1969 Instrument Lens Assembly

Stamped steel dash instrument lamp lens assemblies for 1969 Camaro models. These highly accurate reproductions feature the correct green lens and the same black and white painted surfaces as the originals. Replaces original GM part #6482855 Sold in pairs. 1969



## 1967-68 Dash Carrier Chrome

Make your original dash carrier look new again with this reproduction chrome trim. These high tech, ultra thin chrome Mylar ovals are precisely die-cut and adhesive backed for a simple installation. Instructions included. 23.99 pr KW604 1967-68...

#### 1967-68 High Beam Indicator Set

Headlamp high beam indicator bulb housing, red lens, ground strap, and mounting screws for 1967-68 Camaro models. Mounts on the upper portion of the rear section of the plastic instrument

carrier. The ground strap is instrumental in grounding the high beam indicator light and gauge cluster assembly. Bulb and wiring not included. For bulb use #1895

Note: The wire formed ground strap included with this set, is used for 1967 models only. The flat die-stamped nd strap is used for 1968 models. 748620 1967-68 49 99 cet



#### Reproduction dash instrument bezel for 1969 Camaro models which matches the original in quality and fit. Dash variation provisions including clock or fuel gauge

are incorporated allowing easy replacement depending on the cars options. Includes correct wording in original lettering, Without Tell-Tale, ote: Must be modified to install convertible top switch.

6482249 1969 instrument carrier 279 99 ea DASH COMPONENTS

#### 1969 Center Dash Rezels w/l ens 🔥

Correct injection molded reproduction dash bezels for 1969 Camaro with center dash clock or center dash fuel gauge. Each bezel is designed to match the original in every detail and includes correct lens for each bezel. Clock Bezel and Lens

3043616

3943616 1969 Fuel Gauge Bezel and Lens 29 99 ca

## 1969 Center Dash Carrier Clips

Reproduction of the correct center dash clip that holds the bezel and lens on vehicles equipped with the optional center dash fuel gauge or dash clock. 17.99 pr HC293 1969



#### 1967-69 Dash Carrier Clips

Reproduction dash carrier clip set for 1967-69 Camaro models. These clips mount the dash carrier assembly to the dash. These specialized clips are manufactured by OER® to factory specifications for an original fit.
Replace those old bent, broken, or missing clips with brand new ones with correct contours to mount the dash carrier more easily. Clips for 1967-68 sold in pairs, 1969 sold as a set of 10. C68200 1967-68 pair.. 5.99 pr

## 🏴 1970-72 Dash Carrier Rezel

OER® reproduction dash carrier bezel for 1970-72 Camaro models. Dash carrier is precision manufactured in quality injection molded ABS and replicated the original dash carrier exactly. Features correct dimensions opening for gauge instrumentation and correct chrome rings around each opening matching the OE carrier. Refer to part number #K999 for carrier assembly installation hardware. Hardware not included.

with chrome trim... 199.99 ea

#### 🍱 1976-78 Dash Carrier Bezel

1970-72

OER® reproduction of the original dash carrier assembly for 1976-78 Camaro models originally equipped with the deluxe interior woodgrain trim package. Dash carrier is injection molded as original and includes the correct wood trim and black painted accents as shown. Exact reproduction down to the finest detail for an original and authentic appearance. Includes wording "LIGHTS" and "LIGHTER" in white lettering in the correct font for authenticity. For hardware use #K999. Hardware not included

1976-78 woodgrain ..... 249 99 ca



#### 1970-78 Dash Carrier Hardware Reproduction dash carrier bezel assembly screw and

J-nut set for 1970-78 Camaro models. Each set includes: 4 black oxide #8 screws and 4 phosphate #8 J-nuts to mount the dash carrier assembly to the dash. 1970-78

16 99 set

1060

ď

#### Dash Compone



#### 1967-68 Interior Center Dash Panel 🔥

Quality reproduction pebble grain or walnut woodgrain center dash panel assemblies. Covers the area of the radio, heater control and ashtray section. Available for air conditioned and non-air conditioned Camaro

models. Mounting screws not included. Note: \*Models with radio delete onti

	bble Grain			
K202	1967-68	without factory AC	68.99	c
K202R*	1967	w/o AC, w/o radio	68.99	c
K203	1967-68	with factory AC	68.99	c
K244		delete plate		

walnut without AC... 84.99 ea 1968 walnut with AC 1968

#### 167242 1967-68 ARS Center Panel

84 99 ca

Custom center dash panels without gauges for 1967-68 models, Available with 2-1/16\* or 2-5/8\* holes, Finish matches dash carrier panels.

brushed aluminum, 4 for carbon fiber.					
16724	1967-68	four 2-1/16"			
16725	1967-68	four 2-5/8"			

#### 1967-68 Center Dash Panel Retainer 🔥

OER® reproduction retainer for the center dash section to hold the plate onto the dash. Screws not included. 3893822 1967-68 6 99 ca



#### 1967-69 Radio Delete Plate Radio delete plates molded from sturdy black ABS

plastic. The 1967-68 plate includes the "pebble grain" texture to match the surrounding dash. The 1969 plate has chrome trim like the original. All mounting

hardwar	e is included	l with each plate.	
RD01 RD02	1967-68 1969	standard interior	89.99 ea 99.99 ea
RD03	1060	daluva interior	100 00 an



#### 1969 Cherrywood Dash Plate Sets

OER® reproduction Cherrywood dash plates for 1969 Camaro models with special interior group (Z23) or custom interior (Z87). Dash section with holes for emblem and moldings, glove box door, and ashtray sections. Available with or without radio and windshield wiper plate. Will match OER® console shift plates and other woodgrain products manufactured by OER®

Note: Includes a protective seal over the woodgrain that must be removed before installing on vehicle. Glove box

Dash Plate				
K153	1969	w/o radio & wiper plate	229.99	set
R157	1969	w/radio & wiper plate	249.99	set
Component				
3945971	1969	wiper/headlight plate	19.99	ca
3945973	1969	power top/defroster	19.99	ca
K152	1969	radio plate	29.99	DI
3965143W	1969	ashtray door/hinge	69.99	ća
3945905	1969	glove box door/hinge	79.99	ca



#### 1969 Dash Grab Handle & Molding Kit 🗥 Reproduction 1969 Camaro dash panel grab handle and molding kit that is located above the glove box

door on the dash. Includes: the black plastic molding with silver trim, grab handle with chrome bezels, Camaro script emblem, and all necessary retainers and hardware.

		ompiete Kit	
Dash Gra	b Handle	Kit	
R8090	1969	complete kit	124.99 k
	(	omponents	
Instrumer 3939692		Molding	21.99 c
Dash Gra 3925430			39.99 e
Dash Gra K206	b Handle 1969	Chrome Bezels	19.99 p
Dash Gra 3948552		Retainer Plates	24.99 p
Camaro I. 3950003	nstrumen 1969	t Panel Emblem	23.99 e

#### 1969 Dash Molding Retainer

Correct reproduction dash panel molding retainers for 1969 Camaro models. These retainers attach the molding to the dash panel. 3922826 1969



# 19797

#### 1979-81 728 Brown Brushed Dash Insert

This insert set exactly replicates the original 1979-81 Chevrolet Camaro "Z28 Brown" brushed aluminum dash insert. Dash insert sets will apply to both original Camaro Z28 models and Z28 clones. Each piece is precision laser cut and has 3M double sided tape preapplied on the back of each piece. Also includes step by step instructions, glue, extra double sided tape, brushes and steel wool, and a silver "argent" paint pen to redo the silver lining on the original plastic dash bezel!

	ifter, and Rai	dio Inserts	
19793	1979-80		394.99 set
19797	1981		394.99 set
Dash and	Shifter Inse	rts	
19792	1979-80		374.99 set
19796	1981		374.99 set
Dash and	Radio Inser	ts	
19794	1979-80		374.99 set
19798	1981		374.99 set
Individua			
19791	1979-80	dash insert	
19795	1981	dash insert	
19799	1979-81	shifter insert	46 99 ca



#### 1970-78 Lower Steering Column Cover

OER® reproduction lower dash steering column cover for 1970-78 Camaro models. This quality plastic reproduction features the original grain texture and chrome trim that matches the other sections of the dash. 3972011 1970-78 140 00 69



# 1973-76 Dash Panel Instrument Trim Panel

#### This is an OER® reproduction lower dash panel section that houses the in-dash radio, glove box section and air vent assembly. The trim panel is manufactured to exact specifications for 1973-76 which is known as the first design in 1976 Camaro models. However, this panel can be used as a service replacement on 1970-72 models with only a cosmetic difference being that this panel is equipped with the seat belt warning lens found on

the later 1973-76 style panel. Additionally, this panel will also fit 1976-81 models with slight modifications to the radio holes ote: 1st design has dimension between radio holes of 6-1/4\*, the 2nd design has dimension between radio holes of 5-3/4°.

6264754 1973-76 1st design













W

o

## strument Panel Components



OER® reproduction of the 1969 lower steering column cover. Installs directly below the steering column assembly and covers the area between the column

3914799	1967-68	2 piece	32.99	ca
3949736	1969	column cover	24.99	ca
A9100227	1969	hardware	2.99	se







#### 160502 1967-69 Lower Steering Column Cover

160501

These steering column covers are available to complete your custom ABS dash panel. Available in your choice of black, brushed aluminum, or carbon fiber finish. 167501 1967-68 black 30 00 00 167502 1967-68 brushed aluminum 30 00 69 1967-68 167504 carbon fiber 30 00 69 169501 1969 black 39.99 ea 169507 1969 brushed aluminum 39.99 ea 169504 1969 carbon fiber..... 39.99 ca



#### 1967 Speedo and Fuel Gauge Lens 🔥

Reproduction speedo and fuel gauge lens for 1967 Camaro models. Manufactured to exact dimensions allowing installation in original or OER® reproduction instrument carriers



#### 1968 Dash Speedo Gauge Lens

Reproduction speedometer gauge lens for 1968 Camaro models. Features a hot stamped, chrome style ring around each gauge opening. Manufactured to exact dimensions and will fit original or OER® reproduction instrument carriers. For vehicles with optional console gauges and a Tic-Toc-Tach, the lens includes the small hole for the clock reset knob Without Console Gauges

74	INST	RUMENT PAR	тв
With Cons 6481587	ole Gaug 1968	with tachometer	39.99 ea
6481576	1968	without tachometer.	39.99 ea



## 1967-68 Instrument Panel Lens

Reproductions of the instrument panel warning lamp lenses for 1967-68 Camaro speedometers. Lens covers the lamps at the bottom of the speedometer and features

K494	1967	fuel/brake	12.99 ea
K492	1968		12.99 ea
K493	1967-68	gen/temp	12.99 ea



## 1969 Speedometer/Fuel Lens Assembly

Exact reproduction speedometer lens assembly for 1969 Camaro models. Installs directly into the instrument carrier assembly. Speedometer lens includes: LH turn signal indicator, fuel, brake, and bright lights indicators. Fuel lens includes: RH turn signal indicator, generator, temp, and bright lights indicators.

6482842 6482843	1969 1969	speedometer lens fuel lens	
			OT.



#### 1969 Center Dash Lens

Reproduction center dash clock and fuel gauge lenses. The clock lens features the correct hole location to allow the dash clock stem to come through. The fuel lens was used on 1969 Camaro models with a tachometer

LEN27 19 LEN28 19	69 clock	



#### 1969 Instrument Panel Center Lamp Lens

NED.

Reproduction instrument panel center lamp lens assembly for 1969 Camaro models. This lens assembly covers the center fuel gauge or clock lamp. Includes correct luminous green lens as shown. 3951214 1060

#### 1970-81 Dash Lens Assembly

Reproduction cluster case for 1970-81 Camaro models with or without gauges. The turn signal location is changed on 1979-81 models to the center of the lens as opposed to the bottom as on 1970-78 models. This is an injected molded reproduction instrument cluster lens assembly designed to replace the original cracked or damaged unit

6493584 25047802 25018346 25020370	1970-78 1979-81 1970-78 1979-81	without gauges without gauges with gauges with gauges	109.99 ea 129.99 ea
		200	

# 1970-81 Dash Gauge Lens

# Reproduction dash gauge lens for 1970-81 Camaro

models. Manufactured to exact factory specifications Fits original or reproduction dash cases with or without factory dash gauges. 3999485 1970-81 69 99 ca





#### 1970-80 Instrument Cluster Case 🔥

Reproduction instrument cluster cases for 1970-80 Camaro models as listed above. These injected molded instrument cluster cases are designed to replace a cracked or damaged original.

Note: Replacement for 1981 models. If using on 1981 models a non-speed warning speedometer is required.

25021020 1970-80 with gauges ...... 119.99 ea 25021021 1970-80 w/warning lights 119.99 ea



# 1970-81 Fuel & Volt Gauge Mounting Plate

OER® reproduction fuel and Volt gauge mounting plate for 1970-81 Camaro models. Manufactured to factory specifications, right down to the correct finish. 9743001 1970-81 .....

# 1969 Dash Cluster Brace

Reproduction rear dash cluster brace for 1969

Camaro models. HC449 1969 12.99 ca

COMPONENTS

CONSOLE

d

m



## nstrument Panel Components



#### 1982-89 Dash Gauge Lens

Reproduction dash gauge lenses 1982-89 Camaro models. When installing a 140 speedometer it will be necessary to replace your dash gauge lens due to variation of trip odometer location.

ortant: 140 MPH speedometer lens features trip hole a 10:00 position or 6:00 position. With 85 MPH, 120 MPH Speedometer

25045324 1982-88 without trip, no hole 69.99 ea With 140 MPH Speedometer

25045478 1982-86 trip hole on top	69.99 ea						
25053742 1984-89 trip hole on bottor	n 64.99 ea						



#### 1993-02 Color Gauge Face

These pro-style display facings are manufactured in the United States and replace the original faces, using your existing gauges! Easily installed, these faces can be installed by anyone with a moderate degree of mechanical ability and patience. You must know how to remove your original cluster from the dash. For those who don't have time or mechanical knowledge for this project, we recommend a competent mechanic.

quick and inexpensive project.						
CGF12	1993-96	V6 white overlay	129.99 ea			
CGF14	1997-98	Z28 white overlay	148.99 ca			
CGF15	1999-02	Z28 white overlay	178.99 ca			









OER® replacement of the clock reset knob. Includes knob with retaining nut. Measures: 15/16" long.

Note: This repl original in app	acement part may differ slightly f. earance.	rom the	
14053344	1967-81	10.99	SI





#### 1967-81 Quartz Clock Conversion Set

Has your classic's clock come to a halt? Rebuild it with one of these quartz movement conversion sets: Each set can be installed with basic hand tools and

includes hardware and instructions.

Note: *Not for use with Westclox or GT.						
S3015*	1967	with or w/o gauges	104.99 ca			
N3085	1968	use with tic toc tach	104.99 ca			
T3025	1969	use with dash clock	104.99 ca			
B3115	1970-81		104.99 ca			







#### 1967-71 Replacement Clock Bulb 🔥

Correct replacement bulb for Camaro clocks. Each bulb will replace the original.							
1895		console mounted	1 00 an				
194		dash mounted	1.99 ca				
168	1969-71	dash mounted	1.99 ea				



#### Instrument Cluster LED Ungrade Set

Replace the stock bulbs in your instrument cluster with direct replacement, super bright LEDs. These LEDs operate 75% cooler than traditional bulbs and bring crisp, vibrant light to your dash. Each 1/2" bulb features 5 light emitting diodes for 360 degree illumination. Installation is easy, just twist out your old bulb sockets and twist the new LEDs into your cluster. Fits select Camaro, Firebird, Nova, and Impala models. These dimmable LEDs are available in white, red, green, and blue for bright vibrant gauge illumination. Sets include 6 LED lamp assemblies.

Note: Please verify that your printed circuit/cluster accepts 1/2" bulb sockets.

				_
A9100304	blue	6 piece	59.99	set
A9100303	green		59.99	
A9100302	red		59.99	
A9100301	white	6 piece	59.99	set



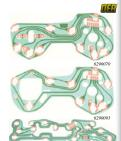
#### 5/8" Dash Instrument Lamn Socket & Rulh Reproduction of the instrument cluster lamp

bayonet style socket for GM dashes. Each socket is manufactured to exact specifications. Includes socket and correct 194 style bulb. CV1907 socket with bull-

A9100305 194	socke bulb	t only			1.99	ea ea
1	4	4	4	_	3	

Replace missing or broken J-clips with these original style reproductions. Each clip accepts a #8 screw and measures 5/16" from center of screw hole to the edge of the clip. Perfect for panels measuring from 1/16" to 5/32" in thickness. Buy the individual clip or buy 10 cline and save! Δ14526 J-clip 99 ca each ...

8 99 set







#### 1967-89 Printed Circuit Installing aftermarket gauges isn't your only option

to get the data that you need. Restore the correct operation of your stock instruments with reproduction printed circuits for the back of the OE instrument cluster assembly. Each printed circuit is meticulously manufactured to exact factory specifications to work

just like ne	w!		
6290070	1967	with or w/o tach	69.99 ea
6290070	1968	without tachometer	69.99 ea
6290093	1968	with tachometer	69.99 ea
8901670	1970-81	with warning lamps	69.99 ea
8901671	1970-81	with gauge package	69.99 ea
25045479	1982-84	with warning lamps	89.99 ea
25045480	1982-85	with gauge package	89.99 ea
25076360	1984-86	with digital dash	89.99 ea
25079868	1985	with warning lamps	89.99 ea
25081606	1986-89	with warning lamps	89.99 ea
25081605	1986-89	with gauge package	89.99 ea



#### 1967-81 Printed Circuit Board Connector

Problems with your circuit board connector? Here is the solution. This connector includes terminals for both gauge and non-gauge vehicles. BW900216 1967-68 .... 16.99 ea BW900216 1970-81 16 99 ca









R108



# ASH & CONSOLE COMPONENTS

#### Speedometers



#### 1967 Speedo w/o Speed Warning 🔥

OER® reproduction standard 120 MPH speedometer for 1967 Camaro models without speed warning. Speedometer face is designed to duplicate the original in every detail. Correctly calibrated and ready-to-install. 1967 standard .... 269.99 ea



#### 1967 Speedo w/Speed Warning

Reproduction of the desirable and highly sought after 1967 Camaro RPO code U15 (speed warning indicator) speedometer. Speedometer face is designed to duplicate the original in every detail. Correctly calibrated and ready-to-install.

ote: Speed warning control cable sold separately 6480796 1967 speed warning...... 289.99 ea



#### 1968 Speedo w/o Speed Warning 🔥

Reproduction 1968 Camaro standard 120 MPH speedometer without speed warning. Speedometer face is designed to duplicate the original in every detail. Correctly calibrated and ready-to-install.

6481843 1968 standard



#### 1968 Speedo w/Speed Warning

Reproduction of the desirable and highly sought after 1968 Camaro RPO code U15 (speed warning indicator) speedometer. Speedometer face is designed to duplicate the original in every detail. Correctly calibrated and ready-to-install.

Note: Speed warning control cable sold separately 6481845 1968 speed warning...... 289.99 ea



6482887



#### 1969 Speedos w/o Speed Warning 🔥

Quality reproduction 120 MPH or 140 MPH speedometers for 1969 Camaro models without speed warning option. Each unit is cosmetically correct and duplicates the original in every detail. Correctly calibrated and ready-to-install. This speedometer does not include the speed warning option. Features AC decal on bottom as original. 140 MPH tach installs in place of 120 MPH easily for a factory fit. 6482887 1969 120 MPH. 209.99 ea 6492575





1969 Speedos w/Speed Warning 🛕

Reproduction 120 MPH or 140 MPH speedometers for 1969 Camaro models with the desirable and highly sought after 1969 Camaro RPO code U15 (Speed Warning Indicator). Speedometer face is designed to duplicate the original in every detail. Correctly calibrated and ready-to-install. Features the AC decal at bottom as original.

Note: Speed warning control cable and bracket sold separately.

6482888 120 MPH ..... 239.99 ea 6492576 1969 140 MPH ..... 199 99 ca



#### 1970-78 Speedometer

OER® reproduction speedometers for 1970-78 models.

Manufactured to exact factory specifications. For models withor without gauges, 150 MPH speedometer is only correct for 1970-74 models, but will install in 1975-78 dash carriers as original. Correctly calibrated and ready-to-install. 8987263 1970-78 130 MPH ...... 329.99 ca

# CONSOLE COMPONENTS



## Speedometer Components



## 1967-69 Speed Warning Control Cable

Reproduction control cable for all 1967-69 Camaro models with the desirable and highly sought after RPO code U15 (Speed Warning Indicator).

6454841 1967-69 29.99 ca



#### 1969 Speed Warning Cable Bracket 🔥

A high-quality reproduction of the control cable bracket for 1969 Camaro models with the desirable and highly sought after RPO code U15 (Speed Warning Indicator). 1969 bracket



#### 1967-69 Speedo Cable Grommet

OER® reproduction speedometer firewall grommet for 1967-69 Camaro models.

3792008 1967-69.





4 69 00

#### Speedometer Driven Gear Factory GM speedometer driven gears. Replace your

original gear or use a different gear for speedometer correction when changing rear axle ratios and tire sizes. G8795 17 tooth purple . brown . 8.99 ca G8796 18 tooth 8.99 ca G8797 19 tooth natural 7.99 ca G8096 11.99 ca 20 tooth blue G8095 21 tooth red G8097 22 tooth green G8798 22 tooth silver... G8100

7.99 ca 7.99 ca 7.99 ca 24 tooth yellow 9.99 ca 33.99 ea 0774413 34 tooth light green ...... 1359271 red 29 99 ca 37 tooth 1359272 38 tooth blue 25.99 ca 1362048 40 tooth 33.99 ea black 1362049 42 tooth 31.99 ca green. 9780470 44 tooth dark gray light blue 25.99 ca 9775187 45 tooth 25.99 ca



## 1971-92 Speedo Drive Gear Clip

Genuine GM speedometer drive gear clip for 1971-92 models with manual or automatic transmissions. G7612 1971-92 6 99 ca



#### 1967-69 Four-Speed Speedometer Cable Clip

The 1967-69 four-speed speedometer cable clip used to hold the speedometer cable onto the firewall transmission tunnel 1967-69 HC74 9 99 ca





#### Speedometer Gear Housings

Reproduction speedometer gear housings for Powerglide, TH350 and TH400 transmissions. Each housing is manufactured as original in either steel or aluminum. Includes the speedometer gear shaft seals. nportant: Please verify speedometer gear housing diameter

prior to oraeru	tg.		
P	G/TH350 Tr	ansmission	1
Steel - 7/8"	Diameter Spee	do Gear Hous	ing
A8175204	18-23 teeth	steel	25.99 ea
	TH350 Trai	nsmission	
Aluminum -	2" Diameter 3	Speedo Gear H	ousing
		aluminum	
Δ8175201	40-45 teeth	aluminum	30 00 69

TH400 Transmission meter Speedo Gear Housin A8175202 36-39 teeth aluminum.... 39.99 ea aluminum.... 39.99 ca A8175203 40-43 teeth



#### 1967-82 Speedometer Cable

Speedometer cables without grommet for 1967-82 amaro models. Various length measurements for different models

Note: *Model	ls with cruise c	ontrol.		
	On Lower C			
6454481	1967-69	3-speed	29.99	ea
6454481	1967-72	4-speed	29.99	ea
6454481	1974	all	29.99	ea
6454481	1973-75	TH350	29.99	ea
55" Thread	On Lower C	able		
6478125	1967-69	all	29.99	ea
6478125*	1982	4-speed	29.99	ea
69" Push-0	n One Piece	Cable		
6478176	1969-70	Powerglide	29.99	ea
6478176	1969-70	4-speed	29.99	ea
6478176	1969-74	3-speed	29.99	ea
73" Thread	-On Lower C	able		
6478128	1967-69	all	29.99	ea



#### 1967-69 Speedometer Cable

Reproduction speedometer cables for 1967-69 Camaro				
models. Includes pre-installed firewall grommet				
Feature correct fittings, crimp ends, casing, and cable.				
KW874	1967-68	37-1/2"		
KW876	1969	62"		
KW877	1969	71"	35.99 ea	

#### U-Cut-to-Fit Speedo Cables

High-quality cut-to-fit 7 speedometer cables are designed to work with factory speedometers with a 5/8"-18 male thread or any cable driven aftermarket speedometers such as AutoMeter. Stewart Warner, or VDO.

SP1501 The transmission end is designed to fit most transmission driven gear adaptors (not included). and the inner cable and outer housing of these

cables can be cut-to-fit most GM transmissions. SP1501 stainless steel housing ...... SP1500 black housing .... 117.99 ea *ACDelco* 





1967-89 Speedometer Cable Genuine ACDelco replacement speedometer cables.

Originality in all aspects of your restoration is important. Why replace your original cables with aftermarket generic cables that may or may not fit your application when the OE style cables are available. te: \*With console. \*\*Without cruise control. Wishaus Casina

Upper Ca					
G8103	1967-68	4-spd w/350, 396			
G8103	1968	4-spd w/o posi	56"	44.99	ca
	И	lith Casing			
One Piece					
G9728	1967-68		73"	58.99	ca
G9728	1967-68	Powerglide	73"		
G9723	1967-68	4-spd/TH 350	92.5"		
G9723	1967-68	Powerglide	92.5"	66.99	ca
G9724	1967-68	4-speed	84"	50.99	
G8793	1970-72	automatic		53.99	
G8114	1981	all without CC	78"	50.99	ca
G8114**	1982	305H, M24	78"	50.99	ca
G8114	1984-89		78"	50.99	ca
Upper Ca	bles				
G8110*	1969	4-spd w/6 cvl.	46"	51.99	ca
G8110	1973-75	AT, F70 x 14 tires	46"	51.99	ca
G8110	1976-81	with cruise		51.99	
G8110	1977	4-speed, M20	46"	51.99	ca
G8110	1978-80	4-speed	46"	51.99	ca
G8110	1977-81	3-speed	46"	51.99	ca





Replacement clip for 1969-81 models. 6491006 1969-81



#### Cable-X Speedo Drive Converter If you've swapped a modern transmission into your

classic, you probably need Cable-X. It's the easy way to operate your mechanical speedometer with a vehicle speed sensor equipped transmission for electronic speedometers. Available for either snap-on or thread-on speedometer cable fittings. It's a snap to install with only three wires: hot, ground, and signal. 18608 snap-on cable 419.99 ea













1860T

# COMPONENTS ď

#### 1967-69 Tachometers/Gauges



6468909 - red line at 5000 RPM with 7000 max RPM











6468715 - red line at 6000 RPM with 7000 max RPM

6468910 - red line at 5500 RPM with 7000 max RPM

6468911 - red line at 6000 RPM with 7000 max RPM

#### 1967 Tachometer

Reproduction 5000 RPM, 5500 RPM, or 6000 RPM red line tachometers for 1967 Camaro models with original code option U17 (special instrumentation). 5000 red line tachs were originally installed on models with 327. 5500 red line tachs were originally installed on models with 350 or 396/325HP. 6000 red line tachs were originally installed on models with Z28 or 396/375HP. Manufactured to exact factory specifications. You can replace your original tachometer or add a new tachometer to a Camaro that wasn't originally equipped with a tach by adding the necessary wiring and circuit board.

1967	6000 red line	299.99	ca	
	1967 1967 1967	1967 5500 red line	1967 5000 red line 299.99 1967 5500 red line 299.99	1967 5000 red line 299.99 ea 1967 5500 red line 299.99 ea

#### 1968 Tic-Toc-Tachometer

Reproduction 5000 RPM, 5500 RPM, or 6000 RPM red line tachometers for 1968 Camaro models, 5000 red line tachs were originally installed on models with 396/325HP and 396/350HP. 5500 red line tachs were originally installed on models with 327 and 350, 6000 red line tachs were originally installed on models with Z28 or 396/375HP. Manufactured to exact factory specifications. You can replace your original tachometer or add a new tachometer to a Camaro that wasn't originally equipped with a tach by adding the necessary wiring and circuit board.

Note: Not fo			
6468714 6468713	1968 1968	5000 red line	
6468715	1968	5500 red line	359.99 ca



6469381 - red line at 5000 RPM with 7000 max RPM



6469382 - red line at 5500 RPM with 7000 max RPM



6469384 - red line at 6000 RPM with 8000 max RPM

#### 1969 Tachometer

Reproduction tachometers for 1969 Camaro models 5000 red line tachs were originally installed on SS-350 models. 5500 red line tachs were originally installed on models equipped with 396/325HP or 396/350HP

189.99 ea

189 99 ca

engines. 6000 red line tachs were originally installed n models with Z28 package or 396/375HP engine. Manufactured to exact factory specifications including correct AC decal. Originally installed in models with console gauges.

Note: *With 8000 RPM n			naximum. Not for HEI	systems.		
	5000 RPM	PM Red Line 2 1969 396/325, 2 PM Red Line				
	6469381	1969	SS-350	189.99 ea		
	5500 RPM	Red Line				
	6469382	1969	396/325, 396/350	189.99 ea		
	6000 RPM	Red Line				
	6469383	1969	396/375HP, 427	189.99 ea		

1969 6469384 1969

6469383

#### In-Dash Gauges



#### 1970-78 Camaro Tachometer Reproduction tachometers for 1970-78 Camaro models. This reproduction duplicates in every way the original

appearance and functionality. For all Camaro models with original factory gauges. Originally installed on all 1970-78 V8 models except 1970-74 Z28 or big block models. 7000 RPM with 5000 RPM red line. 5657040 1970-74 all 5000 red line.. 269.99 ea 5657040 1975-78 V8 5000 red line .. 269.99 ea

Restoration Parts



## 1967 Dash Fuel Gauge

Reproduction standard in-dash fuel gauge for 1967 Camaro models. This gauge includes the RH turn signal and warning light provisions. For all models not equipped with an in-dash tachometer. 6457934 1967 dash fuel gauge ..... 229.99 ea

Restoration



#### 1968 Dash Fuel Gauge

Reproduction standard dash fuel gauge for 1968 Camaro models. This gauge includes the RH turn signal and warning light provisions as shown. For models not equipped with an in-dash tachometer. 6431002 1968 dash fuel gauge . 229 99 ca

#### 1969 Dash Fuel Gauge Parts Restoration

Reproduction standard dash fuel gauge for 1969 Camaro models Originally installed on vehicles that did not include an in-dash tachometer Features correct faceplate with AC decal

6431172



149 99 69

#### 1969 Center Dash Fuel Gauge Reproduction center Restoration

fuel gauge for all 1969 Camaro models originally equipped with a tachometer but without console gauges Mounts in the center of the dash area between the speedometer and tachometer Includes the outer housing for easy mounting to the dash carrier assembly.

Note: Lens and faceplate sold separately. 6431307 1969

# 149.99 ca

#### 1970-78 Camaro In-Dash Fuel Gauge

Reproduction 1970-78 Camaro in-dash fuel gauge. Includes original style lettering with correct colors. Will install and mount as original. For 1970-78 models that included factory gauges Note: There may have been minor changes to the face lettering in later year models However vauve will fit and work as original

all with gauges .. 99.99 ea 1970-78

#### 1969 Center Dash Clock



or reproduction gauge carrier assemblies. 3951213 1969... 149.99 ea

#### 1967-69 Low Fuel Warning Module

Originally installed on 1967-69 models with optional console gauges This indicator helped the driver to make sure he had fuel in the tank. May be used for replacement of existing defective modules or when converting vehicles from no gauges to factory gauges. Note: Original plugs into backing plate, this

49.99 ca CG24 1967. 49 99 ca CG25 1968-69

1970-78 Camaro In-Dash Clock

OER® reproduction clock for 1970-78 models. Manufactured to factory specifications and features accurate and correct markings. Features a quartz movement for accuracy. 3980116 1970-78



6473741

alde.

#### 1970-78 Amp and Volt Gauge

OER® reproduction Camaro amp or Volt gauge for all 1970-78 models that included factory gauges. Features correct markings along with original colored faceplate. Will fit and install correctly into existing gauge housing. Note: There may have been minor changes to the face lettering in later year models. However, gauge will fit and 6473741

1970-75 119 99 ca 1976-78 Volte 90 99 69



#### 1970-79 Camaro Temp Gauge OER® reproduction temperature gauge unit for 1970-79

Camaro models with factory gauges. Features correct markings along with original colored faceplate. Will fit and install correctly into existing gauge housing. 6489856 1970-79 109 99 ca



#### 1982-89 Camaro Temp Gauge

Reproduction coolant temperature gauge for 1982-89 Camaro models. Replace your faulty original with this high-quality reproduction. 1982-89 C95130 59 99 ca











## 2 П ď e

m

#### Resto-Mod Gauge Panels

#### Panel Styles to Choose From











169







I/I/TRA-LITE

170201







1967-68 Custom ARS Panels with 6 Gauges

These panels feature 3-3/8" speedometer and

tachometer, and 2-1/16" oil pressure, water

temperature, fuel level, and voltmeter gauges. See AutoMeter section for gauge details.

Important: Sending unit for electric speedometers must be purchased separately. SPORT-COMP gauge sets feature

mechanical gauges (except Tach, Fuel, and Volt) and do not

Gauge Style RPM

LED indicators may be purchased separately. ote: Specify panel finish with the suffix: 1 for black, 2 for ushed aluminum, 4 for carbon fiber.

ULTRA-LITE

SPORT-COMP II

ULTRA-LITE II

Carbon Fiber

Phantom II

With 200 MPH Speedometer

Dash Panels without Gauges

two 4-5/8"

With 120 MPH Speedometer 1671004 SPORT-COMP 8k RPM.. 783 99 kis With 160 MPH Speedometer

brushed alm

1671002 Phantom 1671000

1671003

1671007

1671005

1671006

1671008 CORALT

1671011

1671010

1671012 ES

clude a wire harness or LED indicators. Wire harness or

10k RPM 1018.99 kit

10k RPM 1061 99 kit

10k RPM 1123 99 kit

10k RPM 1167 99 kir

10k RPM 1078 99 kit

10k RPM 1173 99 kir

10k RPM 1149 99 kit

10k RPM 1131.99 kit

10k RPM 1125.99 kit

169 99 ca

AM, MUSCLE 8k RPM., 1262,99 kit

1967-68 Custom ABS Panels without Gauges

These panels are available to install your choice of

gauges. Configured with two 3-3/8" holes for Speedo

and Tach and four 2-1/16" holes for auxiliary gauges, or, two 4-5/8" holes for 5" Speedo and Tach.

te: Specify panel finish with the suffix: 1 for black, 2 for

um, 4 for carbon fiber

#### 1969 Custom ABS Panels with 6 Gauges These panels feature 5\* speedometer and tachometer,

and 2-1/16" oil pressure, water temperature, fuel level, and voltmeter gauges. See AutoMeter section for gauge details.

Important: Sending unit for electric speedometers must be purchased separately. SPORT-COMP gauge sets feature mechanical gauges (except Tach, Fuel and Volt) and do not include a wire harness or LED indicators, sold separately. Note: \*With heater/AC/vent cutouts. Specify panel finish with the suffix: 1 for black, 2 for brushed aluminum, 4 for



carbon fiber Pai

rt#	Gauge Style	RPM	Price
h 120 l	MPH Speedomete		
2404	SPORT-COMP	8k RPM	1100.99 kit
2504*	SPORT-COMP	8k RPM	1100.99 kit

With 160 A	1PH Speedomete.	r	
1692402	Phantom	10k RPM	1303.99 kit
1692502*	Phantom	10k RPM	1303.99 kit
1692400	ULTRA-LITE	10k RPM	1313.99 kit
1692500*	ULTRA-LITE	10k RPM	1313.99 kit
1692403	Carbon Fiber	10k RPM	1408.99 kit
1692503*	Carbon Fiber	10k RPM	1408.99 kit
1692407	Phantom II	10k RPM	1394.99 kit
1692507*	Phantom II	10k RPM	1394.99 kit
1692405	SPORT-COMP II	10k RPM	1293.99 kit
1692505*	SPORT-COMP II	10k RPM	1293.99 kit
1692406	ULTRA-LITE II	10k RPM	1398.99 kit
1692506*	ULTRA-LITE II	10k RPM	1398.99 kit
1692408	COBALT	10k RPM	1333.99 kit
1692508*	COBALT	10k RPM	1333.99 kit
1692411	C2	10k RPM	1341.99 kit
1692511*	C2	10k RPM	1341.99 kit
1692410	AM MUSCLE	SI- RPM	1420 00 l-it

#### 1692510\* AM. MUSCLE 8k RPM.. 1429.99 kit 1969 Custom ABS Panels without Gauges

These panels are available to install your choice of gauges. Two 4-5/8" holes for 5" Speedo and Tach, and four 2-1/16\* holes for auxiliary gauges. Note: Specify panel finish with the suffix: 1 for black, 2 for brushed aluminum, 4 for carbon fiber.

#### With Heater/AC/Vent Cutouts

Panel without Gauges two 4-5/8" and four 2/1/16" ... 339.99 ea 16929

Without Heater/AC/Vent Cutouts two 4-5 8" and four 2-1/16" 339 99 ea







#### 1970-78 6 Gauge Instrument Panels 🗥

These panels feature 3-3/8" speedometer and tachometer, and 2-1/16" oil pressure, water temperature, fuel level, and voltmeter gauges. See AutoMeter section for gauge details. Panels are also available without gauges to customize with the gauges of your choice

Important: Sending unit for electric speedometers must be purchased separately. SPORT-COMP gauge sets feature mechanical gauges (except Tach, Fuel and Volt) and do not

include a wire harness or LED indicators. Wire harness or LED indicators may be purchased separately. Notes County would finish with the suffer I for black 2 for

Part #	Gauge Style	RPM	Price
With 120.	MPH Speedomete	r	
1701004	SPORT-COMP	8k RPM	831.99
With 160.	MPH Speedomete	r	
1701002	Phantom	10k RPM	1075.991
1701000	ULTRA-LITE	10k RPM	1124.99
1701003	Carbon Fiber	10k RPM	1180.991
1701007	Phantom II	10k RPM	1231.991
1701005	SPORT-COMP II	10k RPM	1268.991
1701006	TILTD A LITTE II	10k RPM	1236 99 1

1701008 CORALT

1701011

1701010

AM. MUSCLE 8k RPM .. 1280.99 kit With 200 MPH Speedometer 1701012 FS 10k RPM 1189.99 kit

10k RPM 1213 99 kir

10k RPM 1194.99 kit

## 1970-78 ABS Panels without Gauges

These panels are available to install your choice of gauges. Configured with two 3-3/8" holes for Speedo and Tach and four 2-1/16" holes for auxiliary gauges. 170201 1970-78 black .. .. 219.99 ca 170202 1970-78 brushed aluminum 219.99 ea 170204 1970-78 carbon fiber 219 99 ca

two 3-3/8" with four 2-1/16" 169.99 ea CUSTOM GAUGE PANELS



o

### Resto-Mod Gauge Panels



























SPORT-COMP II

ULTRA-LITE II

CORALT













#### 1979-81 Six Gauge Instrument Panels 🗥

These panels feature 3-3/8" speedometer and tachometer, and 2-1/16" oil pressure, water temperature, fuel level, and voltmeter gauges. See AutoMeter section for gauge details. Panels are also available without gauges to customize with the gauges of your choice.

Important: Sending unit for electric speedometers must be purchased separately. SPORT-COMP gauge sets feature mechanical gauges (except Tach, Fuel and Volt) and do not include a wire harness or LED indicators. Wire harness or LED indicators may be purchased separately.

Note: Specify panel finish with the suffix: 1 for black, 2 for brushed aluminum, 4 for carbon fiber.

Part #	Gauge Style	RPM	Price
With 120 !	MPH Speedomete	r	
1791004	SPORT-COMP	8k RPM	840.99 kit
With 160	MPH Speedomete	r	
1791002	Phantom	10k RPM	1091.99 kit
1791000	ULTRA-LITE		1134.99 kit
1791003	Carbon Fiber	10k RPM	1156.99 kit
1791007	Phantom II	10k RPM	1286.99 kit
1791005	SPORT-COMP II	10k RPM	1324.99 kit
1791006	ULTRA-LITE II	10k RPM	1246.99 kit
1791008	COBALT	10k RPM	1146.99 kit
1791011	C2		1178.99 kit
1791010	AM. MUSCLE	8k RPM	1344.99 kit
With 200 !	MPH Speedomete	r	

1791012 ES 10k RPM 1177.99 kit

#### 1979-81 ABS Panels w/o Gauges

These panels are available to install your choice of gauges. Configured with two 3-3/8" holes for speedo and tach and four 2-1/16" holes for auxiliary gauges. 179201 1979-81 black ..... ..... 229.99 ea 179202 1979-81 brushed aluminum 229.99 ea 179204 1979-81 carbon fiber....... 229.99 ea



## 1982-89 Six Gauge Instrument Panels 🗘

These panels feature 3-3/8" speedometer and tachometer, and 2-1/16" oil pressure, water temperature, fuel level, and voltmeter gauges. See AutoMeter section for gauge details. Panels are also available without gauges to customize with the gauges of your choice.

Important: Sending unit for electric speedometers must be purchased separately. SPORT-COMP gauge sets feature mechanical gauges (except Tach, Fuel, and Volt) and do not include a wire harness or LED indicators. Wire harness or LED indicators may be purchased separately.

Note: Specify panel finish with the suffix: 1 for black, 2 for brushed aluminum, 4 for carbon fiber.

Part #	Gauge Style	RPM	Price
With 120	MPH Speedomete	r	
1821004	SPORT-COMP	8k RPM	794.99 ki
With 160	MPH Speedomete	r	
1821002	Phantom	10k RPM	1048.99 ki
1821000	ULTRA-LITE		1063.99 ki
1821003	Carbon Fiber	10k RPM	1087.99 ki
1821007	Phantom II	10k RPM	1201.99 ki
1821005	SPORT-COMP II		1061.99 ki
1821006	ULTRA-LITE II	10k RPM	1206.99 ki
1821008	COBALT	10k RPM	1077.99 ki
1821011	C2	10k RPM	1109.99 ki
1821010	AM. MUSCLE	8k RPM	1258.99 ki
With 200	MPH Speedomete	r	
1821012	ES		1108.99 ki

#### 1982-89 ABS Panels w/o Gauges These panels are available to install your choice of

gauges. Configured with two 3-3/8" holes for speedo and tach, and four 2-1/16" holes for auxiliary gauges. 182201 1982-89 black ..... ... 159.99 ea 182202 1982-89 brushed aluminum 159.99 ea 182204 1982-89 carbon fiber..... 159.99 ea





#### 1990-92 Six Gauge Instrument Panels

These panels feature 5" speedometer and tachometer, and 2-1/16" oil pressure, water temperature, fuel level and voltmeter gauges. See AutoMeter section for gauge details. Panels are also available without gauges to customize with the gauges of your choice.

Important: Sending unit for electric speedometers must be purchased separately. SPORT-COMP gauge sets feature gauge sets feature mechanical gauges (except Tach, Fuel and Volt) and do not include a wire harness or LED indicators. Note: Specify panel finish with the suffix: 1 for black, 2 for

Part #	Gauge Style	RPM	Price
With 120.	MPH Speedomete	r	
1902004	SPORT-COMP	8k RPM	976.99 ki
With 160.	MPH Speedomete	r	
1902002	Phantom		1181.99 ki
1902000	ULTRA-LITE	10k RPM	1192.99 k
1902003	Carbon Fiber	10k RPM	1287.99 ki
1902007	Phantom II	10k RPM	1272.99 k
1902005	SPORT-COMP II	10k RPM	1170.99 k
1902006	ULTRA-LITE II	10k RPM	1276.99 ki
1902008	COBALT	10k RPM	1212.99 k
1902011	C2	10k RPM	1219.99 k
1902010	AM. MUSCLE	8k RPM	1308.99 ki

#### 1990-92 ABS Paneis W/O Gauges 🔥

These panels are available to install your choice of gauges. Configured with two 5" holes for speedo and tach, and four 2-1/16" holes for auxiliary gauges. 182301 1990-92 black 209.99 ea 182302 1990-92 brushed aluminum 209.99 ea 182304 1990-92 carbon fiber..... 209.99 ca



#### Electric Speedometer Sending Unit 🔥

Speedometer sending unit for all AutoMeter electric speedometers. This unit is not included with the gauge packages and must be purchased separately. AM5291



# Universal Fuel Sending Unit

Universal 5 bolt fuel sending unit for use with AutoMeter universal fuel gauges. This universal type fuel sender is used with gauges that require 240Ω empty and 33Ω full and can be adjusted for tanks from 5" to 24" deep. Modification to fuel tank is required. AM3262



#### 1967-89 SPORT-COMP Dash Wire Harness

Dash wiring harness for SPORT-COMP gauges. Includes complete wiring for fuel, amp and tachometer, plus, panel illumination and LED lamps for turn signal, parking brake and high beam indicators.

1500836 1967-89 wiring harness..... 89 99 set 1967-89 LED indicator set 500626 19 99 set













## istrument Panels







#### 1967-92 Camaro VHX Instruments

Featuring fully lit needles, backlit faces and easy-to-read LCD message centers, the VHX series is loaded with features including micro-controlled precision stepper motors, solid state sensors for unparalleled accuracy and user customizable display feedback. Mounts directly to the stock dash housing for simple installation. Available in carbon fiber style, silver alloy face, or black alloy, with either blue, red, or white numeration and backlighting.

Note: Gauge panel/bezel not included. Please specify: 1 = blue, 2 = red, or 3 = when ordering. \*Carbon fiber style gauges are available with blue or

ı	red illumination.
	1007 CONTENT D. 1 C.

red illumination.				
1967-69 VHX	Dash Gauges			
DD67681*	1967-68	carbon fiber	802.99	set
DD67682	1967-68	silver alloy	802.99	set
DD67683	1967-68	black alloy	802.99	set
DD69001*	1969	carbon fiber	802.99	set
DD69002	1969	silver alloy	802.99	set
DD69003	1969	black alloy	802.99	set
1967-69 VHX	Dash and Con	sale Gauges		
DD67001*	1967	carbon fiber	897.99	set
DD67002	1967	silver alloy	897.99	set
DD67003	1967	black alloy	897.99	set
DD68001*	1968	carbon fiber	897.99	set
DD68002	1968	silver alloy	897.99	set
DD69551*	1969	carbon fiber	897.99	set
DD69552	1969	silver alloy	897.99	set
DD69553	1969	black alloy	897.99	set
1970-81 VHX	Dash Gauges			
DD70811*	1970-81	carbon fiber		
DD70812	1970-81	silver alloy	802.99	set
DD70813	1970-81	black alloy	802.99	set
1982-92 VHX	Dash Gauges			
DD82891*	1982-89	carbon fiber	802.99	set
DD82892	1982-89	silver alloy	802.99	set
DD82893	1982-89	black alloy	802.99	set
DD90921*	1990-92	carbon fiber	802.99	set
DD90922	1990-92	silver alloy		set
DD90923	1990-92	black alloy	802.99	set



#### 1967-89 Camaro Digital Instrument System

Dakota Digital Series III instrument systems offers a full 6 gauge instrument system with the latest technologies and features. Installs into a factory or reproduction instrument bezel for 1967-89 Camaro. High brightness vacuum fluorescent displays provide a lifetime of trouble-free use while offering increased accuracy and features! te: Please add "B" for blue illumination or "T" for teal illumination to the part number

when ordering.	*Gauge panel.	s not included except where indicated.		
DD1032*	1967-68		626.99	ea
DD1033	1969	gauge panel included	826.99	
DD1034*	1970-78		793.99	
DD1035*	1982-89		793.99	ca







1969 shown with "Wild Aqua" color theme

- · Over 30 independent RGB color options including 12 preset olor themes
- Wide angle color TFT LCD Message Center(s)

tick marks

- Independent day/night color selections Illuminated needles and LED backlighting for the numbers and
- · "Ghosted" indicators (Turn signals,
  - high beam, check engine, cruise control engaged, parking brake plus two that are user definable) appear only when lit.
  - Easy to use app allows for quick setup, modifications and sensor diagnosis

#### 1967-81 HDX-Series Gauge Sets

Fully customizable HDX series gauge sets rivals what's offered in today's modern vehicles allowing you to personalize your instrument panel to match nearly any vehicle theme. Each direct fit gauge package incorporates a speedometer, tachometer, fuel level, Volts, oil pressure and coolant temperature gauges, along with a digital message center. Matching console gauge packages are also available for 1967-69 models. Sets are integrated into your vehicle's systems using the supplied central control box. Bluetooth connection to tablet/smart phone. Includes necessary sensors. Offered in black or silver alloy and available with either standard (MPH and Fahrenheit) or metric (KM/H and Celsius) displays. Available for iPhone and Android systems. Important: Gauge bezels for the dash and console are not included. Please allow 3-5 week build time for Metric display gauge sets.

Note: Please specify option codes when ordering: 1 = standard (MPH and Fahrenheit); 2 = metric (KM/H and Celsius) and then either A = silver alloy gauge face, or B = black alloy gauge face

#### Example: DD16011A = 1967 with standard display and silver alloy gauge face.

1967-69 De	ash and Cor	rsole Gauge Sets	
DD1601	1967	specify options	1420.99 set
DD1602	1968	specify options	1420.99 set
DD1603	1969	specify options	1420.99 set
	ash Gauge !		
DD1587	1967-68	specify options	1325.99 set
DD1588	1969	specify options	1325.99 set
DD1589	1970-81	specify options	1325.99 set
and the last	-		



#### Universal Gear Indicator Sending Unit

This sending unit activates the transmission indicator display, a feature that all Dakota Digital instrument

systems are equipped with. Includes mounting hardware to fit Powerglide, TH350, TH400, 2004R, 700R4, 4L60, 4L60E, 4L80 and 4L80E. auto trans



#### Panel Light Dimmer

Enhance your digital dash panel with this rotary dimmer control. This aluminum knob allows you to adjust the brightness of your Dakota Digital instrument system during night time driving mode. Stock dimming switches will not work with Dakota Digital Instrument Systems.

31 99 ca

DD1000

DD1045

COMPONENTS

CONSOLE

ď

DABH

m

DASH & CONSOLE

COMPONENTS



## Gauges & Accessories



(instrument panel not included)









C95225 - shown installed ent panel not included)

#### 1967-69 Camaro Gauge Kits



These gauge kits are a tasteful upgrade over your stock gauges without adding the flashiness of most aftermarket instruments. The exclusive gauges feature glass faces, shock proof cases, precision movements, and integrated indicator lights. Gauges include an 8000 RPM tach, 140 MPH speedometer, oil pressure, coolant temperature, 0-90 Ohm fuel gauge and voltmeter. Kits include two vintage styled, 4-3/8" 3-in-1 gauges and an adapter set that allows installation into your existing gauge panel. Kits also include wiring instructions. Speedometer sender not included.

Back	Lit 3-in-1 Ga	auges
1967-68 M	odels	
C95221	69 Series	650.99 kit
1969 Mode	els	
C95225	69 Series	778.99 kit

Perime	ter Lit 3-in-1	Gauges
1967-68 M	lodels	
C95222	perf. black	622.99 k
C95223	perf. white	622.99 k
1969 Mode	els	
C95226	perf. black	
C95227	perf. white	750.99 k



avo

## 1970-78 Camaro Gauge Sets

Upgrade your dash with this Air Core Performance direct fit gauge set from New Opgrace your dash with this AIT offer Ferronhadre direct in gaage set from Yestinge USAI Replace the OE gauge carrier behind the original dash bezel for a factory installed look, no cutting or modifications required. This gauge set is a tasteful upgrade over your stock gauges without adding the flashiness of most aftermarket instruments. Made in USA.

#### Note: Instrument panel not included With 4-3/8" Perimeter Lit Gauges

C95242 C95243	1970-78 1970-78	Gen II black			
			_ 🕋 C9511	4	



Upgrade your New Vintage USA instrument system with these optional accessories Speedometer Sending Unit The GM style Hall-Effect speed sender features a 7/8"-18 threaded input, .104 x .104 drive tang, wire harness pigtail, and transmits 16 pulses per revolution.

Gauge Adapter Set for LS Motors This adapter set allows the use of standard 1/8"-27 NPT threaded senders in the metric LS sender ports. Includes: one metric 16 x 1-1/2 to 1/8\*-27 adapter, one metric 12 x 1 to 1/8"-27 adapter, brass o-ring seals and a prewired step-up resistor

for tachs that read a signal from the PCM. C95114 gauge adapter/step set





G/Stock series - black face





Velocity series - white face w/orange needles

#### 1967-68 Dash Gauge Assemblies

Classic Instruments lends its style and quality to the 1967-68 Camaro line. These are complete retrofit units that feature a beautiful OER® dash instrument carrier with a 5" diameter, 140 MPH speedometer and a 5" diameter gauge cluster that includes the temp gauge, fuel gauge. Volt gauge and oil pressure gauge. All gauges are electronic 12 Volt. The speedometer, temp and oil sending units are included. The fuel gauge will operate on a GM or reproduction, standard 0-90 Ohm fuel sending unit (not included). All gauges come pre-assembled in the housing with

14955	1967-68	Hot Rod series	1099.99 set
14956	1967-68	White Hot series	1099.99 set
14957	1967-68		1099.99 set
15505	1967-68	Velocity Series – black	
15504	1967-68	Velocity Series - white	1099.99 set



- Odometer, Tripmeter, 0-60 time 1/4 mile ET, & Top Speed Recall 9900 RPM Tachometer
- 7.0-25.5 Volt Voltmeter • 0-99% Fuel Gauge



## 1982-92 Digital Instruments

dash gives your Camaro the precision of digital readouts under the elegance of a smoked gauge lens. This direct fit digital instrument cluster works with your factory fuel, oil pressure, and cruise control sending units and includes a printed circuit board, smoked faceplate, temperature sending unit, a speedometer sender (for vehicles without electronic transmission), and instructions

Note: When ordering, please add the correct suffix: "B" for blue, "G" for green, "R" for red or "W" for white DP4003 1982-90 414.99 set Camaro... DP4005 414.99 set 1991-92

Camaro

C95113



speed sender.









59.99 ca

#### nstruments Performance



#### Universal Digital Gauge Sets

These Odyssey Series II and Odyssey Solarix digital gauges set give any plain dash an old school design with a modern digital display. These 6 piece sets include: speedometer, tachometer, oil pressure, water temperature, voltmeter, and fuel gauge. Includes: oil pressure, water temperature, and speed senders. Fuel gauge works with most OE style and aftermarket senders. Available with chrome or black bezels.

ay	Oayssey Serie
ls 726.99 set	DD10701
726.99 set	DD10702
	Solarix Series
ls 726.99 set	DD10703
726.99 set	DD10704
	DD10703



#### Chrome Cup Gauge Mount Pedestal 🔥

AutoMeter 2-5/8" chrome gauge mounting cups. For electric or mechanical gauges. Note: Will not work with Auto Gage

AM3201 electric gauge AM3203 mechanical gauge	49.99 ea
--	----------



#### 1967-68 Billet Gauge Adapter Sets 🔥

Add performance instrumentation and give your dash a stunning look with these custom billet gauge adapters. These billet aluminum gauge adapters allow you to install most high-performance aftermarket gauges into your stock instrument panel. Installation sets include: polished aluminum faceplates, aluminum backing plates hardware and ins

	Gauges and gauge panel not includ	led.	
C95101	1967-68	154.99	set
C95102			
C95103	1967-68	154.99	set



#### Gauge Mount Panel

Mount your aftermarket 2-1/16" and 2-5/8" gauges the old school way on these aluminum mounting plates. Manufactured in aluminum for strength, these gauge panels also give your interior a hard core, no-nonsense look. Gauge mount brackets sold separately. Gauge bracket sets include a set of brackets and hardware to

mount 3 ga	iges.	
For 2-1/16'	Gauges	
AM2236	1 hole panel	24.99 ca
AM2237	2 hole panel	24.99 ca
AM2238	3 hole panel	28.99 ca
For 2-5/8"		
AM3231	1 hole panel	25.99 ca
AM3232	2 hole panel	27.99 ea
AM3233	3 hole panel	28.99 ca
Gauge Mot	inting Brackets	
AM2230	2-1/16" gauge brackets (3)	15.99 set
AM3245	2-5/8" gauge brackets (3)	12.99 set



#### Internal Float Fuel Sending Unit

Get reliable fuel gauge readings with this internal float fuel sending unit. This advanced design provides accurate readings without fluctuations due to fuel slosh. Because this internal float design requires no float arm, it is far more resistant to corrosion, even with racing fuels. All sending units mount to the tank with the standard 5 bolt mounting flange and are available in sizes from 4" to 24".

tant: Sending unit should not touch bottom of tank When the fuel gauge reads empty, the area below the sending unit is reserve fuel.

24	and are so.	ld in 1" increments. Please add th nd of the part number, eg. 06 = 6",	e desire	
0-9	00 Ohm			
	1010	4-12" sending units	88.99	ca
AS	1011	13-24" sending units	98.99	ca
24	0-33 Ohm			
	1012	4-12* sending units		
A8	1013	13-24" sending units	98.99	ca

#### Sky Drive GPS Speedometer Sender

Drive your speedometer accurately CLASSIC

and reliably with the Sky Drive GPS Speedometer sender. This device quickly calibrates and accurately drives any electronic programmable speedometer. The Sky

280665



249 99 ca

Drive updates 10 times per second without any transmission signals, pulse generators or signal converters and features an omnidirectional antenna that can be mounted virtually anywhere and in any position. No more guessing or recalibrating due to tire or gear changes; this unit requires a one time setup and you're done.

A speed sensor is an electrical device that can sense the rotational speed of a shaft or member and transmit

MINLESS

Sneed Sensor

this information to another device, such as a readout. Both sensors are 7/8"-18 thread. 60117 late TPI & early LT1 - 4 pulse ... 159.99 ea



#### **Gauge Mount Angle Rings**

AutoMeter 2-1/16" and 2-5/8". These quality molded black composite rings angles AutoMeter 2-1/16\* and 2-5/8" gauges 15 degrees for easier viewing. Sold in package of three.

ote: Gauge brackets must be modified to fit. AM2234 2-1/16" ..... AM3244 2-5/8"





18.99 set

20.99 set

Suner Tach II

Bosch's Super Tac II features internal dial lighting, accurate air coil meters, 250 degree dial sweep, 8000 RPM limit and adjustable red line pointer. Works on 4, 6. or 8 cylinder engines. Functions with breaker point. electronic and most aftermarket ignition systems except magnetos. Includes mounting hardware. Available in

3-3/8" or 2-5/8" 3-3/8" Super Tach II ST7901 black dial, chrome bezel...... 47.99 ea ST7903 white dial, chrome bezel ..... 49.99 ea

2-5/8" Super Tach II 35 99 69 ST7904 white dial black bezel black dial, black bezel... 36.99 ea ST7906 ST7911 white dial, chrome bezel ..... 34,99 ea



#### Super Tach III

Solid metal casing with a striking reflective chrome finish. Features a blue shift light. Vibration proof air core meter construction. 0-10,000 RPM. Internal settings for 2, 4, 6, and 8 cylinder engines. Pointer return to zero feature. Adjustable swivel mounting foot for mounting at any angle. Modern DIS applications are covered by the 2 cylinder setting.

ST7905 black dial\_chrome bezel

CONSOLE

ď

DABH

m

#### Performance Instruments



#### **60's Muscle Gauges**

529 99 set

Marshall Instruments gauges feature high end stepper motor movement, 2 color (white and amber) through dial lighting and illuminated pointer. 2-1/16\* gauges feature SCX Pro technology with one touch peak recall and user programmable high and low warnings.

The fuel level gauge is programmable and works with 0-90, 240-33, 73-10, 20-150, and 0-30 Ohm sending units. Includes a one-year warranty. Advanced gauge features at an economy price.
5 Gauge Set
Note: Includes MG016921, MG016933, MG016934,

5 gauge set MG016944, MG016951 and MG016952.

MG016963

MG016964 6 gauge set... 500 00 cet Individual Gauges

Note: *3-3/8" di	ameter in-dash gauges.	
MG016921	Volts, 8-18 Volts	109.99 ea
MG016933	oil pressure, 0-100 psi	109.99 ca
MG016934	water temp, 100-260F	109.99 ea
MG016944	fuel level	109.99 ea
MG016951*	tach, 0-10,000 RPM	139.99 ea
MG016952*	programmable speedo	191.99 ea





#### Retro Tachometer

Legendary '60, '70's styling reproduced with modern electronics inside and Retro looks outside. Carefully reproduced to match original dimensions. 360 degree lighting avoids uneven spots for better night visibility. These tachometers will put the finishing touches on

your restoration project. Tachometer 3-3/8" Important: Tachometers operate on 1,2,4,6,8, or 10 cylinder engines with most factory or aftermarket ignition systems

8000 RPM Tachometers ST802 full sweep with adj. redline 143.99 ea



MG015044A

MG0130024



## Marshall

## SCX and SCX Series Gauges

SCX Pro gauges feature one touch peak recall and programmable high and low full dial warning. There is also an external alarm output (12V, 500mA) that can be used to activate an external warning light when an alarm condition exists. Superior amber and white through-the-dial lighting and illuminated pointer. All SCX and SCX Pro fuel senders work with 0-90, 240-33, 73-10, 20-150, and 0-30 Ohm senders. SCX Series 5\* tachometers feature a slimline case design (only 2" deep). te: \*Pedertal mount \*\*Pedertal mount with LED

, ,		
s	CX Pro Series Gauges	
MG016048	8-18 wideband A/F ratio	89.99 e
	SCY Sorios Gauges	

Note: Must specify dial color suffix SCX Series Gauges: A-black, B-white, C-silver.				
A-black, B-white	r, C-silver.			
MG015021	8-18 Volt	99.99 ea		
MG015031	vac/boost w/MAP sensor	149.99 ea		
MG015033	0-100 psi oil pressure	99.99 ca		
MG015034	100°-260° F water temp	109.99 ea		
MG015035	170°-300° F oil temp	99.99 ca		
MG015037	100°-260° F trans temp	99.99 ea		
MG015041	0-1600 psi nitrous	169.99 ea		
MG015043	0-100 psi fuel pressure	169.99 ea		
MG015044	programmable fuel level	109.99 ea		
MG015051	0-10,000 RPM 3 3/8"	124.99 ea		
MG015052	0-160 MPH 3 3/8" speedo	179.99 ea		
MG013092*	0-10,000 RPM 5" tach	129.99 ea		

MG015096\*\* 0-10.000 RPM 5" tach..... 138.99 ea



#### Tachometer

This new generation, slim design tachometer is 35% thinner, offering better clearance for dash and pillar mounted applications. For all 4, 6, and 8 cylinder engines. Modern touch pad controls. Includes mounting bracket. These tachs are available in three versions: memory recall of highest RPM, memory recall with adjustable external shift light, and memory recall with adjustable internal shift light. All tachs are 5" in diameter with an 11,000 RPM range. Shift lights operate independently from a tachometer and are adjustable

from 3000-1	2,000	RPM	ın 200	RPM	incre	ments.	
67005C	shift	light -	- black	case		42.99	ca
67005SC	shift	light -	- silver	case		51.99	ca

#### 1-1/2" Mini Triple Gauge Set

Give your ride that classic look with these mini gauge panels from Bosch. 1-1/2" dial gauges, mechanical oil/ water temperature gauge, voltmeter, mechanical oil pressure gauge. Includes: 72" capillary tubing with 5/8" NPT thread and 1/4", 3/8", and 1/2" adapters. Requires hook up wire for voltmeter. Includes 12 Volt internal lighting. Designed for 12 Volt negative ground systems. Available with black face gauges/black gauge bezels/black panel or white face gauges/chrome gauge bezels/chrome panel

ST8090	black face/black panel	36.99	se
ST8092	white face/chrome panel	37.99	se



#### Dixco Style Hood Tachometer

These Dixco style 8000 RPM tachometers were installed by builders for super car vehicles such as Yenko, Baldwin Motion, and Big Daddy Garlits. Fits all cars. This tachometer works with factory points and GM HEI distributors.

Note: Tachometer adapter required for aftermarket ignitions. A9100101 all.. 199.99 ca



#### Universal Tachometer Filter

Eliminate tach signal noise and surges caused by your ignition system with this compact and easy-to-install tachometer filter. This filter installs between the tachometer and the signal source and modifies the sharp up and down spikes into a semi-square wave signal for steady readings and faster response. This tachometer filter can be used as a direct replacement for 1975-89 GM vehicles. Measures: 2" x 3/4" x 1". Includes instructions

Important: Recommended for vehicles running an HEI ignition with a tachometer designed for point style igniti MG019219 36 99 ca











W

o

# & CONSOLE COMPONEY

e

α

#### Performance Gauges









## ULTRA-LITE ULTRA-LITE gauges feature aluminum

construction, greatly reducing weight while satin anodized bezels and dials with black numbering and increments. Perimeter incandescent white lighting and bright red fluorescent pointers make them easy-to-read.

Note: Most popular gauges are listed below. For items not listed visit us online.

3-3/8" Speedometers					
Electronic Programmable					
AM4487	120 MPH ULTRA-LITE				
AM4488					
AM4486	200 MPH ULTRA-LITE	304.99	ca		
Machanical					

| M4492 | 120 MPH ULTRA-LITE... 147.99 ea | M4493 | 160 MPH ULTRA-LITE... 149.99 ea | 5" Speedometers

Electronic Programmable AM4489 160 MPH ULTRA-LITE... 313.99 ca AM4490 200 MPH ULTRA-LITE... 324.99 ca

AM4490 200 MPH ULTRA-LITE... 324.99 ca Mechanical AM4495 160 MPH ULTRA-LITE... 224.99 ca AM4496 200 MPH ULTRA-LITE... 229.99 ca

AM4496 200 MPH ULTRA-LITE... 229.99 ca 3-3/8" In-Dash Tachometers 8,000 RPM – Electric

AM4497 ULTRA-LITE....... 182.99 ca 5" In-Dash Tachometers

AM4499 w/recall, dual range...... 399.99 e

Glock

Full Sweep Electrical

Quartz movement with second hand.

AM4385 2-1/16" ULTRA-LITE...... 106.99 ca
AM4485 2-5/8" ULTRA-LITE....................... 109.99 ca
Fuel Level - 0 Ω empty/30 Ω full

Short Sweep Electrical
AM4314 2-1/16" ULTRA-LITE..... 74.99 ca
Fuel Level – 240 Ω empty/33 Ω full

Use AM3262 sender.
AM4316 2-1/16" ULTRA-LITE..... 74.95

Oil Pressure
Full Sweep Mechanical 0-100 psi
Includes 10 nylon tubing, 1/8" and 1/4:

Includes 10' nylon tubing, 1/8" and 1/4:
NPT fittings. All oil pressure gauges
measure in psi.
AM4321 2-1/16" ULTRA-LITE..... 82-99 ea

Short Sweep Electrical 100°-250° Includes 1/8° NPT sender, 3/8° & 1/2° NPT fittings. AM4357 2-1/16' ULTRA-LITE...... 76.99 ca

#### Vacuum 30 in Hg

Full Sweep Mechanical Includes 10' nylon tubing and universal "T" fitting.

"T" fitting. AM4384 2-1/16" ULTRA-LITE..... 82-99 ea AM4484 2-5/8" ULTRA-LITE..... 92-99 ea

Voltmeter 8-18 Volts
Full Sweep Electrical
Note: \*With peak and warning.

AM4335 2-1/16 ULTRA-LITE... 12499 ca Full Sweep Mechanical 140°-280° Includes 6 capillary tubing and 1/20° NPT fitting. All Water Temp gauges measure in \*F.

AMJ988







# ULTRA-LITE

AM4013

ULTRA-LITE II gauges feature satin anodized Super Bezels and dials with black numbering and increments, white "through-the-dial" patented LED lighting technology and glowing red pointers for superior visibility. When illuminated, the gauges display in a reverse configuration (black dial with white numbers and amber accents). Nate: Most popular gauges are listed

Note: Most popular gauges are listed below. For items not listed visit us online

Fuel Level – 0 Ω empty/90 Ω full Short Sweep Electrical AM913 2:1/16' ULTRA-LITEIL... 89:99 ca AM7114 2-58' ULTRA-LITEIL... 96:99 ca Fuel Level – 240 Ω empty/33 Ω full

| Short Sweep Electrical | Use AM3262 sender. | AM4916 | 2-1/16" ULTRA-LITE | II. | 86.99 ea AM7716 | 2-5/8" ULTRA-LITE | II. | 104.99 ea AM4931 | 2-1/16" ULTRA-LITE | II. | 24.99 ea AM4931 | 2-1/16" ULTRA-LITE | II. | 24.99 ea AM4931 | 2-1/16" ULTRA-LITE | II. | 24.99 ea AM4931 | 2-1/16" ULTRA-LITE | II. | 24.99 ea AM4931 | 2-1/16" ULTRA-LITE | II. | 24.99 ea AM4931 | 2-1/16" ULTRA-LITE | II. | 24.99 ea AM4931 | 2-1/16" ULTRA-LITE | II. | 24.99 ea AM4931 | 2-1/16" ULTRA-LITE | II. | 24.99 ea AM4931 | 2-1/16" ULTRA-LITE | II. | 24.99 ea AM4931 | 2-1/16" ULTRA-LITE | II. | 24.99 ea AM4931 | 2-1/16" ULTRA-LITE | II. | 24.99 ea AM4931 | 2-1/16" ULTRA-LITE | II. | 24.99 ea AM4931 | 2-1/16" ULTRA-LITE | II. | 24.99 ea AM4931 | 2-1/16" ULTRA-LITE | II. | 24.99 ea AM4931 | 2-1/16" ULTRA-LITE | II. | 24.99 ea AM4931 | 2-1/16" ULTRA-LITE | II. | 24.99 ea AM4931 | 2-1/16" ULTRA-LITE | II. | 24.99 ea AM4931 | 2-1/16" ULTRA-LITE | II. | 24.99 ea AM4931 | 2-1/16" ULTRA-LITE | II. | 24.99 ea AM4931 | 2-1/16" ULTRA-LITE | II. | 24.99 ea AM4931 | 2-1/16" ULTRA-LITE | II. | 24.99 ea AM4931 | 2-1/16" ULTRA-LITE | II. | 24.99 ea AM4931 | 2-1/16" ULTRA-LITE | II. | 24.99 ea AM4931 | 2-1/16" ULTRA-LITE | II. | 24.99 ea AM4931 | 2-1/16" ULTRA-LITE | II. | 24.99 ea AM4931 | 2-1/16" ULTRA-LITE | II. | 24.99 ea AM4931 | 2-1/16" ULTRA-LITE | II. | 24.99 ea AM4931 | 2-1/16" ULTRA-LITE | II. | 24.99 ea AM4931 | 2-1/16" ULTRA-LITE | II. | 24.99 ea AM4931 | 2-1/16" ULTRA-LITE | 2-1/16

#### Full Sweep Mechanical 0-100 psi Includes IO rylon nabing, 18" & 1/4: NPT fatings. AM4921 2-1/16" ULTRA-LITE II... 95.9 ea AM7721 2-5/8" ULTRA-LITE II... 104.99 ea

Short Sweep Electrical 0-100 psi Includes 1/8" NPT sender & 1/4" NPT fitting. AM4927 2-1/16" ULTRA-LITE IL. 114:99 ca

AM4927 2-1/16" ULTRA-LITE II... 114.99 c
AM7727 2-58" ULTRA-LITE II... 117.99

Trans Temp 100°-2-50°

Short Sweep Electrical

Includes 1/8" NPT sender, 3/8", & 1/2" NPT fettings.

AM4949 2-1/16" ULTRA-LITE II... 89-99 ca

Vacuum 30 in Hg

Full Sweep Mechanical

Includes 10 nylon tubing and universal "T" fitting. AM7784 2.5/8" ULTRA-LITE II.... 104.99 ea

Voltmeter 8-18 Volts
Full Sweep Electrical
AM4991 2-1/16\* ULTRA-LITE IL. 141.99 ca

Full Sweep Mechanical 120°-240°
Includes Gogillary subing and 120° NPT
filting, All Water Temp gauges measure in Te
AM\$922 2.116 ULTRA-LITEL 11999 a
Full Sweep Mechanical 140°-280°
Includes Gegillary subing and 120° NPT
inling, All Water Temp gauges measure in Te
AM\$931 2.116 ULTRA-LITEL 1.1299 a
Full Sweep Electrical 100°-260°
AM\$953 2.516 ULTRA-LITEL 1.1299 a
AM\$953 2.516 ULTRA-LITEL 1.1299 a
AM\$953 2.516 ULTRA-LITEL 1.1299 a

AM7/55 2-58" ULIRA-LITE II..... 199.99 ca

Short Sweep Electrical 100°-250°

AM4937 2-1/16" ULTRA-LITE II... 93.99 ca

AM7737 2-5/8" ULTRA-LITE II... 106.99 ca







SPORT-COMP gauges feature the

trademarked competition appearance and rugged, reliable performance of a satin anodized Super Bezel with black dials with white numbers and increments, bright orange pointers and perimeter incandescent lighting that make this extensive high-performance line easy-to-read with a crisp, nononsense modern appearance.

Note: Most popular gauges are listed below. For items not listed visit us online Speedometers

AM3994 5' SPORT-COMP 236.99 ca
160 MPH Mechanical
AM3995 5' SPORT-COMP 236.99 ca







In-Dash Tachometers
8000 RPM Electric
AM3991 3-38" SPORT-COMP..... 172-99 ca

10,000 RPM, Electric
AM3990 5' SPORT-COMP........ 244.99

Ammeter 60-0-60

Short Sweep Electric Gauges

AM3586 2.58 SERVICTOMP 8299

AM3586 2-5/8" SPORT-COMP ..... 82.99 ca

Glock

Full Sweep Electrical

Quart; movement with second hand.

AM3585 2-58" SPORT-COMP..... 96.99 ea

Fuel Level – 0 Ω empty/30 Ω full

| Short Sweep Electrical | AM3317 | 2-1/16' SPORT-COMP.... | 72-99 ea AM3517 | 2-5.8" SPORT-COMP.... | 82-99 ea | Fuel Level = 0 | 0 | empty/90 | 0 | full |

Fuel Level = 0  $\Omega$  empty/90  $\Omega$  full Short Sweep Electrical AM3314 2-1/10' SPORT-COMP... 72-99 ca AM3514 2-58' SPORT-COMP... 82-99 ca Fuel Level = 240  $\Omega$  empty/33  $\Omega$  full

Oll Pressure
Full Sweep Mechanical 0-100 psi
Includes 10 rylon tubing, 18° and 14: NPT
fittings. All oil pressure gauges measure in psi.
AM3321 2-106 SPORT-COMP.... 8299 ca
AM3421 2-58° SPORT-COMP.... 8499 ca
Full Sweep Electrical 0-100 psi

Includes 118" NPT sender and 1/4" NPT fitting. AM3522 2-58" SPORT-COMP..... 102-99 ea

Trans Temp
Trans Temp gauges measure in °F.
Full Sweep Mechanical 140°-280°
Includes 8' capillary tubing & 1/2" NPT fitting.

Full Sweep Mechanical, 2-1/16" Includes 10' nylon tubing and universal "T" fitting. AM3384 2-1/16' SPORT-COMP.... 79.99 ca

AM339 2-1/16' SPORT-COMP.... 69.99 ca AM3592 2-5.8' SPORT-COMP.... 76.99 ca Water Temperature Full Sweep Mechanical 120'-240'

Full Sweep Mechanical 120°-240°
Includes 6' capillary tubing and 1/20' NPT
fitting. All Water Temp gauges measure in "F.
Note: \*Includes 12' of capillary tubing.
AM3332 2-116' SPORT-COMP..... 11299 oa
AM3333 2-116' SPORT-COMP.... 11299 oa
AM3333 2-56' SPORT-COMP.... 11699 oa

AMASS 2-SESSIFICOME 1859 at AMASS 2-SESSIFICOME 1859 at Full Sweep Mechanical 140°-280° Includes 6' capillary subing and 120° NPT fitting, All Water Temp gauges measure in F AMASS 2-SESSIFICOMP 11699 at AMASS 2-SESSIFICOMP 11699 at Full Sweep Electrical 60°-210° Includes 188° NPT sender; 38° and 12° NPT fittings and 8' writing harms 12°

CONSOLE

COMPONENTS

ш

#### **Performance Gauges**



AM3697















AM3691 AM3632 AM3657

SPORT-COMP" SPORT-COMP II gauges feature a satin

anodized Super Bezels and black dials with white numbering and increments, "through-the-dial" patented LED lighting technology and glowing red pointers for superior visibility. The light intensity can be controlled through an LED Lighting Dimmer (available separately) independent from your OE dash lighting.

Note: Most popular gauges are listed below. For items not listed visit us online.

Speedometers 160 MPH Electronic Programmable AM3688 3-3/8" SPORT-COMP II... 306.99 ea AM3689 5" SPORT-COMP II..... 329.99 ea In-Dash Tachometers

10 000 RPM Flectric 3-3/8" SPORT-COMP II... 244.99 ea 5" SPORT-COMP II ...... AM3698 286.99 m Fuel Level – 0  $\Omega$  empty/90  $\Omega$  full

Short Sweep Electrical AM3613 2-1/16' SPORT-COMP II 86.99 ca AM7614 2-5/8' SPORT-COMP II 99.99 ca Fuel Level – 240  $\Omega$  empty/33  $\Omega$  full

Short Sweep Electrical

Use AM3262 sender.

AM3616 2-1/16\* SPORT-COMP II 92.99 ea AM7616 2-5/8" SPORT-COMP II. 99.99 ea

Oil Pressure Full Sweep Mechanical 0-100 psi Includes 10 nylon tubing, 1/8" and NPT fittings. All oil pressure gauges sure in psi.

AM3621 2-1/16\* SPORT-COMP II 104.99 ca AM7621 2-5/8" SPORT-COMP II... 104.99 ea Full Sweep Electrical 0-100 psi Includes 1/8" NPT sender and 8

wiring harness. AM3653 2.1/16\* SDODT-COMP II 25/100 a AM7653 2.5/8" SPORT COMP II 261.00 as Short Sweep Electrical 0-100 psi NPT sender and 1/4

NPT fitting. AM7627 2-5/8" SPORT-COMP II... 117.99 ea Trans Temperature

Full Sweep Electrical 100°-260° Includes 1/8" NPT sender, 3/8", & 1/2 NPT sender, 3/8", & 1/2" NPT fittings

AM3657 2-1/16\* SPORT-COMP II 192.99 ea Short Sweep Electrical 100°-250° s 1/8" NPT sender, 3/8", & 1/2" NPT fittings.

AM3640 2-1/16\* SPORT-COMP II 96.99 ea AM7657 2.5/8" SPORT-COMP II 106 99 cm

Vacuum 30 in Hg Full Sweep Mechanical, 2-5/8

Includes 10' nylon tubing and universal "T" fitting. AM7684 SPORT-COMP II...

Voltmeter 8-18 Volts Full Sween Electrical \*With peak and warning. AM3691 2-1/16" SPORT-COMP II 133.99 ea

Short Sweep Electrical AM3692 2-1/16" SPORT-COMP II 84.99 ca AM7691 2-5/8" SPORT-COMP II... 88.99 ca Water Temperature

Full Sweep Mechanical 120°-240 Includes 6 capillary tubing & 1/20" NPT fitting. All Water Temp gauges measure in °F. AM3632 2-1/16" SPORT-COMP II 174 99 es AM7632 2-5/8" SPORT-COMP II... 133.99 ea Full Sweep Mechanical 140°-280° capillary tubing & 1/20" NPT fitting. All Water Temp gauges measure in °F. AM3631 2-1/16" SPORT-COMP II 122.99 ea AM7631 2.5/81 SDOPT\_COMP II 132.00 as Full Sweep Electrical 100°-260° AM3655 2-1/16" SPORT-COMP II 171.99 ea

AM7655 2-5/8" SPORT-COMP II .. 189.99 Short Sweep Electrical 100°-250° 2.1/16" SPORT-COMP II.... 102.99 ea 2.58" SPORT-COMP II.... 105.00 --AM3637 AM7637 2-5/8" SPORT-COMP II ..... 106.99 cz









Phantom gauges are race quality mechanisms featuring a subtle black bezel with stark white dials, bright orange pointers and perimeter incandescent lighting that make this extensive highperformance line easy to read with a crisp, no-nonsense modern appearance. Note: Most popular gauges are listed below. For items not listed visit us online

Speedometers

120 MP	H Electronic Progre	ımmal
AM5887	3-3/8" Phantom	275.99
160 MP	H Electronic Progre	ımmal
AM5888	3-3/8" Phantom	278.99
AM5889	5" Phantom	319.99
	H Mechanical	
AM5892	3-3/8" Phantom	. 156.99
	H Mechanical	
AM5893	3-3/8" Phantom	. 158.99
AM5895	5" Phantom	217.99
200 MP	H Mechanical	

5" Phantor 224 99 m In-Dash Tachometers 10.000 RPM, Electric 172.99 ca 5" Phantom AM5898 244 99 m Clock Full Sweep Electrical Quartz movement with second hand

2-1/16" Phantom..... 90.99 10 AMSSES 2-5/8" Phantom 121.99 as Fuel Level -  $0 \Omega$  empty/30  $\Omega$  full Short Sweep Electrical 68 99 m

Fuel Level – 0  $\Omega$  empty/90  $\Omega$  full Short Sweep Electrical

AM5714 2-1/16" Phantom. 2-5/8" Phantom... Fuel Level – 240  $\Omega$  empty/33  $\Omega$  full Short Sweep Electrical Use AM3262 sender.

AM5716 2-1/16" Phantom..... 66.99 ca AM5816 2-5/8" Phantom..... 79.99 cz Oil Pressure

Full Sweep Mechanical 0-100 psi Includes 10' nylon tubing, 1/8" & 1/4 NPT fittings. All oil pressure gauges measure in psi AM5721 2-1/16" Phantom...... 82.99 ea AM5821 2-5/8" Phantom..... Full Sweep Mechanical 0-150 psi nylon tubing, 1/8" & 1/4 NP fittings. All oil pressure gauges measure in psi. AM5723 2-1/16" Phantom...... 80.99 ea AM5823 2.5/8" Physitem 86.90 m

Full Sweep Mechanical 0-200 psi Includes 10 nylon tubing, 1/8" and 1/4 NPT fittings. AM5822 2-5/8" Phantom...... 92.99 ea Short Sweep Electrical 0-100 psi Includes 1/8" NPT sender and 1/4"

NPT fitting. AM5727 2-1/16\* Phantom...... 102.99 ea AM5827 2-5/8" Phantom....... 106.99 ea Trans Temperature Trans Temp gauges measure in °F

Full Sweep Mechanical 140°-280° apillary tubing & 1/2" NPT fitting. Short Sweep Electrical 100°-250° Includes 1/8" NPT sender, 3/8", & 1/2" NPT fittings AM5857 2-5/8" Phantom ....

Vacuum 30 in Hg Full Sweep Mechanical nylon tubing and universal T" fitting

AM5784 2-1/16" Phantom...... 82.99 ea 92.99 ca AM5884 2-5/8" Phant Voltmeter 8-18 Volts Short Sweep Electrical AM5791 2-1/16" Phantom... 2-5/8" Phantom.... -1/16" Phantom..... 62.99 m AM5891 76.00 as

Water Temperature Full Sweep Mechanical 120°-240 Includes 6' capillary tubing and 1/20" NPT fitting. All Water Temp gauges measure in F. AM5732 2-1/16\* Phantom...... 112.99 ea AM5832 2,5/8" Phantom 138.99 ca Full Sweep Mechanical 140°-280° Includes 6' capillary tubing and 1/20" NPT fitting. All Water Temp gauges measure in °F. AM5731 2-1/16" Phantom...... 111.99 ea AM5831 2-5/8" Phantom..... 131 99 69

Short Sweep Electrical 100°-250°

2-1/16" Phantom.....



AM5837



74.99 ca

89.99 ca

Phantom II gauges feature black Super

Bezels and white dials with black outlined, white numbering and black increments, "through-the-dial" patented LED lighting technology and glowing red pointers for superior visibility. When illuminated, the gauges display in a reverse configuration (black dial with white numbers and markings). Note: Most popular gauges are listed on right. For items not listed visit us online.





	Speedometers		
	H Electronic Progra		
AM7588	3-3/8" Phantom II	301.99	CI
AM7589	5" Phantom II	319.99	CI
In-	Dash Tachomet	ers	
10,000 H	RPM Electric		
	3-3/8" Phantom II		
AM7598	5" Phantom II	264.99	Ci
	Clock		

ll Sweep Electrical				
	2-1/16" Phantom II			
rol Loval - 0.0 ampty/90.0 full				

	2-1/10 PIREMORI II	
Fuel Le	evel – 0 Ω empty/9	0 Ω full
	veep Electrical	
	2-1/16" Phantom II	
M7814	2-5/8" Phantom II	96.99 ca
uel Le	vel - 240 Ω empty/3	33 Ω full
hort S	veep Electrical	
	262 sender.	
	2-1/16" Phantom II	
M7816	2-5/8" Phantom II	104.99 ca

	Oil Pressure	,
Includes .	eep Mechanical 0- 10' nylon tubing, 1/8" a Il oil pressure gauges n	nd 1/4: NPT
AM7521 AM7821	2-1/16" Phantom II 2-5/8" Phantom II	
Full Sw Includes wiring he	eep Electrical 0-10 1/8" NPT sender and umess.	9 <b>0 psi</b> 8
A347662	2 1/167 Phoneton II	25400

AM7853	2-5/8" Phantom II
Short Sy Includes 1	veep Electrical 0-100 psi /8" NPT sender & 1/4" NPT fitting.
AM7527 AM7827	
T	rans Temperature

Includes 1/	8" NPT sens	der, 3/8", &	1/2"	NPT fitti	ngs
Full Sw	eep Elec	trical 0°-	260	Po	
AM7557	2-1/16" Pf	hantom II		192.99	CI
Short S	veep Ele	ctrical 0	°-25	0°	
AM7549					
AM7857	2-5/8" Pho	antom II		106.99	CI
	Vacuur	n 30 in	T:	g	

	Vacuum 30 in Hg
Full Swe	eep Mechanical
Includes 10	I nylon tubing & universal "T" fitting.
	2-5/8" Phantom II 104.99 ea
Va	oltmeter 8-18 Volts
	eep Electrical
Note: Wit	h peak and warning.

	th peak and warning.	
AM7591	2-1/16" Phantom II	137.9
Short Sv	veep Electrical	
AM7592	2-1/16" Phantom II	80.9
AM7891	2-5/8" Phantom II	86.9

Includes 6	r <b>ep Mecnanicai 120</b> Capillary tubing & 1/20 Water Temp gauges mea:	" NPT	°F.
AM7532 AM7832	2-1/16" Phantom II		
Includes 6	ep Mechanical 140° capillary tubing & 1/20 Water Temp gauges mea:	" NPT	
AM7531 AM7831	2-1/16" Phantom II		
	ep Electrical 100°-2		
	2-1/16" Phantom II		
AM7855	2-5/8" Phantom II	19699	63

Short Sweep Electrical 100°-260°

AM7537 2-1/16" Phantom II........ AM7837 2-58" Phantom II















**Performance Gauges** 

4M1288









AMERICAN MUSCLE

AM1284

The AMERICAN MUSCLE Street Rod Series features advanced hybrid dial technology combining AutoMeter's signature white Hi-Def LED illumination and fluorescent red pointers for maximum readability. The light intensity can be controlled through the optional LED Lighting Dimmer independently of your OE dash lighting (available separately).

Note: Most popular gauges are listed below. For items not listed visit us online.

Speedometers 160 MPH Electronic Programmable AM1288 3-3/8" AMER MUSC ..... 319.99 ea AM1289 5" AMER MUSC. ... 325.99 ea 140MPHGPSElectronic Programmable

AM1281 5" AMER MUSC 565.99 m Speedometer/Tach Combo 120 MPH, Electronic, 8000 RPM Tach 5" AMED MUSC

In-Dash Tachometers 8000 RPM Electric AM1298 3-3/8" AMER MUSC..... 239.99 ea AM1299 5" AMER MUSC...... 269.99 ea 5" Quad Gauge

Includes fuel level, oil pressure temp, and voltmeter in a single 5" gauge. 0 Ohm - 90 Ohm Fuel Gauge AM1225 AMER MUSC 240 Ohm - 33 Ohm Fuel Gauge AM1212 AMER. MUSC

Clock Quartz movement with second hand Full Sweep Electrical AM1284 2.1/16" AMED MUSC 124.00 as

7

2

П

П

d

e

Fuel Level – 0  $\Omega$  empty/90  $\Omega$  full Short Sweep Electrical 2-1/16" AMER MUSC AM1214

Fuel Level – 240  $\Omega$  empty/33  $\Omega$  full Use AM3262 sender.

AM1217 2.1/16" AMED MUSC 102:00 as Oil Pressure Full Sweep Mechanical 0-100 psi Includes 1/8" and 1/4: NPT fittings. All oil

pressure gauges measure in psi. AM1219 2-1/16" AMER. MUSC... 107.99 ea Full Sweep Electrical 0-100 psi Includes 1/8" NPT sender and 8" wiring harness.

AM1253 2.1/16" AMED MUSC 274.00 as Short Sweep Electrical 0-100 psi Includes 1/8" NPT sender and 1/4" NPT fitting. AM1226 2-1/16" AMER MUSC 122 99 rs

#### Trans Temperature

Temp gauges r Includes 1/8" NPT sender 3/8" & 1/2" NPT fittings Full Sweep Electrical 100°-260° 2-1/16" AMER. MUSC ... 174.99 ea Short Sweep Electrical 100°-250°

AM1249 2-1/16" AMER MUSC Voltmeter 8-18 Volts ll Sweep Electrical

AM1282 2-1/16" AMER. MUSC ... 149.99 ea Short Sweep Electrical 2-1/16"AMER. MUSC.

Water Temperature Full Sweep Mechanical Includes 6' capillary tubing and 1/20" NPT fitting. All Water Temp gauges measure in °F. AM1232 2-1/16" AMER. MUSC ... 149.99 ea Short Sweep Electrical 100°-250° AM1236 2-1/16" AMER. MUSC ... 106.99 ea





AM2586

AM2585 AM2517

TRADITIONAL CHROME TRADITIONAL CHROME gauges feature the trademarked competition appearance and rugged, reliable performance of a chrome bezel with black dial, white numbers and increments, bright orange pointers and perimeter incandescent lighting that make this line easy-to-read with a crisp, no-nonsense nostalgic appearance.

Note: Most popular gauges are listed helow For items not listed visit us online

120 MPH Mechanical AM2492 3-3/8" TRADITIONAL ... 141.99 ea 140MPH GPS Electronic Programmable

3-3/8" TRADITIONAL ... 383.99 ea 160 MPH Mechanical AM2494 3-3/8" TRADITIONAL ... 144.99 ea 160 MPH Electronic Programmable

AM2489 3-3/8" TRADITIONAL ... 272.99 ea In-Dash Tachometers 8000 RPM Electric

3-3/8" TRADITIONAL ... 192.99 ea Ammeter 60-0-60 Short Sweep Electric Gauges

AM2586 2-1/16" TRADITIONAL... 64.99 ea Clock Quartz movement with second hand Full Sweep Electrical

2-1/16" TRADITIONAL 94.99 n Fuel Level – 0  $\Omega$  empty/30  $\Omega$  full Short Sweep Electrical

2.1/16" TRADITIONAL 60.00 cm Fuel Level - 0  $\Omega$  empty/90  $\Omega$  full

Short Sweep Electrica AM2514 2-1/16" TRADITIONAL... 69.99 ea Oil Pressure Full Sween Mechanical

Includes 10' nylon tubing, 1/8" and 1/4: NPT fittings. All oil pressure gauges measure in psi AM2421 0-100 TRADITIONAL.... 79.99 cz AM2422 0.200 TRADITIONAL 76.00 as Short Sweep Electrical 0-100 psi NPT sender & 1/4" NPT fitting. Includes 1/8 AM2522 0-100 TRADITIONAL 94.99 m

#### Oil Temperature Full Sweep Mechanical, 2-1/10 capillary tubing and 1/2" NPT fitting. All oil temp gauges measure in "I AM2441 140°-280° TRADITIONAL 104.99 ea

Short Sweep Electrical, 2-1/16" Includes 1/8" NPT sender, 3/8", & 1/2" NPT fitting: AM2542 100°-250° TRADITIONAL 76.99 ea

#### Trans Temperature Trans Temp gauges measure in

Includes 1/8" NPT sender 3/8" & 1/2" NPT fittings Full Sweep Mechanical, 2-1/16" AM2451 140°-280° TRADITIONAL 114.99 Short Sweep Electrical, 2-1/16" 9.250° TRADITIONAL

Vacuum 30 in Hg Full Sweep Mechanical Includes 10' nylon tubing and universal "T" fitting.

AM2484 2.1/16" TRADITIONAL 70.00 a Voltmeter 8-18 Volts Short Sweep Electrical 1/16" TRADITIONAL

Water Temperature Full Sweep Mechanical, 2-1/16' apillary tubing and 1/20" NPT fitting. All Water Temp gauges measure in F. Note: \*Includes 12' of capillary tubing.

AM2432 120°.240° TRADITIONAL 106.99 ea AM2433° 120°.240° TRADITIONAL 114.99 ea AM2431 140°-280° TRADITIONAL 112.99 ea Short Sweep Electrical, 2-1/16' 100°-250° TRADITIONAL 74.99 ca



AM4881 4M4880 4M4708



Corbon Flow

Carbon Fiber gauges give your interior the complete look of rapid acceleration even when the vehicle isn't moving. The clean, racy look of a crisp anodized aluminum bezel, an actual carbon fiber dial face, silver pointer and yellow accents with perimeter incandescent lighting give these gauges high visibility and style for any application.

Note: Most popular gauges are listed below. For items not listed visit us online Speedometers 140MPH GPS Electronic Programm AM4780 3-3/8" Carbon Fiber ...... 394 99 m 5" Carbon Fiber ... AM4881 403.99 m 160 MPH Electronic Programmable

AM4789 3-3/8" Carbon Fiber ....... 304.99 ea AM4889 5" Carbon Fiber 349.99 ea 160 MPH Mechanical In-Dash Tachometers

10,000 RPM Electric 3-3/8" Carbon Fiber....... 206.99 ea AM4/98 3-3/8" Carbon Fib AM4898 5" Carbon Fiber ... 274.99 # 10,000 RPM Electric with Recall 5" Carbon Fiber .....

Fuel Level - 0  $\Omega$  empty/90  $\Omega$  full 
 Short Sweep Electrical

 AM4714
 2-1/16" Carbon Fiber

 AM4814
 2-5/8" Carbon Fiber
 96.99 m



Hee AM3262





AM4721 Fuel Level – 240  $\Omega$  empty/33  $\Omega$  full Short Sweep Electrical sender.

AM4716 2-1/16" Carbon Fiber Oil Pressure Full Sweep Mechanical 0-100 psi Includes 10' nylon tubing, 1/8" and 1/4: NPT fittings. All oil pressure gauges measure in psi. AM4721 2-1/16" Carbon Fiber...... 86.99 ea 2-5/8" Carbon Fiber ....... 106.99 ea

Short Sweep Electrical 0-100 psi Includes 1/8" NPT sender & 1/4" NPT fitting. AM4727 2-1/16\* Carbon Fiber...... 106.99 ea 2-5/8" Carbon Fiber 124.99 ca Trans Temperature

Trans Temp gauges measure in \*F Full Sweep Mechanical, 2-5/8" Includes 8' capillary tubing & 1/2" NPT fitting. AM4851 140°-280° Carbon Fiber ... 156.99 ea

Short Sweep Electrical, 2-1/16" Includes 1/8" NPT sender, 3/8", & 1/2" NPT fittings AM4757 100°-250° Carbon Fiber ... 89.99 ea

Vacuum 30 in Ha Full Sweep Mechanical Includes 10' nylon tubing & universal "T" fitting.

AM4784 2-1/16" Carbon Fiber...... 89.99 ea AM4884 2-5/8" Carbon Fiber ....... 104.99 ea Full Sweep Electrical, 2-5/8" Includes MAP sensor, universal "T" fitting and 8' wiring harness.

AM4871 2-58° Carbon Fiber Voltmeter 8-18 Volts Short Sweep Electrical

AM4791 2-1/16" Carbon Fiber...... AM4891 2-58" Carbon Fiber 92.99 (3 Water Temperature

Full Sweep Mechanical 120°-240° Includes 6' capillary tubing and 1/20" NPT fitting. All Water Temp gauges measure in F. Note: Includes 12' of capillary tubing. AM4732 2-1/16" Carbon Fiber...... 139.99 ea 2-5/8" Carbon Fiber ........... 144.99 ea AM4832

Full Sweep Mechanical 140°-280° Includes 6' capillary tubing and 1/20" NPT fitting. All Water Temp gauges measure in °F. Note: Includes 12' of capillary tubing. 2-1/16" Carbon Fiber...... 132.99 ea AM4731 AM4831 2-5/8" Carbon Fiber ..... 140.99 (9

Short Sweep Electrical 100°-250° 89 99 73 2-1/16 Carbon Fiber ...... 2-5/8" Carbon Fiber ......

# In-Dash Speedos and Tachs

Our In-Dash Speedometers and Tachometers feature our famous high-performance movements and are designed with seamless dashboard mount in mind for the ultimate driver information center. Available in a variety of configurations and sizes. : Electric speedometers ope

on 500-200,000 pulse/mile sending units. Use existing sender if vehicle is originally equipped with an electric speedometer.

Use AM5291 to convert from mechanical drive to electric. Tachometers operate on 4, 6, or 8 cylinder engines with most factory or aftermarket ignitions. Some fuel auges use the vehicle's stock sending unit. Measure resistance using an ohmmeter with the sending unit float in the empty and full position to determine the correct

W



#### Performance Gauges



AM6289 illuminated AM6289









AM6113 AM6121 AM6132

#### COBALT

COBALT gauges feature bright anodized Super Bezels and black dials with blue accents, white numbering and increments, cobalt blue "through-thedial" patented LED lighting technology and glowing orange pointers for superior visibility. The light intensity can be controlled through an LED Lighting Dimmer (available separately) independent of your OE dash lighting. Note: Most popular gauges are listed below. For items not listed visit us online

	Speedometer	S	
160 MP	H, Electronic Prog	rammab	le
AM6288			
AM6289	5" COBALT	293.99 e	2
In-	Dash Tachome	eters	
	RPM, Electric		
AM6297	3-3/8" COBALT	226.99 e	2
AM6298	5" COBALT	246.99 c	a

Fuel Level - 0  $\Omega$  empty/90  $\Omega$  full Short Sween Electrical 84.99 ca AM7014 2.5/8" CORALT 91.00 # Fuel Level - 240 Ω empty/33 Ω full

Short Sweep Electrical, 2-1/16" Use AM3262 sender AM6116 2-1/16" COBALT...... 84.99 ea AM7016 2.5/8" COBALT 91 99 10 Oil Pressure 0-100 psi

Includes 1	eep Mechanical O' nylon tubing, 1/8" and . I oil pressure gauges mea:	l/4: NI aire in	T psi.
	2-1/16" COBALT	86.99	ca
	2-5/8" COBALT	99.99	ca
Full Sw. Includes 1/	e <b>ep Electrical</b> 8° NPT sender and 8' wirin	g hami	28.5.
	2-1/16" COBALT		
AM7953	2-5/8" COBALT	254.99	ca
Short Sy Includes I	<b>veep Electrical</b> /8° NPT sender and 1/4° N	PT fitt	ing.

AM6127 2-1/16" COBALT...... 111.99 ea 2.5/8" COBALT NPT fittings.

Full Sweep Electrical 100°-260° 2-1/16" COBALT...... 181.99 ea AM6157 Short Sweep Electrical 100°-250° AM6149 2-1/16" COBALT...... AM7957 2-5/8" COBALT..... 89 99 m 104.99 ca Vacuum 30 in Ha

Includes 10' nylon tubing and universal " fitting. Full Sweep Mechanical 95 99 19

#### Voltmeter 8-18 Volts Full Sweep Electrical

AM6191	2-1/16" COBALT	136.99	ce
Short Su	eep Electrical		
AM6192	2-1/16" COBALT	78.99	ca
AM7991	2-5/8" COBALT	86.99	CZ

	ater Temper			
Full Swe	ep Mechanical	120°	-240°	
Includes 6	capillary tubing as	nd 1/2	0" NP	T
fitting. All	Water Temp gauges	meas	ture in	F.
AM6132	2-1/16" COBALT		118.99	ca
AM7932	2-5/8" COBALT		126.99	ca
Full Swe	ep Mechanical	140°	-280°	
Include 6'	capillary tubing & I	/2" N	PT fitti	ng.
AM6131				
AM7931	2-5/8" COBALT		131.99	ca
Full Swe	ep Electrical 10	0°-2	60°	
AM6155	2-1/16" COBALT		181.99	ca
AM7955	2.5/8" CORALT		186 99	60

Short Sweep Electrical 100°-250° 1/16" COBALT...

2-5/8" COBALT.



AM7937



SS 00 a

95.99 ca







C2 gauges feature bright anodized Super Bezels and white dials with black numbering and increments, intense blue "full-dial" patented LED lighting technology and glowing orange pointers for superior visibility. The light intensity can be controlled through an LED Lighting Dimmer (available separately) independent of your OE dash lighting. Note: Most popular gauges are listed below. For items not listed visit us online

160 MD	Speedomete H Electronic Prop	
AM7288	3.3/8" C2	292.9
AM7289	5" C2	
In-	Dash Tachom	eters
10,000	RPM Electric	
AM7297	3-3/8" C2	
AM7298	5" C2	259.9
	Clock	
Quartz m	ovement with second I	and.
Full Sw	eep Electrical	
AM7185	2-1/16" C2	129.9
Fuel L	evel – 0 $\Omega$ empty	/90 Ω
	ween Electrical	
AM7113	2-1/16" C2	82.9
Fuel Le	vel - 240 Ω empt	y/33 Ω
	weep Electrical	
Short S		
Short St Use AM3	262 sender.	
Use AM3	262 sender. 21/16" C2	76.9
Use AM3	262 sender.	
Use AM3 AM7116	262 sender. 2-1/16" C2	9
Use AM3 AM7116 Full Sw	262 sender. 2-1/16" C2 Oil Pressure	-100 ps

Full Sweep Electrical 0-100 psi AM7153 2-1/16" C2 240.99 m Short Sweep Electrical 0-100 psi Includes 1/8" NPT sender & 1/4" NPT fitting 100 00 00

AM7127 2-1/16" C2..... Trans Temperature Trans Temp gauges measure in \*F. Includes 1/8" NPT sender, 3/8", & 1/2" NPT fittings Full Sweep Electrical 100°-260° 2-1/16" C2..... Short Sweep Electrical 100°-250° AM7149 2-1/16° C2....... 87.99 87 99 as Voltmeter 8-18 Volts Full Sweep Electrical 2-1/16" C2 Short Sweep Electrical 76.99 n

Water Temperature Full Sweep Mechanical 120°-240° Includes 6' capillary tubing and 1/20" NPT fitting. All Water Temp gauges measure in °F. AM7132 2-1/16" C2..... ... 119.99 ca Full Sweep Mechanical 140°-280° Includes 6' capillary tubing and 1/20" NPT fitting. All Water Temp gauges measure in "F. AM7131 2-1/16" C2...... 110 00 m Short Sweep Electrical 100°-250°

AM2698





Z-Series gauges feature race quality mechanisms, a black Super Bezel with black dial, white numbers and increments, bright orange pointers, and perimeter incandescent lighting that make this line easy-to-read. Note: Most popular gauges are listed below. For items not listed visit us online

Speedometers 80 MPH Mechanical AM2690 159 99 m 3.3/8" Z. Series 120 MPH Mechanical AM2692 3-3/8" Z-Series.... 154.00 as 160 MPH Mechanical AM2694 3-3/8" Z-Series... 139 99 70 160 MPH Electronic Programmable

	3-3/8" Z-Series		
AM2685	5" Z-Series	304.99	į
In-	Dash Tachomet	ers	
5000 RF	PM Electric		
AM2697	2-1/16" Z-Series	184.99	•
6000 RF	PM Electric		
AM2695	3-3/8" Z-Series	179.99	•
8000 RF	PM Electric		
AM2698	2-1/16" Z-Series	187.99	d
AM2699	3-3/8" Z-Series	182.99	d
AM2677	5" Z-Series	239.99	•
	Ammeter 60-0-6	0	
Short Sy	veep Electric Gauge		
AM2644	2-1/16" Z-Series	66.99	į
	Clock		

Full Sweep Electrical

Fuel Level - 0  $\Omega$  empty/30  $\Omega$  full Short Sweep Electrical 69.99 m AM2648 2-1/16" Z-Series

Fuel Level – 0  $\Omega$  empty/90  $\Omega$  full Short Sweep Electrical AM2641 2-1/16" Z-Series.... 72.00 m Fuel Level - 240 Ω empty/33 Ω full

Short Sweep Electrical

Use AM3262 sender AM2643 2-1/16" Z-S Oil Pressure Full Sweep Mechanical 0-100psi nylon tubing, 1/8" and 1/4 NPT fittings. All oil pressure gauges measure in psi. AM2604 2-1/16" Z-Series,...... Full Sweep Mechanical 0-200psi nylon tubing, 1/8" and 1/4 NPT fittings. All oil pressure gauges measure in psi. AM2605 2-1/16" Z-Series... 70.00 ... Short Sweep Electrical 0-100psi Includes 1/8" NPT sender & 1/4" NPT fitting AM2634 2-1/16" Z-Series..... 9999 69

Trans Temperature Includes 1/8" NPT sender, 3/8", & 1/2" NPT fittings. Full Sweep Mechanical, 2-1/16" AM2615 Z-Series, 140°-280°..... Short Sweep Electrical, 2-1/16" Z-Series, 100°-250° 76.00 -Vacuum 30 in Hg

Full Sweep Mechanical Includes 10 "T" fitting. s 10 nylon tubing and universal AM2610 2-1/16" Z-Series

Voltmeter 8-18 Volts Short Sweep Electrical Water Temperature Full Sweep Mechanical 120°-240 ry tubing and 1/20" NPT

fitting. All Water Temp gauges measure in °F. AM2607 2-1/16" Z-Series...... 112.99 ea Full Sweep Mechanical 140°-280° Includes 6' capillary tubing and 1/20" NPT fitting. All Water Temp gauges measure in "F. AM2606 2-1/16" Z-Series...... .... 116.99 са Short Sweep Electrical 100°-250° AM2635 2-1/16" Z-Series...... 79.99 ea

# N Auto Meter

#### Full Sween Electric Gauges

Powered by digital microprocessorcontrolled, rugged stepper motor drives and laboratory grade sending units, Full Sweep Electric Gauges combine extreme durability and readability of 270 degree sweep mechanical gauges with the easy installation and safe operation of short sweep electrics. Track tested and race proven, these units use precision senders to keep hazardous fluids out of the driver compartment and perform gauge calibration and sensor diagnostics at power up for extreme accuracy, every time. **Short Sweep Electric Gauges** 

## Advanced 90 degree air core movements

and three wire installation characterize these Short Sweep Electric Gauges. Electric sending units keep hazardous fluids in the engine compartment, sending collected data via an electrical signal to quick reacting, precise air core movements to give you all the information that you need.







116.99 ca



AM7121 2-1/16\* C2



AM2632 2-1/16" Z-Serie

90.99 19

96 99 10

O Auto

# CONSOLE COMPONENTS DASH &

#### Performance Gauges

















AM2088

## Prestige In-Dash Gauges

These gauges have the precision and reliability with brushed aluminum centers, fully lit vintage style needles, domed lenses, and polished chrome bezels. Antique Ivory gauges have black numerals and needles, and feature an LED fully lit gauge face when illuminated at night. The Prestige Black Diamond gauges have white numerals and needles and feature through-thedial LED lighting to illuminate the numbers, markers, and needles. Mechanical gauges include the necessary fittings and 6 feet of capillary tubing (unless otherwise specified). Electric gauges include the required sending units. 2-1/16" unless noted. Note: \$3,3/8"

	Antique Ivory	
Fuel AM2013 AM2017	0-90 Ohm 240-33 Ohm	94.99 ea 104.99 ea
Oil Press AM2021 AM2027	0-100 mechanical 0-100 electric	134.99 ea 119.99 ea
Water Temp AM2032 AM2037	120-240 mechanical 100-250 electric	139.99 ea 99.99 ea
Speedometer AM2087* AM2089*	- 0-120 MPH with LCD ODO with wheel ODO	
Voltmeter AM2092 Tachometer	8-18 electric	86.99 ea
AM2097*	0-8000	244.99 ea
	Black Diamond	
Fuel AM2014 AM2016	0-90 Ohm240-33 Ohm	94.99 ea 102.99 ea
Oil Press AM2022 AM2028	0-100 mechanical 0-100 electric	122.99 ea 122.99 ea
Water Temp AM2033 AM2038	120-240 mechanical 100-250 electric	142.99 ea 102.99 ea
Speedometer	- 0-120 MPH	
AM2086* AM2088* Voltmeter	with LCD ODO with wheel ODO	

8-18 electric .....

0-8000













AM8140

#### Chrono Series In-Dash Gauges

AutoMeter Chrono Series electric gauges with race proven digital stepper motor movement for unmatched accuracy. Electronic senders can be used for a variety of applications and keep unwanted fluids out of the driver compartment. The Chrono Series features a three dimensional concave dial design, "through-thedial" LED lighting, and over 320 degrees of pointer movement. All gauges have both metric and imperial scalings and are 12 and 16 Volt compatible. 2-1/16" In-Dash Gauges

boost/vacuum - 30 psi	256.99	ca
fuel level - 0-280 Ohm	159.99	ea
pressure - 0-15 psi		
pressure – 0-30 psi	264.99	ea
pressure - 0-100 psi	264.99	ca
voltmeter - 8-18V	154.99	ca
ash Gauges		
speedometer - 180 MPH	329.99	ea
tachometer - 10k RPM	249.99	ca
	fuel level – 0-280 Ohm pressure – 0-15 psi pressure – 0-30 psi pressure – 0-100 psi temperature – 140-380 temperature – 120-280 voltmeter – 8-18 V obsh Gauges speedometer – 180 MPH	pressure – 0-15 psi 251,99 pressure – 0-30 psi 264,99 pressure – 0-100 psi 264,99 temperature – 140-380 202,99 temperature – 120-280 202,99 voltmeter – 8-18V 154,99





	lows the use of a Classic In	
temperature g	auges in vehicles equipped v	vith an LS
series engine.		
SN12MM	LSX	27.99 ca



#### Odyssey Digital Clock/Temp/Compass

Odyssey digital clock incorporates a 12 hour AM/PM format, ambient temperature display, and either an 8 point compass or a day/date display. Features night dimming and label illumination behind a non-glare, high contrast lens. Measures: 2-1/16\* diameter x 1-1/2" housing x 2-3/8" deep (including mounting studs). Sensors included. 24-month limited warranty. Note: Special order. Must be prepaid, non-returnable

Odvssev Series II with Teal Illumination DD1041K black bezel...... 175.99 ea DD1041C chrome bezel..... Odyssey Solarix with Blue Illumination DD1042K black bezel..... 175.99 ea DD1042C chrome bezel.... 175.99 ea



#### Ouick-Lite Shift-Lite

Ultra-Fast response, vibration resistant amber LED light. Compatible with all external shift light tachometers and DPSS controllers sold separately. AM5330 black AM5331 silver..... 75.99 ea AM5329 92.99 ea





#### Super-Lite 12 LED Shift-Lite A brighter LED illuminated version of the Shift-Lite.

This light uses 12 bright amber LEDs and features a three position brightness switch. Available in black or silver. Use with external, non-LED based, shift light tachometers or DPSS controller sold separately. AM5332 black ...... 102.99 ea AM5333 silver 116 99 ca

86 99 ca

254 99 ca



#### **Pedestal Tachometers**

#### ULTRA-LITE



AM3781













		<b>-</b>
	AM7390 AM	7590
3-	3/4" Pedestal Tachon	neters
8000 RPA	1	
AM5780	Phantom	
AM3780	SPORT-COMP	
AM2895	TRADITIONAL	190.99 ca
AM3781		
AM2894	Z-Series	192.99 ca
8000 RPA	1 Short Sweep	
AM2897	TRADITIONAL	202.99 ea
10,000 RF	PM	
Note: *With	remote mount switch.	
AM3700		201.99 ca
AM6604*	ULTRA-LITE with recal	1 389.99 ea

	1 Mini Monster	
	C2	
AM6290	COBALT	
AM5990	ES	
AM7390	NV	289.99 ca
AM7590	Phantom II	261.99 ca
AM3690	SPORT-COMP II	268.99 ca
AM4990	ULTRA-LITE II	276.99 ea

# APOUT-COMP. AM3905 Contract Alban









		_	AM3903
	" Pedestal Tach	ometers	;
8000 RPM AM3980	SPORT-COMP		224.99 ca
8000 RPM AM3905	- External Shift Lig SPORT-COMP		334.99 ea
9000 RPM- AM6854	-Memory, 2 Stage, Sh ULTRA-LITE		
9000 RPM - AM6856	- Memory, 2 Stage, Shij ULTRA-LITE	ft Light, Si	ngle Range 417.99 ca
9000 RPM AM6835 AM6832	with 4 Stage Light Carbon Fiber ULTRA-LITE		616.99 ea

AM6856	ULTRA-LITE	417.99 ca
	- with 4 Stage Light and Rec	
AM6835	Carbon Fiber	616.99 ea
AM6832	ULTRA-LITE	580.99 ea
	M – Memory & 2 Stage Externa	l Shiftlight
AM3906	SPORT-COMP	366.99 ea
10,000 RP	M – Memory	
AM5795	Phantom	349.99 ea
10,000 RP		
AM3900	SPORT-COMP	226.99 ea
AM3910	ULTRA-LITE	249.99 ca
10,000 RP	M – Dial Shiftlight	
AM3903	SPORT-COMP	349.99 ea







ON	AM7499 -

5" Pedestal Tachometers			
10,000 RP	M – External Shiftlight		
AM7299	C2	. 306.99	ea
AM4899	Carbon Fiber	. 363.99	ea
AM6299	COBALT		
AM5999	ES	. 314.99	ea
AM7499	NV	. 306.99	ea
AM5899	Phantom	. 337.99	
AM7599	Phantom II		
AM3904	SPORT-COMP		
AM3699	SPORT-COMP II		
AM3911	ULTRA-LITE		
AM4999	ULTRA-LITE II	. 311.99	ea
11,000 RP	M - with 4 Stage Light and I	Recall	
AM6836	Carbon Fiber		
AM6834	ULTRA-LITE	. 580.99	ea
11 000 PD	M. Mamory 2 Stage Shifti	alst	

Single Range AM6858 ULTRA-LITE..... ... 444.99 ca 













#### Gauge Accessories



## I FD Gauge Bulhs

Upgrade your standard instrument lighting with intense LEDs. For all AutoMeter gauges (except clocks, A/F ratio, and Auto Gage), speedometers ratio, and Auto Gagej, specialized and tachometers. Does not work with Digital and LED lit gauges (i.e. COBALT, C2, NV, Phantom II, SPORT-COMP II, ULTRA-LITE II). Sold individually.

#### 1046 : D II

LE194R LE194G LE194B LE194A	red green blue amber	9.99 pr 9.99 pr
LE194W	white	9.99 pr
4	A A	



#### I FD Tachometer Bulhs 🔥

For all AutoMeter pedestal tachometers and some in-dash tachometers. Does not work with Digital and LED Lit gauges (i.e. Cobalt, C2, ES, GS, Elite, Factory Match, NV, Phantom II, Sport-Comp II, Ultra-Lite II). Replacement LED bulbs for tachometers using the small twist-in light on the front control panel or "shield". Sold individually.

AM3294	red	12.99	
AM3295 AM3296	blue	16.99 16.99	
AM3297	amber	13.99	ca



#### T1-3/4 Wedge Bulb

Incandescent replacement bulb T1-3/4 Wedge, 1.3W, for 5" Monster Tach. ... 7.59 ca AM3218 bulb AM3219 bulb and socket... 7.99 ea



#### Liaht Rulh Covers For optional lighting color on most gauges. Does not work with Digital and LED Lit gauges (i.e., COBALT, C2. NV. Phantom II, SPORT-COMP

	LITE II). Set of	
AM3215	green	9.99 s
AM3214	red	9.99 s
AM3207		11.99 s
AM3208	vellow	11 99 s



#### Universal Indicator Lights

Universal indicator lights in various colors and sizes.

	ator Lamps	
	amber	
80201	red	6.99 ea
80202	green	6.99 ea
	ator Lamps	
LD3601	amber	5.99 ea
LD3602	blue	5.99 ea
LD3603	green	5.99 ca
LD3604	red	5.99 ea
LD3605	white	5.99 ea
5/16" Ind	icator Lamps	
80203	amber	6.99 ea
80204	red	6.99 ea

80203		
80204		
80205	green	6.99 ea
80206	5 blue	6.99 ea
1/2"	Indicator Lamps	
80208	3 amber	7.99 ea
80209		
80210		7.99 ea
80211	blue	7.99 ea





#### Universal Gauge Harness 🔥

If you want to keep your under dash area organized or you think that you need to remove gauges from time to time then you need to install our universal gauge harness. It will connect all major brand gauges including AutoMeter and VDO and works with most dash layouts and sizes

Universal Gauge Harness 30301 for cable speedo.... 88.99 ea 30302 for electric speedo 88.99 ea



#### 1982-02 Gauge Pods

Full pillar pods are available in triple or dual 2-1/16" gauge configurations. The standard pods are available in dual 2-1/16", single 2-1/16", or single 2-5/8".

Full Pillar P	od	
Dual 2-1/16" Gauge Ho.		
AM12200 1982-92 bdts	on 97 99 ea	00

AM12202 1982-92 T-top 92.99 ea AM12212 1997-02 T-top 92.99 ea Triple 2-1/16" Gauge Holes hdtop 96.99 ea AM12201 1982-92

AM12201 1992-92 Indop 96.99 ea AM12203 1982-92 T-top 89.99 ea AM12213 1997-02 T-top 96.99 ea Standard Pod

Single 2-1/16" Gauge	
AM10201 1982-92	
AM10211 1993-98	38.99 ca
Single 2-5/8" Gauge H	lole
AM10212 1993-98	46.99 ea
Dual 2-1/16" Gauge H	loles
AM10200 1982-92	47 99 ca



#### Under Dash Gauge Panel 🔔

Retro style deep finned gauge panels. beautifully cast in quality aluminum for 2-1/16" and 2-1/8" gauges. The deep fins reflect the famous head designs of the hot rod era. Mounting flange is undrilled for custom configurations.

5700250	1 hole panel 48.99 ea	
5700251	2 hole panel 54.99 ea	
5700252	3 hole panel 64.99 ea	
5700253	4 hole panel 78.99 ea	



#### Conner Tuhina Set

For mechanical pressure gauges (except fuel, nitrous, or brake pressure gauges).
Includes: 6 feet of 1/8" copper line, 1/8" NPT male to 1/8" compression fitting. 1/8" NPT female to 1/8" compression fitting, grommet, and 1/8" NPT to 1/4" NPT bushing.

AM3224 copper tubing.. 18.99 set



#### Tachometer Signal Filter 🔥

AutoMetertachometer signal filter. These filters are designed to correct erratic tach function by filtering out the interference or spiky pulse signals often caused by points or noisy ignition systems. AM9116 27.99 ca



#### Distributorless Tach Adapter

This tach adapter is designed to adapt a standard ignition tachometer, Pro Shift light, or RPM activated module to be used with distributorless ignition systems. AM9117 tach adapter .. 119.99 ea



#### Sneedometer Sending Unit Speedometer sending unit for use with all AutoMeter electric

speedometers This unit is not included with the gauge packages and must be purchased separately. AM5291 sending unit .... 69.99 ea



## Fuel Tank Sender

This universal type fuel sender is used with gauges that require  $240\Omega$  empty and  $33\Omega$  full and can be adjusted for tanks from 5" to 24" deep. Modification to fuel tank required. AM3262 fuel sender 52.99 ca

Δ

COMPONENTS

ď

#### **Antenna Components**

#### 1967-81 Front and Rear Antenna Assembly Sets

Reproduction front and rear mount antennas for 1967 81 Camaro models Assembly and sets include mounting hardware necessary to install a complete antenna assembly Choose from front or rear antenna assemblies



C93232	1970-81	HOIR	79.99 Set			
Telescopic Assembly						
E209	1967-68	front	189.99 set			
E211	1967-68	rear	189.99 set			
E210	1969	front	189.99 set			
E212	1969	rear	189.99 set			



## Universal Power Antennas

Universal fit, service replacement antennas for classic or late model vehicles with power antenna option. Each motor is mounted directly to the mast assembly and is designed to mount with the universal fit bracket and cable that is included. Compact design is ideal for installations where space is limited. Operation is fully automatic. mast extends when radio is turned on and retracts when radio is switched off. Note: \*Features GM bulkhead connector. Standard Size Power Antenna

88891017\* chrome...... 69.99 ea Remote Mount Power Antenna PA02 chrome...... 144.99 ea Mini Power Antennas

PA03C	chrome	99.99	ea
-	AUT)	HORIZ	ED

#### The Smart/Hidden Antenna

The product is totally self-contained using printed circuit technology and miniaturized components, coupled with high-quality manufacturing methods. You don't need an external rod, no drilling to install, no removal prior to car wash, concealed mounting prevents theft and also includes a lifetime warranty! Fits all years!

SA20 OER® Authorized 19.99 ea RA010 RetroSound 29 99 ca



Know the exact and correct placement of the antenna before you drill holes in your new sheet metal with this full

KW728	1967-68	8.99 ea
KW729	1969	8.99 ea



Allows you to remove or install your antenna without damaging the nut on your Camaro. Note: \*For first generation Camaro models

with a smooth antenna nut and 2 notches on the bottom. BS264\* antenna nut tool 11.99 ea S21600 antenna wrench 22.99 ea





3807333

#### 1967-75 Antenna Hardware Chrome bezels, nuts, and ground strap

for front fender mounted antennas. Antenna Bezel Nut 3863499 1967-68 ...... 11.99 ea

3943656	1969	9.99 0
	ezel – Upper	
3897333	1967-68	9.99 c
3937665	1969	14.99 c
3937665	1973-75	14.99 c
Gasket		
3820672	1967-75	1.99 c
Ground Be	zel	
3863239	1967-75	5.99 c



#### 1982-92 Antenna Rezel 🔥 Reproduction of antenna bezel designed

for 1982-92 Camaro models. Features correct configuration allowing the antenna to install properly. FC300 1982-92 ..



#### 1970-78 Antenna Ground Stran Cowl to hood antenna ground strap. This

strap grounds the windshield mounted antenna to the hood. 1253526 1970-78



cable connector.

#### 1967-68 Antenna Rody

Correct reproduction of the original antenna body for 1967-68 Camaro models. For use with AM, or AM/ FM antennas. Includes the complete body assembly as shown. Features the non-threaded end for the push-on style

Important: For use with 3863499 antenna bezel nut and 3897333 bezel only. 3880695 1967-68...... 26.99 ca





# 1969 Antenna Body & Cable

Antenna body and cable for various 1969 Camaro models. For use with AM or AM/FM antennas with a plug-in/ nut retained style mast. Features the complete body assembly, cable, and body grommet as shown. Can also serve as a service replacement for 1967-68 push-on style body and cable. 49-1/2" 24.99 ca 469304 front

PR 2138 rear 177" .... 49.99 ca



#### 1967-69 Ball-Tin Masts 🔥 High-quality reproduction antenna

mast for various 1967 and 1969 Camaro models. 1967 telescopic mast is stainless steel screw-in style mast that features a round body and tip. 1969 fixed mast is stainless steel and is retained with an external nut, sold separately. Features correct thin style round mast with ball tip.

Telescopic	Telescopic Mast - 17-1/2"		
986819	1967	32.99 e	
Fixed Ma.	st - 30"		
PR1073	1967-68	29.99 c	
3943654	1969	24.99 c	



#### 1967-69 Oval-Tip Masts 🔥

Reproduction front and rear mount oval tip telescopic antenna masts for 1967-69 Camaro models, Choose from chrome or stainless steel 1967-68 masts threadon 1969 are retained with an external nut sold separately. Chrome 1067 69 109,99 ca

1982-02 Antenna Masts			
	teel 1967-68 1969		
F111	1969	109.99	ca

#### Reproduction antenna masts

for 1982-02 Camaro models. Choose fixed mast or power antenna masts with cable. Fixed mast for 1999-02 models comes in black. 1982-88 power antenna mast includes the rubber grommet and felt seal. 1993-02 power antenna GN110186 1993-02 power amenia mast includes mast and cable only. Fixed Mast - Black G6119 1999-02 19.99 ca

Power Antenna Mast and Cable GN110186 1982-88 62.99 ca G6123 1993-02 59 99 ca



#### 1967-81 Antenna Cahles 🔥 Reproduction antenna cables for 1967-69 AM or 1967-81 AM/FM antennas.

Rear Antenna Cable 160" PR 1072 1967-68 64 99 ca Windshield Antenna Cable 29.99 ea 1970-81 ....

#### 1982-92 Power Antenna Relay Mounted on the base

of the power antenna motor, this relay may become inoperative due to excessive heat and electrical loads leaving your vehicle without the use of the power antenna. WE20118 1982-92 24 99 ca















DASH

#### n-Dash Audio



#### Includes Authentic Retro Style Metal Knobs!

 Rear Auxiliary Input Authentic Push Button Styling

Viewing Angle

- 18W x 4 RMS Power Amplifier/
- 40W x 4 Peak Power Output AM/FM Tuner with 30 Presets · LCD Display with Enhanced









#### RG70810 1967-81 Laguna AM/FM Radios

The Laguna AM/FM radio couples a classic retro appearance with modern electronics and advanced technology. Features 30 station presets, rear auxiliary input and the exclusive "Infinimount" shaft bracket system which allows you to adjust the radio shafts to fit virtually any OE radio opening. Includes authentic retro style metal knobs for a factory original appearance.

Includes: Chrome Radio, Buttons, and Knobs						
RG6768CB	1967-68	with black and chrome faceplate	209.99	kit		
RG6768CW	1967-68	with walnut faceplate	209.99	kit		
RG1969C	1969	w/chrome radio bezel & chrome knobs w/blk dot	209.99	kit		
Includes: Chrome Radio, Buttons, and Bezel						
RG7081B	1970-81	with black knobs	209.99	kit		
RG7081C	1970-81	with chrome knobs	209.99	kit		



- · Built-in Bluetooth® Technology for Handsfree Phone Operation
- Wireless Streaming from iPhone®/Android®-Based Phones
- LCD Display with Selectable
  - White or Green Illumination
- AM/FM Tuner with 30 Presets & RDS
- Two Sets of RCA Low Level Outputs 25 Watt x 4 Channel RMS Amplifier
- Plays MP3/WMA Files Via USB Input

#### 1967-81 Hermosa Radios

The RetroSound Hermosa series radio offers modern technology combined with a classic look, down to authentic push button styling and metal knobs. Now includes Built-in Bluetooth® wireless technology for handsfree phone operation and wireless audio streaming from iPhone® or Android®-based phones. The Hermosa plays your digital WMA or MP3 music files through its rear USB input, or you can plug in your iPod® or portable MP3 player through the rear auxiliary inputs. It also features a new dual color (green or white) display, front and rear RCA pre-outs and a built-in 25 watts x 4 channel RMS amplifier.

1967-68 - Includes: Chrome Radio, Buttons, and Knobs RH6701B 1967-68 with black and chrome faceplate ..... 352.99 kit 1967-68 PH6701W with walnut faceplate 352.99 kit 1967-68 - Includes: Black Radio and Buttons with Chrome Knobs 1967-68 with black and chrome facenlate

RH6702W	1967-68	with walnut faceplate		
		dio Bezel and Chrome Knobs with Black		
RH6901C	1969	with chrome radio and buttons		
RH6902C	1969	with black radio and buttons	352.99	kit
		Radio and Buttons with Black Knobs		
RH7001B	1970-81	with black radio bezel		
RH7001C	1970-81	with chrome radio bezel	352.99	kit
		idio, Buttons, and Knobs		
RH7002B	1970-81	with black radio bezel		
RH7002C	1970-81	with chrome radio bezel	352.99	kit
1970-81 - Incli	des: Chrome	Radio, Buttons, and Knobs		
RH7801B	1970-81	with black radio bezel		
RH7801C	1970-81	with chrome radio bezel	352.99	kit

with black radio bezel

with chrome radio bezel

1970-81 - Includes: Black Radio and Buttons with Chrome Knobs

1970-81

1970-81

IN-DASH AUDIO





- AM/FM RDS Tunner With 30 Presets Dual RCA Pre-outs plus 32,000 Color LCD Illumination Subwoofer Output
- Rear Mounted USB Ports & Two 25 Watts x 4 RMS/45 Watts x 4 Peak Power Output Auxiliary Inputs for Apple or Other Mobile Devices

#### 1967-81 Long Beach Radios

The new Long Beach radio is SiriusXM-Ready® and the only Apple®-licensed Made-For-iPod® radio for your classic car! Play and charge your iPod®, iTouch® or liPhone® through your audio system. The Long Beach also has built-in Bluetooth® for handsfree calling as well as wireless audio streaming from any Android®-based phone or iPhone®. Featuring push button styling and a new 32,000 color display, the Long Beach looks like the original radio but offers the most modern technology available for your classic ride. Important: SiriusXM satellite radio reau ires monthly subscription and radio tuner (sola

separately.) For radio tuner see part #XM300.

RL7802C	1970-81	with chrome radio bezel	402.99	kit
RL7802B	1970-81	with black radio bezel		
1970-81 - In	ncludes: Bla	ack Radio and Buttons with Chrome Knobs		
RL7801C	1970-81	with chrome radio bezel	402.99	kit
RL7801B	1970-81	with black radio bezel		
		rome Radio, Buttons, and Knobs		
RL7002C	1970-81	with chrome radio bezel	402.99	kit
RL7002B	1970-81	with black radio bezel	402.99	kit
		ack Radio, Buttons, and Knobs		
RL7001C	1970-81	with chrome radio bezel	402.99	kit
RL7001B	1970-81	with black radio bezel		
		rome Radio and Buttons with Black Knobs		
RL6902C	1969	with black radio & buttons	402.99	kit
RL6901C	1969	with chrome radio & buttons		
		ne Radio Bezel and Chrome Knobs with Blac		
RL6702W				kit
RL6702B		with black and chrome faceplate	402.99	kit
		ack Radio and Buttons with Chrome Knobs		
RL6701W			402.99	kit
RL6701B		with black and chrome faceplate	402.99	kit
1967-68 – Ir	ncludes: Ch	rome Radio, Buttons, and Knobs		
		see pair wantoo.		





- · RCA Inputs for iPod, MP3, or Satellite Radio
- RCA Jacks for Left Side, Right Side, and Subwoofer
- Switch Selectable for 1-4 Speakers.
- Receives U.S. and European Frequencies

#### 1967-76 Modern Reproduction Radio



F87691 1967-68 radio with die-cast chrome faceplate 699	99 e:
	99 ea
	99 ea
F87694 1971-76 radio with correct knobs and orange light 699	99 ea

#### Bluetooth Receiver Adapter

· Original Feel - Knobs, Buttons and

Digital AM/FM Tuner with Presets

Dial Function as Original • 180 Watt RMS Power Amplifier

Factory Radio

Now you can wirelessly stream audio and take handsfree calls from the road in your Classic Camaro! Simply plug this into your cigarette lighter, connect the cable to your radio's 3.5mm input jack, and pair your Bluetooth enabled phone or other device... that's it! You'll be



ready to wirelessly stream music from your device to your audio system. Calls and music are routed through your vehicle's speakers for excellent sound quality. Includes Bluetooth adapter and 18" extension cable. AR9901 Bluetooth® adapter







352.99 kit

352.99 kit

Ž

9108NO

DASH &

#### n-Dash Audio



#### Series 1 Features · Built-in Bluetooth

- 25 x 4 Watts Power Output
- Two Sets RCA Pre-outs
- · Auxilary Inputs Custom Color Display

#### Series 2 Features Series 1 Features, plus:

- iPhone/ iPod Ready
- Subwoofer Pre-out

#### Sirius XM Ready RDS Tuner

#### 1969-77 Davtona Radios

Daytona is the most technologically advanced radio ever made for your classic. The compact size installs easily and discreetly behind the dash without an additional faceplate or bezel for a fully integrated look. Daytona features built-in Bluetooth connectivity for handsfree phone calls and wireless audio streaming. With its built-in 25 watts x 4 channel RMS amplifier and RCA pre-outs it is fully compatible with any amplifier system. Two sets of period correct custom tooled knobs are available to choose from.

Series 1 Rad RT790201 RT790202	io 1969-77 1969-77	black	304.99 304.99	
Series 2 Rad RT790203 RT790204	io 1969-77 1969-77	blackchrome	354.99 354.99	



- AM/FM Selector Slider 180 Watts of Power Scan Button
- · Remote Control
- Original Style Analog Controls

#### 1969-76 Digital AM/FM Radio

Reproduction AM/FM radios for 1969-76 Camaro models. This new digital AM/ FM radio features an original style look with today's technology. These radios will install into any 1969-76 original or reproduction dash without modification, features a digital display that turns black wh en off and holds ten station r

15202 15203 15204	1969 1970 1971-76	blue lightorange lightgreen light	344.99	ca
		***************************************		



#### Classic Style AM/FM/CD Player with USB

Featuring classic inspired styling with chrome timmed dual control knobs and finned chrome display bezed, his CD player is designed to fit 10D1 (approx. 7.2° x 2.11°) radio openings, most 1984 and up models or vehicles modified for DIN radios (single CD players). Featuring a fold down, fully detachable front panel, USB/SD/MMC and Aux-In jack interfaces and offers MP3 and WMA playback capability as well as an AMPM radio. The extra large, multi-color screen displays the artist name and song title. The CD/MP3 deck features electronic shock protection, 4 x 40 watts of power,1 pair of RCA pre-outs.



#### CA02EWO

- . A Full 200 Watts (4 x 50) of Power
- · 4 Way Fader Separate Bass and Treble Tone Controls
- 30 Station Presets (12AM/18FM)
- Electronic Tuner Auxiliary Inputs Digital Člock
- 4 Channel Dual RCA Pre-out

#### 1967-81 AM/FM with Auxiliary

A great look and sound at an awesome price. Now with auxiliary audio input for iPod®, MP3, or satellite radio. Installation is easy and each system includes detailed instructions along with installation hardware. Enjoy top of the line sound with Custom Autosound's 200 watt stereo

Chrome Face		
CA02EBC	1967-68	black bezel
CA02EWC	1967-68	walnut bezel
CA02MC	1969-77	
CA02LC	1978-81	



199.99 ea 199.99 ea

199,99 ca

199.99 ea



- A Full 240 Watts of Power (4 x 60) · Separate Bass and Treble Controls Digital Clock
- Auxilary Input for iPod®, MP3, Satellite Electronic Volume and Tuning Controls 4 Channel RCA Pre-out 16 Station Presets (4 AM/12 FM)

#### 1967-81 AM/FM Radio CD Controller Don't need a cassette? All radios are supplied with the correct surround bezel for

your Camaro. Enjoy top of the line sound with a 240 watt stereo. Radio Only CU601

1B	1967-68	walnut faceplate	264.99
1W	1967-68		264.99
2B	1969-77		264.99
0	1978-81		334.99



- · Direct Fit 1.5 DIN Size for GM Vehicles
- Ruilt-in Rluetooth®

CU601

CU603

CU630

- 25 Watts x 4 Channel RMS Amplifier
- · Front and Rear with Subwoofer RCA Outputs
- Rear Mounted USB for iPod<sup>6</sup> or Flash Drive
- Rear Mounted Aux Input for
- Portable Devices · No Mounting Kit Required

#### 1982-02 Newport Radio

The RetroSound Newport is the direct fit modern audio upgrade with a factory style appearance for 1982-02 models. Designed for 1.5 DIN (3" x 7") dash openings. the Newport offers the most modern high tech features including an iPod interface, Bluetooth connectivity, dual USB ports, and 2 auxiliary inputs for portable devices. Dual color (amber or green) illumination lets you match the Newport to your vehicle's backlighting and blend in to your interior. Important: Factory Delco/Bose sound systems require an adapter to retain the factory

amplified speaker system NR 10101 1982-89 1.5 DIN radio... 359.99 kit NR10102 1990-92 1.5 DIN radio 359.99 kit















ca

ea

ca

# CONSOLE COMPONENTS d

#### In-Dash Audio







- AM/FM style









Screen Protectors

RetroSound screen protectors feature a vintage appearance, giving your digital RetroSound radio an added feel of authenticity. Similar to what's used on cell phone screens, these clear screen protectors apply without adhesive making them simple to apply and easy to remove. Available with either a vintage style logo or with a GM licensed logo. Each set includes 3 screen protectors.

ote: Radio shown for illustration purposes only and is available separately

Vintage Style Logos							
Fits Laguna, Hermosa, and Long Beach Radios							
SCP01	1950's style	14.99	set				
SCP03	early 1960's style	14.99	set				
SCP02	late 1960's style	14.99					
SCP43	1960's "solid state" style	14.99	set				
SCP04	AM/FM style	14.99	set				
GM Licensed Logos							
Fits Laguna, Hermosa, and Long Beach Radios							

GM Licensed Logos							
Fits Laguna, Hermosa, and Long Beach Radios							
SCP19	Camaro script logo						
SCP16	Chevrolet block lettering	24.99 set					
SCP17	solid Bow Tie with Chevrolet						
SCP20	Bow Tie outline logo						
SCP21	vintage "GM" style lettering	24.99 set					



#### SecretAudio Sound System

SecretAudio system allows you to keep your original radio intact or hide your audio system altogether! The tuner/amp unit can be hidden out of sight and controlled by a mounted LCD panel with a RF remote control. Features an LCD display that can be mounted virtually anywhere and controlled by the compact radio frequency (RF) remote. Includes flush mount bezel and mounting bracket for your choice of LCD display mounting.

4.8100200

#### 1967-69 Glove Rox Radio Mount

Install any aftermarket radio you want while maintaining the original look of your dash! These direct fit radio mounts allow you install any single DIN stereo head unit in your glove box without any fabrication or modifications to your car. Manufactured from laser cut steel and CNC bent for an exact fit. Made in USA. A8100290 1967-68 without AC...... 59.99 ea A8100291 1969 without AC. .... 59.99 ea



#### 1967-69 Radio Support Bracket 🔥

Over a multitude of years and vehicle ownerships, the original radio support bracket is usually removed to make way for aftermarket radio tastes. A reproduction of this often discarded bracket is available for factory original AM or AM/FM radios.

Note: Not for		
HC446	1967-68	9.99 ca
512441	1969	10 99 ca



#### 1967-68 OEM Radio Faceplate

Reproduction radio faceplate bezel for 1967-68 Camaro models. Die-cast construction and features the correct black semi-gloss finish along with original style chrome outer trim. For original factory radios only. The aftermarket radios require a different plate due to differences in the knob spacing. This plate has knob spacing of 6-3/8" from volume hole to tuning hole. 3886998



#### 1967-68 Aftermarket Radio Faceplate

The original radio faceplates are not compatible with later AM/FM radios. This faceplate can be used with virtually any late model radio which feature horizontal adjusting knob arms. Our new faceplates will eliminate the need to cut your original faceplate. Choose from the walnut woodgrain, or black.

1967-68 Black Faceplate PRIME 1-3/4" x 4" opening ...... 29.99 ea 1968 Walnut Faceplate RW200LV 2" x 4-1/8" opening ...... 19.99 ea







#### 1967-69 Radio Delete Plate

Radio delete plates for 1967-69 Camaro models with radio delete option. Molded from sturdy black ABS plastic. The 1967-68 plate includes the "pebble grain" texture to match the surrounding dash. The 1969 plate has chrome trim like the original. All mounting hardware is included with each plate.

nardware is included with each plate.						
	RD01	1967-68		89.99	ca	
	RD02	1969	standard interior	99.99		
	RD03	1969	deluxe interior	109.99	ca	





11:

#### 1969 Radio Woodgrain Plates

Excellent reproduction of the correct Cherrywood radio plates featuring steel backing with the correct mounting tabs for easy installation. This item includes a volume control plate and a tuning control plate.

K152 1969 29,99 pr



#### 1969-77 Radio Lens

Reproduction radio lenses are available for 1969-72 Camaro models with original radios. These lenses duplicate the originals in every detail and feature the correct lettering and colors. Available for AM/FM

CM2120	1969-70	mono white letters	33.99 ea
CM2121	1969	stereo lt gm letters	
CM2120	1970	stereo white letters	33.99 ea
CM4615	1971-72	mono white letters	34.99 ea
CM4616	1971-72	stereo white letters	34.99 ca

# o • COMPONENTS

## In-Dash Audio



#### 1967-68 Die-Cast Radio Knob Sets 🔥

OER® reproduction radio knobs for 1967-68 Camaro models with original AM or AM/FM radios. Manufactured as original in chrome-plated die-cast metal and black plastic. Available for mono or stereo applications.

Note: For	factory radio:	only.
K661	1967-68	moi
K 662	1967-68	sten

no...... 21.99 set ..... 21.99 set stereo ..





#### 1967-68 Die-Cast Radio Knobs

OER® reproduction radio knobs for 1967-68 Camaro models with original AM or AM/FM radios. Manufactured as original in chrome-plated die-cast metal. Will fit mono or stereo applications. Note: For factory radios only



#### 1971-78 Radio Control Knobs

Reproduction volume and tuning control knobs for 1971-78 Camaro factory radios. Each knob includes the correct sound and note markings as shown. Sold in pairs. AM or AM/FM push button. 220107 1971-78 ..... 21.99 pr



## 1967-72 Radio Mount Shaft Nut

Correct radio mounting nut used to hold radio in place. This fits all 1967-72 models

KW107 1967-72 7/16"-28 x 1/8"..... 4.99 pr





1967-68 Radio Tone Control Knobs 🔥 Reproduction tone control knob and a fader control knob produced in original black color. For factory original radios only. K478 1967-68 8.99 pr mono





#### 1969-70 Stereo Radio Knobs

Reproduction tone and fader control knobs produced in a plastic chrome-plated material as original. For factory original radios only. K657 1969-70 stereo



#### 1969–70 Mono Radio Knobs

Reproduction tone control and dummy knobs produced in a plastic chrome-plated material as original. For factory original radios only. 1969-70 mono K656





#### 1969-70 Volume and Tuning Knobs 🔥

Reproduction volume and tuning control knobs for 1969-70 factory original AM or AM/FM radios. 16.99 pr K652 1969-70



#### 1971-76 Fader/Tone Control Knob 🔥 Reproduction inner stereo control knobs. These knobs

go behind the volume and tuner knobs to control the fader and tone functions. Y1058 1971-76 without tab ..... 9 99 ca



#### 1967-68 Radio Retainer Screws 🔥

Reproduction radio retainer screws for Camaro models that attach radio to the dash panel under the radio bezel. This special screw with a unique thread count is for original radios only. A9100213 1967-68

#### Radio Noise Suppressor

Sometimes after installing any new sound system, you may experience bothersome engine/alternator noise. Be sure to check all grounds for good connections (radio, antenna, amp, etc.) If you still hear engine/ alternator "whine", our quality noise suppressor may eliminate this problem. NSP1 universal type



# Radio Color Bar

Reproduction color bars made popular on vehicles from the 1950's through the 70's. This cool accessory can be mounted anywhere and is run through your stereo to light up and move to the music. Includes 2 different interchangeable lenses for different lighting affects. Mounting hardware and instructions also included. black 300 00 69 14611

#### chrome Radin Power-Off Delay

14612

With this new device, you can listen to your radio after vou remove the key from the ignition! It will keep the radio power active for 15 minutes or until a door is opened. It can



370 99 ca

also be wired to control all accessory power so you still have control of the power windows after the key is off. RÉ12005 69 99 ca



#### RediRad MP3/CD Player Adapter RediRad is the only portable music adapter specially

designed for older vehicles. Music is routed from any portable music player such as a cassette, CD or MP3 player, even satellite radio into your AM/FM radio without modification. Designed for simple and out-of-sight installation, it uses a standard audio plug on a 6 foot cable to connect to your portable player. 14923 RediRad adapter.... 99.99 ea



Wireless interface for Custom Autosound CD controller radios (USA-630, Secretaudio (SST and SRMS), USA-66). This adapter plugs into the CD changer port of your Custom Autosound radio and gives you the ability to do handsfree calling from your Bluetooth® capable phone. Also listen to music stored on your A2DP enabled bluetooth device. A910300 104 99 69



#### SiriusXM Radio Tuner Set

The SiriusXM radio tuner set connects directly to any of the RetroSound satellite ready radios to provide the signal required. No need for special adapters or cables. The compact size installs easily and discreetly behind

the dash for a fully integrated look. XM300 SiriusXM 69 99 set













ω

# Audio Accessories

#### 1967-70 Backseat Driver Add some bottom end and power to your system with

our custom bass speakers panel! Equipped with two woofers and a 400 watt amp. This panel mounts behind the rear seat from inside the trunk. All cables and wires are included!

1967-70 coupe only ....... 244.99 ea



#### Mew? Stereonhonic Radio Amolifier

The RetroSound Stereophonic 3 channel amplifier offers exceptional dynamic range for the best possible sound reproduction from your audio system. Unique design allow a complete audio system to be built using a single amplifier. Features: 65 watts RMS x 2channels full range 4 Ohms, 170 watts RMS x 1 channel subwoofer @ 4 Ohms (229 watts RMS @ 2 Ohms), bass boost, and dimensions 12" x 5-1/4" x 2".

3 channel amp...... 179.99 ea



#### **Ouadraphonic Radio Amplifier**

The RetroSound Ouadraphonic 4 channel amplifier is a full-range power amplifier that offers exceptional dynamic range and low distortion for the best possible sound reproduction from your audio system. The compact size means you can install it virtually anywhere. RS7201 4 channel amp... 169 99 ca



#### Technophonic Radio Amplifier

The RetroSound Technophonic 5 channel amplifier offers exceptional dynamic range for the best possible sound reproduction from your audio system. Unique design allow a complete audio system to be built using a single amplifier. Features: 65 watts RMS x 4 channels full range @ 4 Ohms, 225 watts RMS x 1 channel subwoofer @ 4 Ohms (330 watts RMS @ 2 Ohms), Bass Boost, and dimensions 8-1/4" x 5-1/4" x 2 RS7203 5 channel amp.





#### **Boom Mat Speaker Baffles**


Solve the problem of rattles and vibrations caused by speakers and protect the back of speakers from damage! Boom Mat speaker baffles maximize speaker performance by isolating the correct frequency performance by isolating the correct requestry responses while damping reverberation in the sheet metal and panel to frame resonance. Also forms a water tight protective shell to prevent moisture intrusion. Made from a closed cell polyethylene to enhance frequency response for improved sound clarity. Easy conformably in tight spaces for a professional installation. Isolates frequency responses and prevents sound from migrating to unfavorable areas in the vehicle such as door panels.

Round Battles		
DE050310	4"	9.99 pt
DE050311	4" slim	9.99 pi
DE050320	5-1/4"	10.99 pi
DE050321	5-1/4" slim	10.99 pi
DE050330	6-1/2"	10.99 pi
DE050331	6-1/2" slim	10.99 pi
DE050340	6-3/4"	10.99 pi
DE050341	6-3/4" slim	10.99 pi
Oval Baffles		
DE050350	4" x 6"	10.99 pr
DE050351	4" x 6" slim	10.99 pr
DE050360	5" x 7"	10.99 pr
DE050361	5" x 7" slim	11.99 pr
DE050370	6" x 8"	12.99 pi
DE050371	6" x 8" slim	12.99 pi
DE050380	6" x 9"	12.99 pi
DE050381	6" x 9" slim	13.99 pi
Speaker Perfor	mance Set	
DE050199	2.1 sq. ft	19 99 sr



#### Powered 8" Subwoofer

Retrosound's new powered subwoofer is a great way to add some bass to your audio system. This low profile subwoofer features a die-cast aluminum enclosure for optimal heat dissipation and has a compact footprint for easy mounting under or behind seats. Measures: 9" x 2-3/4" x 13-3/4".



#### Undercover Speakers Undercover speakers include one 5-1/2" woofer and

one Piezo tweeter in each enclosure. Under seat fit for most pre-1978 cars and trucks. Feature 120 watt capacity and a 6 Ohm rating. Each enclosure measures: 3" x 8-1/4" x 11-1/4". Sold in pairs. \$5060 134 99 pr



The Undercover II includes an 8" woofer and 2 Piezo tweeters in each box for a much fuller deeper sound. Features 200 watt capacity, and a 4 Ohm rating. Measures: 11" x 12-1/2" x 3". Sold in pairs. 174.99 pr



#### 1967-81 Dual Voice Coil Front Sneaker

Upgrade your dash speaker to a dual voice coil speaker! These 140 watt upgrades offer 70% more cone and dual tweeters. Both stereo channels connect directly to one speaker.

Vote: *Brac	ket mounted.		
55053	1967-69	without AC	59.99 ea
5001V	1967-69	with AC	59.99 ea
55002V*	1970-81	without AC	59.99 ea



S


#### 1967-81 Replacement Dash Speakers

These RetroSound standard replacement dash speakers are just what your looking for to finish your sound system. These speakers have an acoustically transparent cone to protect drivers and cone from the elements. They have a 3 way midrange tweeter to accurately reproduce midrange and high frequencies.

#### 3.5" Round Single Voice Coil Speaker 1970-81 with Factory Stereo Radio - 30 Watt Max 1.30" mounting depth.... 64.99 pr RR335 5" x 7" Dual Voice Coil

1967-72 with AC - 30 Watt Max RB359 2" mounting depth.. 52.99 ca 4" x 10" Dual Voice Coil

1967-69 without AC - 40 Watt Max 2.3" mounting depth.. RB358 52.99 ca





#### 1970-81 Front Dash Side Speakers 🗥

Quality in-dash side speakers for 1970-81 Camaro models originally equipped with stereo. These speakers can handle up to 60 watts and are designed to mount directly under the dash pad. Each set include mounting

brackets, wiring, and two speakers. 1970-81 with stereo 44 99 pr

ď

#### Audio Accessories



#### 1967-81 Dual Front Speaker

Upgrade replacement for your original in-dash center speaker. These great quality speakers are designed to fit directly under the center of the dash as original. Each in-dash speaker includes 2 speakers built into I assembly with brackets and wiring. Your choice of Custom Autosound or Kenwood speakers in a variety of wattages.

Cu	stom Autosound	
60 Watt Speaker	(140 watt Peak Power	)

S5001 S2003	1967-69 1970-81	w/AC w/mono	60 watt		
80 Watt	Speaker (10	0 watt Pea	k Power)	44 99 6	9

10 Watt	Speakers (4)	0 watt	Peak	Power)	
S5004	1967-69	with	AC	40 watt	
\$5005	1970-81	w/m	nno	40 watt	

105 Watt	Speakers	(210 watt P	eak Power)	
S5003	1967-69	w/o AC	105 watt	74.99 ca

74 99 ca





#### 1967-81 Ultra Thin Speakers

The RetroSound Ultra Thin speakers are designed and sized to fit in a OEM or a custom location. These speakers feature a custom tooled, low profile basket and ultra thin Neodymium magnet structure. Due to their ultra thin mounting depth profile, 1.30\* and 1.77 you can mount them in places other speakers can't fit. Features include full range speakers with a low profile Mylar tweeter assembly, single or dual voice coil system, rigid poly cone, and Santoprene surround.

#### 1967-81 Dual Voice Coil Dash Speakers

1967-69 with AC - 100 Watt Max RB333 5" x 7" 1.77" mounting 1.77\* mounting depth 76.99 ea

1967-69 without AC - 160 Watt Max RB332 4" x 10" 1.77" mounting depth 96.99 ea 1970-81 with Factory Mono Stereo - 160 Watt Max RB332 4" x 10" 1.77" mounting depth 96.99 ea

## Universal Speakers Ultra Thin ingle Voice Coil – 100 Watt Max

RB336 6.5" dia. 1.77" mounting depth 94.99 pr Single Voice Coil - 80 Watt Max 4" x 6' 1.30\* mounting depth 94.99 pr





#### 1967-92 6" x 9" Rear Speaker Sets 🗥

Three models to choose from For 1967-92 coupe models. Each set includes two 6" x 9" speakers and grills. The mesh style rear seat shelf includes the 6" x 9" speaker hole cutout and works great with these speakers.

CDITV/60 1967-92 Kenwood

Custom Autosound Triaxial SPUV70

80 watts ..... 1967-92 300 watts 79 99 set



#### 1967-69 Kick Panel Speakers

Our best 4" x 6" dual mid-range tweeter speaker assemblies which are great for kick panel speaker replacement. Will fit as original for all 1967-69 Camaro models. If your Chevrolet was originally equipped with the optional kick panel speakers, you can install them using the original speaker grills. For Chevrolet models that did not include this option, cutting will be necessary for installation. SPITV46

2 way, 80 watt.



#### 1967-81 Audio Kick Panels

Kick panels with speakers sound great, enhance interior appearance and offer a "no modification" fit. All models are black ABS plastic that can be left as is or painted to match your interior.

#### '-68 kick panels include Custom Autosound's 4

x 6" 80 watt speakers or you can get the upgraded version that is fitted with Pioneer 4" x 6" 120 watt speakers. 1969-81 include Kenwood 300 watt 2 way speakers or without speakers that would be sized to mount your own 4" x 6" speakers. Note: \*With 6-1/2" round speaker holes

KP678	1967-68		
KP679	1967-68	120 watt, w/o AC	
KP691*	1967-68	300 watt, w/o AC	169.99
KP680	1969	300 watt, w/o AC	169.99
KP682	1970-81	300 watt, w/o AC	169.99

рr

pr

pr

w/6-1/2" spk hole .. 114.99 pr w/6-1/2" spk hole .. 109.99 pr w/6-1/2" spk hole .. 109.99 pr KP684 1967-68 KP681 1969 1970-81 KP68

#### RetroSound kick panels feature 4" x 6" two way 80

watt speakers that feature neodymium (rare earth) magnets for enhanced power handling and ultra thin design with santoprene (thermoplastic elastomer) surrounds for smooth, natural sound, Mylar tweeters for crisp, clear highs, for use with or without AC. The kick panels are injection molded for superior quality. Kick Panels with Speakers

RS7206 1970-81 80 watt, w/ or w/o AC 259.99 pr Kick Panels without Speakers RS7204 1970-81 w/4" x 6" spk hole 164 99 pr







#### This is an excellent reproduction metal rear seat shelf

speaker grill found on all Camaro models with the optional kick panel or rear seat shelf speakers. 1967-69 kick panel grills ..... 49.99 pr HC72 1967-69 rear shelf grill ... 19.99 ca



#### 1967-69 Convertible Rear Speaker Housings This reproduction of the rear convertible speaker

housing for 1967-69 Camaro convertible. This housing mounts under the convertible rear well liner and attaches to the rearward section of the rear seat/ upper rear trunk panel.

F273 1967-69... 15 99 set




the convertible rear speaker boxes. 1 set required per speaker K 101 1967-69

..... 19.99 set

#### 1967-81 Rear Speaker Mounting Studs Features correct spring clips used to keep tension on

the stud when installed. For hardtop/sedan models that have a mesh type package tray where the speaker grill is part of the package tray. Set of four mounts one speaker 14777 1967-81 4 piece.....



# 1970-81 Rear Speaker Enclosure Retainer

Correct retainer clip used to hold the rear speaker enclosure in place. This clip may be used for all 1970-81 Camaro models

3973666 1970-81 5.99 ea



#### 1973-81 Rear Radio Speaker Cover

This highly insulated cover for 1973-81 models features a jute padded material that keeps the speaker generating

sound inside the passenger compartment. 1973-81









99 99 set





K437

ω

#### nstrument Panel



Genuine GM



#### 1967-92 Headlamn Switch

Replace your old non-working headlamp switch with

Reproduc	tion			
1995147		RS		
1995191	1968-69	RS w/o console gauges	35.99	ca
1995147	1967-71	standard	18.99	ca
1995154	1972-81	all	18.99	ca
1995226	1982-89	all	19.99	ca
1995226	1000.02	without day lights	19 99	00

G6671 1967 ... 27.99 ea 27.99 ea RS G6671 1967-71 standard



#### 1967-02 Headlamo Dimmer Switch 🔥 Reproduction or original headlamp dimmer switches

designed to replace non-functioning original switches. Reproduction 12338706 1967-81 switch...... 6.99 ea switch...... 12.99 ea UD5424 1982-02 Genuine GM G8963 1979-81 switch 44 99 ca



#### 1967-02 Custom Headlamp Dimmer Switch

Customize your floor dimmer switch with these elegant dimmer switch and hezel sets. Complete sets include: dimmer switch, aluminum switch cap with pad, aluminum bezel, and bezel installation hardware. Available in black anodized, polished, and satin silver finishes. Bezel sets (without the switch

and cap) are	also available separately.		
Dimmer Swit	tch and Bezel		
A9100102	black anodized finish		
A9100103	polished finish	37.99	set
A9100104	satin silver finish	37.99	set
Bezel Only			
A9100105	black anodized	21.99	ca
A9100106	polished finish	18.99	ca
A0100107	catin cilver finish	19 00	an

chrome with rubber pad .... 18.99 ea chrome with chrome pad... 18.99 ea

HEADLAMP SWITCHES



#### 1969 Headlamo/Winer Switch Ground Stran

Reproduction of the original headlamp and wiper switch ground strap and bracket designed for use with 1969 Camaro models. This superb reproduction is designed to replace the existing broken or damaged ground strap.

3937657

#### 1969-82 Headlamp Switch Mounting Nut

OER® reproduction of the original headlamp mounting switch nut designed for use with various 1968-82 GM models. Manufactured to factory specifications, this headlamp switch mounting nut is used to retain the headlamp switch to the instrument panel. 3019021 1969-82



#### 1983-92 Headlamo Switch Mounting Nut

This is an OER® reproduction of the mounting nut used for retaining the headlamp switch to the dash on 1982-92 Camaro models. Manufactured from injection molded plastic, this nut installs through the dash and threads into the headlamp switch assembly holding it in place on the dash board bezel. 10002445 1983-92 8 99 ca



#### 1967-81 Headlamo/Winer Nut Tool 🗥

This OER® manufactured tool is designed to easily remove the headlamp or wiper nut on 1967-81 Camaro models with similar style nuts. T10030 1967-68 10 00 69 T10040 1969-81 19.99 ca



#### Chrome Nimmer Switch Cover

Add a custom touch to your dimmer switch with this chrome cover Available with a rubber or chrome pad. Made to match billet pedals and pedal covers. Measures: 1-1/4" x 1-1/4". P130 rubber pad .. ..... 27.99 ca P140 chrome pad. 27 99 ca



#### 1969 Nash Knoh Sets

Complete dash knob set for 1969 Camaro, Includes: lighter assembly, light switch, radio volume/tuning and windshield washer knobs. The K276 includes a tone and dummy knob for mono radios. The K277 includes a balance and fader knob for Camaro models originally equipped with stereo radios. K277 1969 stereo 29.99 set



#### 3054210 1967-70 Headlamn Switch Knob

Correct reproduction switch knobs for 1967-70 Camaro models. Features a bright chrome finish as original. The 1969-70 knobs feature a black center. 1967-68

2006007





#### 1971-92 Headlamp Switch Knob 🔥 Reproduction headlamp switch knobs and rod assembly

designed for 1971-92 Camaro models. 3986886 1971-78 ..... 20 00 00 463440 1979-81 28 99 ca 14032053 1982-87 ... 24.99 ea 10098729 24.99 ca 1988-89... 10098780 1990-92 24 99 ca

10008780

П

DABH

Dimmer Switch Covers

O EL

#### instrument Panel



#### 1967 Dash Knoh Bezel Sticker Set 🔥

Precision die-cut letter labels renew commonly peeling or lost originals. Includes correct lettering on bright Mylar chrome.

K151 1967 4 99 set



#### 1967 Camaro Dash Rezel Set

Reproduction dash bezels including the wiper, lights, lighter, and ignition bezels. Each die-cast reproduction is accurate in every detail. Also includes a sheet of indicator stickers for application on the bezels as original.

K150 1967.





# 1968 Dash Knoh Rezel Sei

Outstanding reproduction of the original dash bezels used in all 1968 Camaro models. Bezels feature the correct recessed indicator script and each set includes the lighter, windshield wiper/washer, lights and ignition bezels. Injection molded plastic with a bright chrome finish

K279 1968

#### 1967-68 Headlamp Switch Bezel Retainer

This machined nut holds the headlamp switch in position and retains the dash bezels in place as well. A perfect addition to any 1967-68 Camaro.







#### 1967-81 Wiper Switch Knob

Reproduction chrome wiper knobs for 1967-81 Camaro models. Manufactured to exact specifications ensuring a perfect match with the rest of the dash knobs. 121501 1967-68 billet knob ... ..... 20.99 ca 3906147 1967-68 chrome knob. 8.99 ca K582 1969-81 chrome knob. 4 99 ca

#### 1967-68 Headlamp/Wiper Nut Tool 🕮

This OER® manufactured headlamp/ wiper tool is designed to easily remove the headlamp or wiper nu on 1967-68 Camaro models, Firebird models, or any GM model with similar style nuts. T10030 1967-68





#### 1967-02 Wiper Switch

1984-89 w/o tilt - 2-speed 127.99 ea

Genuine GM replacement or reproduction windshield winer switches for 1967-02 Camaro models

Reproduc	ction	
1993395	1967-68	all
1993464	1969	all
1994148	1972-74	w/non-recessed
SW789	1984-89	with tilt
SW883	2000-02	all
D-I		

#### 1967-68 Winer Switch Nut This machined nut for 1967-68

G7064

Camaro models holds the wiper switch in position and retains the dash bezel as well. 3904859 1967-68



32.99 ca 37.99 ea

79.99 ea

112:

177.99 ca

179 99 ca

#### Intermittent Wiper Module

This intermittent wiper module adds three settings to the factory slow and fast speeds Uses existing switch and motor for a stock look. Installs behind the dash between the switch and harness. Fits most applications with 2-speed and non-hiding wipers.

RE13009





#### 1967-02 Hazard Knob Set Reproduction hazard knob set for 1967-02 Camaro

models. Manufactured in black injection molded ABS, the release collar features the word "Hazard" vertically beside a triangular hazard icon painted in accenting white paint as original. The design of this knob set is cosmetically correct for most 1973-up GM vehicles. 748770 1967-02



#### 1969 Coupe Defogger Switch Bezel 🔥 Reproduction defogger switch bezel for 1969 Camaro

coupe models. Note: The coupe is different than convertible. Be sure to order the correct bezel for your model.

#### K402711 1969 37 99 ca counc



#### 1970-78 Defogger Bezel The die-cast reproduction bezel is manufactured in correct detail and features black and silver finish and

Hi/De-Fog/Lomarkings. Installs in the right side of the dash instrument panel below the rear defroster switch as original. Includes mounting nuts. 3973660 1970-78 bezel..



#### 1970-78 Defogger Switch

This quality OER® defogger switch for 1970-78 Camaro models will have you seeing clearly once again. Installs in the right side of the dash instrument panel, below the rear defroster switch, as original. 3974093 1970-78 switch......





#### 1993 Defnager Switch

Genuine GM defogger switch designed for 1993 Camaro models G4353 1993 47.99 ea



## 1969 Conv. Top Switch Bezel

Correct reproduction convertible top switch bezel. For use without defogger. K376601 1969 top switch bezel ...... 45.99 ea



#### 1969 Conv. Top/Defogger Bezel Reproduction of the rare combination convertible top

switch and defogger bezel. 1969 top and defogger..... K376611













CONSOLE COMPONENTS

ω

#### Instrument Panel



#### 1967-68 Convertible Top Switch 🗳

Reproduction of the convertible top switch for 1967-68 convertible models.



#### 1967-68 Conv. Switch Mounting Bracket

Correct reproduction under dash bracket for 1967-68 Camaro convertible models. The bracket installs under the dash assembly and houses the convertible top switch. Includes the correct mounting clips for an easy installation. 18.99 ea

W458 1967-68 ...... 18.99 e



#### 1967-68 Convertible Top Switch 🔟

Reproduction convertible top switch for 1967-68 Camaro models. Black in color with wide paddle arm as original.

A9100224 1967-68 ...... 39.99 ea



# 1969 Power Top Switch A Reproduction power top switch and housing for Camaro

models that is technically correct with chrome wide paddle switch arm. Features a die-cast switch housing with a black face. Includes 4 top switch retaining clips. Note: Switch can be used on 1967-68 Camaro models but will not be cosmetically correct.



## 1994-96 Convertible Top Switch A Reproduction of the original style 1994-96 Camaro

convertible top switch designed to replace the original exactly. Includes the switch panel and switch assembly.

Note: Must reuse cigarette lighter assembly.

Reproduction A930017 1994-96 switch w/panel...... 49.99 ea

## 1969-77 Ignition Switch Sector Gear Reproduction of the original ignition

switch actuator sector gear assembly designed for use with various 1907-77 GM models as listed below. Each sector gear is manufactured to factory specifications. Installs directly behind the ignition switch on vehicles with key the sector gear turns the ignition area activates the ignition available.

7805158 1969-77

ACDelco

with tilt wheel ...... 19.99 ea

#### 1968 Ignition Switch









#### 1967-02 Repro Ignition Switch

Reproduction ignition switches for 1967-02 Camaro models. In 1967 and 1968 the switch is dash mounted and in 1969-02 the switch is mounted to the steering column. Save over the original GM switches and get the same quality!

	tite same qu	ianty:			
	LS451	1967		27.99	
	LS435	1968		22.99	ca
	1990096	1969-83	with tilt wheel	14.99	
	1990084	1969-83	without tilt wheel	11.99	
	1990096	1984-89	w/tilt wheel, MT	14.99	ca
	1990084	1984-89	w/o tilt wheel, MT	11.99	
	7843451	1984-89	with tilt wheel, AT	24.99	
	7843451	1990		24.99	
	7843451	1991-92	AT	24.99	ca
	1990096	1991-02	MT	14.99	ca
1	26036235	1993-02	AT	24.99	ca

#### 1967 Chrome Ignition Indicator Bezel 👊 🚉

This reproduction bezel fits behind the ignition bezel nut and replaces the old or worn out original ignition indicator bezel for 1967 Camaro models.

Note: This does not include "Ignition" wording, available separately.

wording, available separately.
3904860 1967 chrome.....



threads on to shank of switch housing and locks housing to dash. All new reproduction including polished chromeplating. OER® reproduction. 3807349 1967-68



Ignition Switch Bezel Nut Tool
You can avoid destroying your
original bezel nut or install a new

original dezer into instant a new nut without damaging it with this special tool. It's designed specifically to interlock with the 3 recessed dimples on the outside edge of your bezel nut.



8.99 ca

T10010 14.99 ca

#### 1967-80 Instrument Panel Gauge Bulb 🛕

These original replacement gauge bulbs will replace your originals for the years listed. For use on all

194	1967-68	1.99 ea
168	1969-70	1.99 ea
168	1971-74	1.99 ca
194	1975-80	1.99 ca



# The "Hot-Dot" All-in-One Ignition Switch Convert your separate ignition switch and start button

into one convenient unit with the "Ho-Dot" all-in-one ignition starter swith. Chrome recessed switch is 34'd diameter with a colored LED ring to indicate when the ignition is Tay. Pash and hold the button while the starter turns over and release when the engine starts. The ignition is 70°. "Pash again to stop the engine. Includes installation instructions and is available with your choice of blue, green or red LED ring. Switches available separately. Can be ussed for positive or ground switching, rated I amp maximum lost.

- (O) C	Dot ignition Switch Sy:	1640
T70783		219.99 ea
T70784	green	219.99 ea
T70785	red	219.99 ea
	Hot-Dot Switches Only	,
Momentar	v	
T70786	blue	24.99 ea
T70787	green	51.99 ea
T70788	red	51.99 ea
On/Off		
T70789	blue	25.99 ea
T70790	green	52.99 ea
T70791	red	24.99 ea

COMPONENTS

**3108NO**0

d

COMPONENTS

ω



14585

#### nstrument Panel



DR414

3983965

Automatic Transmission 3900503 1967

Manual Transmission

1968-72

3909591 1967

E237

DR418 1969-73

DR419 1974-78

DR423 1979-81

DR414 1982-02 ΔT

1993494 1969

3983965

DR440

1967-02 Neutral Safety Switch

Reproduction neutral safety/back-up lamp switch found on Camaro models. Keep your neutral safety switch and back-up lamps operating properly by replacing inoperative originals.

Powerglide

TH350/TH400...

AT column shift.

AT floor shift .....

manual trans...

1970-78 manual trans...... 45.99 ea

floor shift TH350/400 36.99 ea

AT without console.. 16.99 ea







DR423

1003404

DR440

36.99 ea

27 99 ca

17.99 ea

36.99 ca

7.99 ca

..... 14.99 ca





This is an accurate reproduction of the neutral safety switch linkage rod assembly. This satin finished rod goes from the clutch pedal arm to the neutral safety switch and includes a pair of nylon bushings and all the correct factory type clips. Works on vehicles with both

3- or 4-spee	d manual transmissions.		
KW372	1969	14.99	ca



## 14586 1967-68 Back-Un Lamn Switch Set 🔥

100341

Back-up lamp switch for 1967-68 models with a manual transmission. The back-up switch assembly is manufactured to exact specifications, including correct electrical terminals. The mounting bracket, heat shield, actuating rod and metal wire harness strap are available individually or in a money caving cat

14595	1967-68	5 piece	109.99 se
Individua	l Compone	ents	
1993413	1967-68	switch	57.99 ea
14584	1967-68	mount bracket	20.99 ea
14585	1967-68	heat shield	10.99 ea
14586	1967-68	actuating rod	19.99 ea
14587	1967-68	metal harness strap	11.99 ea



cot

set



#### 1970-81 Neutral Safety Switch Pivot

Pivot bracket to mount the neutral safety switch on 1970-81 Camaro models. Attaches near the pedal assembly to secure the neutral safety switch in place. Works with 3-speed M15, M63, and 4-speed M20/ M21 transmissions.

3961589	1970-81	49.99	SC
0			



#### Neutral Safety/Back-Up Switch Relocation Set

On 1973-81 Camaro, the neutral safety back-up switch was originally mounted to the steering column and controlled by a rod from the transmission instead of the floor shifter. Installation of headers and overdrive transmissions often leads to malfunctioning reverse lamps and even accidental starting of the engine with the transmission in gear. With these relocation sets the switch can be moved to the floor shifter, resolving these issues. ortant: \*For correct operation shifter must be

SW652 SW653*	TH350/TH400all o.d. transmissions	64.99 94.99



## 1970-78 Neutral Safety Switch Harness

Correct replacement neutral safety switch harness for use with all 1970-78 manual transmission Camaro models CA01608 1970-73 MT dash to clutch 18.99 ea CA66363 1976-78 23 99 ca

#### 1969-02 Back-Un Lamp Switch Mounted on the driver side of the transmission, the

back-up lamp switch is an open switch that prevents voltage from being applied to the back-up lamps until the vehicle is put in reverse. Putting the vehicle in reverse closes the contact and applies power to the rear back-up lamps. Fits 1969-02 Camaro models. All switches listed below are for use on manual transmission models.

Note: Option codes can be found on your Camaro's	
identification label located in the center console glo	we box.
Reproduction	

3943657	1969-81		
DR412	1982-84	11.99	ea
DR408	1984-02	11.99	ea
Genuine C	iM		
G6770	1982-84	15.99	ea
G6771	1984-02	30.99	ea
			_



#### 1967-68 Back-Un Switch Mounting Set

This is a reproduction back-up lamp switch mounting set for 1967-68 models equipped with a Muncie 4-speed transmission. CA39504 1967-68 Muncie 4-speed .... 44.99 set

#### Neutral Safety/Back-Up Lamp Set This set is engineered to perform as a neutral safety

1987-02 manual trans....

switch or a back-up lamp switch by using 1 of 2 trigger levers included. Fits GM Turbo 350 and 400 transmissions as well as the 700R4. 49.99 set 80175

#### 1967 Neutral Safety Switch Actuator

This reproduction actuator mount the shifter and will replace the original one for 1967 Camaro models with T-handle console shift and automatic transmissions \$635 1967







#### **Cigarette Lighters**



#### 12 Volt Auxiliary Power Outlet

Add an additional 12 Volt power outlet to your vehicle with a universal fit power outlet assembly with cover. This dependable source of 12V power, powers cell phone, radar detectors, spotlights and other 12 Volt powered accessories. The plastic cover prevents dirt and moisture from entering the socket.

154691 12 Volt 6 99 69



#### 1971-02 Casco Lighter Assemblies 🔥

Our reproduction Casco lighter assembly includes almost everything you will need to restore your Casco style lighter, except the knob. Select from 1" style element which generally installs in the dash, or the shorter 7/8" style element which is typically used in an ashtray or other location where space is a concern. Just unscrew your original knob from your original lighter, and twist it into place on your new assembly for an easy installation.

te: Must re-use your original knob

Casco 7/8" ...... 17.99 set 11516142 1971-80 3986869 1982-02 Casco 1" ...... 17.99 set



#### 1967-89 Camaro Cigarette Lighter Sets

Reproduction of the Rochester cigarette lighter sets including the correct lighter, housing, and retainer for

various Camaro models. 881417 1967-68 ... 50 00 set 881416 1969... 61 99 set 881412 1971-78 74.99 set 881413 1978-81 76.99 set 881414 1982-89 79.99 set



CONSOLE

d

DABH

m



#### 1967-69 Rochester Cigarette Lighter 🔥 Reproduction type chrome lighter for 1967-69 Camaro

mode	ls. Include	s the eleme	ent and knob.		
			d C647002 ret	ainer may	be
necess	ary to comp	lete the light	ter assembly.		
70318	384 196	57-68 R	ochester	23.99	ca
70276	525 196	59 R	ochester	25 99	ca



#### 1970-81 Rochester Cigarette Lighters

Return the functionality of your vehicles cigarette lighter back to factory specs. We offer three 1970-81 style knob designs for Rochester lighter systems. 7028146 1971-78 with cigarette icon., 34.99 ea 7029278 1970-78 with chrome ring .... 34.99 ea 14960 1978-81 stainless accent 36 99 ca



#### 1982-92 Rochester Cigarette Lighter

Reproduction cigarette lighter designed for various 1982-92 Camaro models. Includes the heating element

10098779	1990-92	Rochester 29.95	
10098779	1986	Rochester 29.95	ca
12368373	1982-89	Rochester 39.99	
and correct l	knob.		



#### 1984-02 Casco Cigarette Lighter Replace your lost or damaged Casco cigarette lighter

with this Genuine GM replacement lighter. Lighter includes both the knob and a Casco 78 element. G7635 1984-86 Casco..... 13.99 ca G4396 1993 5.99 ca G7635 1994-03 Casco 13 99 es









#### 1967-82 Lighter Heating Elements 🛕

Replace the heating element on your cigarette lighter to repair an inoperative or worn lighter assembly. We offer your choice of Rochester or Casco style elements to repair most applications

Rochester	Style			
7026520	1967-82	all	12.99	ea
Casco Sty	le			
78	1967-82	7/8"	9.99	ea
72	1967-82	1"	9.99	ca



#### 1967-91 Rochester Lighter Retainer 🗥

WARNING: Cancer and Reproductive Harm-www.P65Warnings.ca.gov

Correct replacement lighter housing assembly for all 1967-91 Rochester style lighter assemblies. This housing will replace the original exactly. 7002184 1967-70 .... 11.99 ea 17062404 1971-91 22.99 ca

#### 1999-02 Lighter Retainer 944 Genuine GM cigarette lighter dash retainer for 1999-02 Camaro models. Produced in injection molded plastic, each retainer will replace the broken

or damaged factory retainer. 1999-02 lighter retainer . G4436





9.99 ea

#### 1967-81 Rochester Lighter Housing 🔥

If your lighter isn't working, it may be your housing assembly. These replacement lighter housings will fit 1967-81 passenger cars with Casco lighters.

028056	1970-81	Rochester	24.99 ea	
Blade Type 1027910 1028145	1967-69	Rochester	29.99 ea	





7027910

#### 1970-78 Casco Tall Replacement Lighters

Restore the functionality of your vehicle's cigarette lighter. These lighters have a molded rubber knob that features the taller height that is required for most dash installs or for applications where clearance is not a concern. 1970-78 style knob features Casco element. Casco Style with 1" Element

1970-78 with cigarette icon 22.99 ea 3986889 1970-78 with chrome ring .. 22.99 ea









## 1967-82 Short Knob Replacement Lighters

Restore the functionality of your vehicle's cigarette lighter. We offer several GM knob designs for Casco or Rochester lighter systems. These lighters feature the shorter height that is required for many console, rear seat armrest, or in ashtray applications. Casco Style with 7/8" Element

14078903 black metal with cig. icon 39.99 ea G7635 black plastic with cig. icon 13.99 ea Rochester Style with Element chrome 9/16" die-cast knob., 29.99 ea 7021685

#### 1967-68 Camaro Dash Ashtrav

Reproduction dash ashtray for 1968 Camaro models. Manufactured for a perfect fit and are cosmetically correct with a factory smooth finish. Available for standard interiors with a black faceplate or for deluxe interiors with walnut woodgrain finish. The housing/ mount to dash bracket is not included.

Note: Walnut colors vary depending on the manufacturer.

Matching co	lors are no	t guaranteed.	
3891667	1967	black	
3927460	1968	black	49.99 ca
3921861	1968	walnut woodgrain	64 99 ca

#### 1967-68 Dash Ashtrav Housing

Reproduction of the 1967-68 instrument panel ashtray mounting bracket. This unit mounts into the dash board using 3 mounting screws (not included) and will

allow correct installation of the dash ashtray 3891674 1967-68

ashtray housing ... 23.99 ea



#### 1969 Dash Ashtrav Assembly OER® reproduction dash ashtray assemblies for 1969

Camaro models with standard or deluxe interior. The ashtray door for standard interiors come in black primer and may be painted as required. The ashtray door for deluxe interior models feature a laminated Cherrywood face panel to match the original dash panel and glove box door. Ashtray receiver sold separately.

3903143	1909	receiver only	24.99	_
3965143W 3965143	1969 1969	cherrywood receiver only	69.99	ea
3965143A	1969	black		





#### 1967-69 Console Ashtray Inserts

Correct as of the con factory con	sole for	t inserts 1967-69	into Cam	the aro	rear mode	sec ls v	tion vith
3893868	1967				- 1	2.99	ca

#### Ashtrays



#### 1967-74 Rear Ouarter Ashtrav Insert

Reproduction ashtray receiver for 1967-74 rear quarter side panel ashtrays. This ashtray was only found on models with deluxe interiors or convertible models. The standard interior did not include a rear armrest assembly. 2 required.

K1103 1967 3-1/16" x 1-1/2" x 1-3/4" 12.99 ea K1104 1968-74 2-1/8" x 1" x 1-1/2" ...... 14.99 ca



#### 1967-76 Rear Quarter Ashtray

K4171

Reproduction rear quarter side ashtray assemblies for 1967-74 Camaro models include the chrome ashtray. insert and lid. Smooth design was original for 1968-69 models with deluxe interior and convertible models. Manufactured with or without the original rib design on the lid.

Note: \*Reproduction of service replacement.

	1300	oed Design	
8801663	1967	4" x 2-1/2"	44.99 ca
8795489	1968-74	3-18" x 2"	34.99 ea
	Smo	oth Design	
Genuine (	GM Satin F	inish	
G7663	1968-74	3-1/8" x 2"	105.99 ea
Reproduc	tion Chrom	e Finish	
K813	1968-74	3-1/8" x 2"	34.99 ca
K4171*	1967-76	4" x 2-1/2"	34.99 ca
			لنكالا ا
		A DESCRIPTION	



## 1982-02 Front Console Ashtray Insert

	lacement ashtray for 1982-0	
	reproduction will replace the or	
	ay. Replace the original burned of	
10089402	1982-92	
10211290	1991-02	20.99 ea



#### 1982-92 Black Rear Console Ashtrav

Consists of the ashtray receiver and housing. For the rear console area 14069107 1982-92 standard interior 29 99 ea



#### 1967 Ashtray Lamp Harness Correct replacement ashtray light for 1967 Camaro

models. The light will replace damaged or missing wiring which will allow your ashtray lamps to

CA35125 1967 wire & light socket .. 16.99 ea



#### 1973-79 Ashtray Lamp Socket Includes the correct lamp socket with cable. The cable

may need to be trimmed to size for the correct application. G6764 1973-79... 55.99 ea



#### 1967-70 Ashtrav Lamp Bulb

Light the way to your ashtray. Simply replace your burned out original with this quality replacement bulb. 1967-70 ...



## 1997-02 Ashtrav Cover Stonner

This is a correct reproduction console door and console ashtray cover bumper for 1997-02 Camaro models. Sold individually, use as required. 17997865 1997-02 2 required ... 3.99 ea



## 1967-81 Fiber Optic Ashtrav Socket 🥕

OER® reproduction fiber optic ashtray lamp socket for 1967-81 Camaro models. 6288601 1967-81. 14.99 ea

## A Welcome Addition to your Cockpit!

The Plug-N-Chug dashboard drink holder installs in seconds by sliding your ashtray out and sliding the Plug-N-Chug in, Installs with absolutely no modifications to your vehicle. During the show, simply unplug the drink holder and plug the original ashtray back in its place for an original

interior appearance. Upholstered in automotive grade vinyl. Available in assorted colors. HH1003 1967-68 Plug-N-Chug .....

1969

HH1004

CONSOLE COMPONENTS











## COMPONENTS CONSOLE ď

m

### Glove Box Components



#### 1967-68 Glove Box Door

OER® reproduction glove box door for 1967-68 Camaro models. The glove box door for is correct for 1967 models. Emblem mounting holes must be drilled for 1968 models.

1967-68 black.



Excellent reproduction of the original glove box emblem originally installed on all 1968 Camaro

models. Manufactured in zinc die-cast metal replicating the original in appearance, quality, and design. Features correctly painted black and white coloration with chrome accents. Mounts directly on glove box door.
Retainers for installation not included. Must use preexisting hardware to mount 3021874 1968 ... 19.99 ca



#### 1967-68 Glove Box Hinge

Reproduction glove box door hinge for Camaro models. Manufactured with correct gauge steel and includes mounting screws. 1967-68 A9100210 hinge w/screws.. 21.99 ea 1967-68 A9100211 screws only..... 2.99 pr





1969 Camaro Glove Box Door OER® has reproduced the original glove box door for 1969 Camaro models with either standard or deluxe interiors. The glove box door for standard interiors is

glove box	door for ned face	inted as necessary or de deluxe interior models panel to match the dash	features a
3939659	1969	standard black	69.99 ea



#### 1970-81 Glove Rox Door

OER® glove box doors are available. 2nd generation models had 2 different lettering styles. 3999446 1970-77 script logo ...... 89.99 ea 14003615 1978-81 block logo ...... 89.99 ea



#### 1972-81 Inner Glove Box Door

OER® reproduction of the inner glove box door for all 1972-81 Camaro models. This inner piece attaches to the actual glove box door with 8 screws (included) and will replace a cracked or broken piece. Note: Will fit and function on 1970-71 models although not

cosmetically correct 3999447 1972-81 29.99 ca



#### 1967-81 Inner Glove Rox

Reproduction glove boxes featuring the correct style staples. These glove boxes are produced with OEM quality materials, 1967-68 models include inner flocking for an authentic appearance. 1969-81 glove boxes did not feature flocking. 1970-81 glove boxes require assembly

	Inner Glov		
		without AC	
		with AC	
	1969		
CA104	1969	without AC	19.99 e
Non-Assen	nbled Glove	Boxes	
G7573	1970-81	without AC	19.99 c
G7572	1970-81	with AC	19.99 e



#### 1967-81 Inner Glove Box and Lock Kits These glove box and lock kits are of the correct

configuration and are designed for an original appearance and fit. 1967-68 glove boxes include the correct flocking. 1969 glove boxes include the correct attachment U-clips. 1970-81 glove boxes require assembly. Includes glove box and lock cylinder assembly that must be coded to existing key.

R5038	1967-68	without AC	39.99 kit
R5039	1967-68	with AC	39.99 kit
R5040	1969	without AC	31.99 kit
R5041	1969	with AC	31.99 kit
R5042	1970-81	without AC	29.99 kit
R5043	1970-81	with AC	29 99 kit



#### 1982-92 Rear Storage Box Insert 🔥

Reproduction inner storage box insert that installs in the rear LH corner of the hatch area. Each storage box insert will replace the original and install correctly. 1982-92 rear storage insert., 16.99 ea



## 1967-69 Glove Rox Screw Set

Includes all correct screws needed to replace your glove box. K553 1967-69 7 piece .....



#### 1970-81 Glove Box Support Strap 🛕

Reproduction glove box support strap for all 1970-81 Camaro models. This steel strap secures the glove box to the dash. One required 3075885 1970-81.....



#### 1972-81 Glove Rox Door Stonner Bracket

Correct bracket for 1972-81 dash glove boxes. Keeps glove box door level when open. 3994597 1972-81 bracket ..



#### 1967-68 Glove Box Catch Plate

A frequently damaged piece attached to the upper glove box area is now available as a reproduction. Burr-free

blanking and exact stamping combined with bright zincplating makes this a reproduction superior to original! 1967-68

### Glove Box Components



#### 1969-81 Glove Rox Striker

This is a reproduction glove box striker for 1969-81 Camaro models. This mounts to the dash in the glove

	e your original hardware and and function.	renew	the
3984446	1969	8.99	ca
3075830	1970-81	0.00	an



#### 1967-81 Glove Box Door Arm Bumper

Reproduction glove box door arm bumper. This bumper was installed on the glove box door arm on 1967-81 models to prevent rattling. Manufactured from rubber as original. One required per vehicle. 1566307 1067 60

3820023	1970-81	5.99 ea	



#### Glove Box Clin This OER® reproduction stamped metal clip attaches

the inner glove box liner to the dash in various GM models K1101 99 00 R5432 10 piece. 8 99 set



#### Comes complete with hooks, casing, and mechanism

TK127		case and hooks only	15.99 ca
TK118A		OE style key	21.99 ca
TK118B	1968	OE style key	21.99 ca
TK118	1967-68	later style oval key	17.99 ca
TK119		later style key	15.99 ca
3957092		OER® without keys	29.99 ca
TK1029	1970-81	with keys	16.99 ca
TK322	1995-01	coded cyl/key, w/o case	22.99 ea

## 1970-78 Glove Box Lock Cylinder (Uncoded)

Replace your worn out glove box lock cylinder with this ready fit reproduction. Cylinder is uncoded so

that you r		ocksmith code them for	use with
TK616	1970-74	cylinder only	
TK616	1976		9.99 ca
TK616	1978	cylinder only	9.99 ca



#### 1967-69 Glove Box Door Stonner

Rubber stoppers used for dash glove box door. A4250 1967-69 door stopper .. 2.99 pr



#### 1967-80 Glove Box Lamp Bulb

Choose the correct bulb for your year and model. Each bulb is the correct application for the years listed.

		j
1891	1980	1.99 ea
1893	1978-79	
1895	1977	
1893	1975-76	
1895	1974	
194	1972-73	
1895	1967-71	



#### 1967-81 Glove Box Lamp Replace your original glove box lamp with this correct

service replacement for 1967-81 Camaro models. Features correct orange color coated wire, lamp, socket, housing, and switch. Includes short red lead for early applications that require short lead with male spade along with instructions for installation. Switch, Socket, Bulb, and Harness

1967-81... CX2043 17 99 ca



#### 1970-81 Glove Box Lamp Extension Harness

for 1970-81 Camaro models are used in conjunction with the glove box lamps for a complete replacement.						
CA01594	1970-79	without AC				
CA01725	1970-79	with AC	17.99 ca			
CA05717	1980-81	with dush clock	34 99 69			



#### Under Dash Courtesy Lamo

Set positions two lamps under corners of the dashboard. Controlled by turning the headlight switch knob and/ or door jamb switches. Special sockets/brackets and bulbs included

TF900631 52 99 set





#### Courtesy Lamp Set

30703 set includes: GM door switches, wires, and lamp sockets to install courtesy lamps inside your vehicle. 30704 set includes: wires and lamp sockets to install courtesy lamps inside your vehicle. 30703

with GM style door switches..... 23.99 set universal without door switches 20.99 set 30704



CA86237

#### 1967-79 Courtesy Lamp Harness

Reproduction under dash courtesy lamp harnesses for

1967-79 m	odels.		
CA72725	1967	convertible	36.99 ea
CA72087	1967-68	coupe	33.99 ea
CA86237	1968	convertible	
CA91554	1969	courtesy lights	33.99 ea
CA01542	1970-72	courtesy lights	
CA48277	1973-79	courtesy lights	40.99 ea









DASH & CONSOLE

COMPONENTS

ω

## COMPONENTS ď DABH

m

#### teering Column Components



#### 1967-69 Tilt Steering Column

Brand new, premium tilt steering columns that include all levers and knobs and are completely wired for self-canceling turn signals, 4 way flashers, and horn. A neutral safety switch is included with all columnshift columns. The correct wiring adapter to plug into your Camaro's stock wiring harness is included when required. For 1967-68 models the original under dash mounting hardware and floor mount can be used. 1969 models require a new rag joint, offered separately. A stock steering wheel from 1969 or newer GM vehicles bolt directly to the column. Most aftermarket wheels will attach with an adapter. Available in paintable steel, chrome steel polished or brushed billet aluminum

		nout Ignition Swite	h in Column
SC1268	1967-68	paintable steel	482.99 ca
SC1268C	1967-68	chromed steel	660.99 ca
SC1268B	1967-68	black steel	633.99 ca
SC1768B	1967-68	brushed alum	915.99 ca
SC1768P	1967-68	polished alum	915.99 ca

	MT/AT	with Ignition Switch	i in Column		
SC1261	1969	paintable steel	923.99 ca		
SC1261C	1969	chromed steel	1111.99 ca		
SC1261B	1969	black steel	1079.99 ca		
Column Shift AT without Ignition Switch in Column					

Column Shift AT without Ignition	
	steel 776.99 ea
SC1468C 1967-68 chromed:	steel 1051.99 ea
SC1468B 1967-68 black stee	
SC1568B 1967-68 brushed a	
SC1568P 1967-68 polished a	alum 1408.99 ea

Column Shift AT with Ignition Switch in Column SC1461 1969 paintable steel.. 1193.99 ea SC1461C 1969 chromed steel .. 1465.99 ea SC1461B 1969 black steel 1425 99 ca



#### 1970-75 Tilt Steering Column

This steering column is designed to replace the original without special brackets or modifications. It was designed with safety in mind and is capable of collapsing up to five inches to compensate for structural damage during an accident. Each column can be used with original 1970-75 steering wheels. They include a custom floor mount and features 8 position tilt, selfcanceling turn signals, 4 way flashers, turn signals, and tilt levers, and 1970-75 wiring plugs. Choose from paintable steel, chrome, or black powder coated finish. Made in USA.

Important: Designed for vehicles with floor shifters or manual transmissions. Columns do not have shift indicate for neutral safety switch provisions

Keyed Ignition Switch					
SC62086A	1970-75	paintable steel	1043.99 ea		
SC62086C			1202.99 ea		
SC62086B	1970-75	black pdr coated	1206 99 ea		



#### 1967-75 Aluminum Steering Column 🔥

Pro-Lite lightweight aluminum steering column built to fit the 1967-75 Camaro. At under 6 lbs, the Pro-Lite still packs all the features of a standard column including self-canceling turn signals, 4 way flashers, horn wiring, 3-7/8" wiring plug, and a 1" 48 lower shaft. It also collapses a full five inches for enhanced driver safety and is designed to work with most quick release steering wheel hubs. Installs easily using your original

dash mount and ididit's plug-in wiring connectors. SC680056 1967-68 matte blk microtex.. 538.99 ea SC790056 1969 matte blk microtex.. 538.99 ea SC860056 1970-75 matte blk microtex.. 541.99 ea

#### IDIDIT SC1003



#### 1970-75 Steering Column Installation Sets

If your original steering column components are missing or broken, these sets will allow you to properly install your ididit steering column. Each set includes a collapsible intermediate shaft for safety, a U-joint to connect the shaft to the column and a rag joint to connect them to the steering box. Made in USA. Note: Intended for use with factory steering boxes.

SC1092 1970-75 manual steering.. 383.99 set SC1093 1970-75 power steering ... 378.99 set



## Tilt Column Universal Joint

These universal joints are used for installation of ididit tilt steering columns when an adjustment of geometry is necessary. SC1017

3/4"-36 spline x 3/4" DD ..... 79.99 ea



#### Steering Column Cable Shift Control Set

These shift cable sets come complete with the shift cable, the cable bracket, the transmission bracket, all necessary hardware, and instructions for GM models. Requires 3" of clearance between firewall and lower shift lever with TH350/TH400/700R4/TH200/200-4R/4L60 and 4L60E tranmissions (will not work with early Powerglide or 4L80).

2" Column SC1065 SC1072	GM columnididit column	187.99 154.99	se
2-1/4" Colu SC1073	mn ididit column	154.99	se

#### Column Shift Indicator Sets

The aluminum indicator

housing attaches with just two screws. Sets include: the indicator lens, the lens housing, and matching pointer. Choose from, chrome, black powder coated, brushed, or

olished finis	4		
C1051A		chrome	
C1080	3-speed	black	
C1081	3-speed	brushed	
C1082	3-speed	polished	
C1053A	4-speed	chrome	
C1083	4-speed	black	
C1084	4-speed	brushed	
C1085	4-speed	polished	69.99 set

IDIDIT

SC1001

#### Tilt Column Rag Joints 🔀 🖂 🖂

To complete your column installation you should also replace your Camaro's rag joint. When installing an ididit column in your car, you must use one of the applications below to match the column output shaft. Available for mai Ma

manuai ai	A		
Manual S	<u> </u>		
SC1001	1967-68	1"-48 x 3/4"-30	
SC1002	1967-68	1"-48 x 3/4"-36	
SC1010	1969	3/4"-36 x 3/4"-30	
SC1011	1969	3/4"-36 x 3/4"-36	105.99 ea
Power Ste	erina Roy		

#### 1967-68 1"-48 x 13/16"-36 105.99 ea SC1003 SC1012 3/4"-36 x 13/16"-36 105.99 ea

#### 1955-68 Steering Wheel Adapter Set 🔀 🖂 🖂 The ididit steering wheel adapter set is needed

when installing a pre-1969 steering wheel to an ididit steering column. Set includes the necessary items for the horn to function properly and an aluminum ring used to fill the gap between the steering wheel

and the column. Some modification required. 2612100040 1955-68 .... .... 35.99 set IDIDIT







#### Tilt Column Steering Wheel Adapter 🔥

These ididit steering wheel adapters allow you to bolt most aftermarket wheels to your new tilt column. They feature close tolerances and virtually no gap between

		iii. Avaiiabie iii 5,	5, 6, and 9
bolt config	urations.		
		- Mullins, Pete & ,	
SC2931B	brushed	with horn cap	141.99 ea
SC2931P	polished	with horn cap	141.99 ea
SC2931C	chrome	with horn cap	201.99 ea
		- Grant, Wheel Sh	
SC2831B	brushed		90.99 ea
SC2831P	polished		90.99 ea
SC2831C	chrome		149 99 ca

SC2851P	ponsnea		90.99		
SC2831C	chrome		149.99	ca	
		Grant Style			
SC2731B	brushed		90.99		
SC2731P	polished		90.99	ea	
SC2731C	chrome		146.99	ea	
		Lecarra Style			
SC2231B	brushed		90.99		
SC2231P	polished		90.99	ea	

SC2231C chrome 9 Bolt Configuration - Grant, Boyd, Budnik, Etc. brushed with horn button SC2131B SC2131P polished with horn button 92.99 ea SC2131C chrome with horn button 149 99 ea

# DASH & CONSOLE COMPONENTS

ω

#### Steering Components





#### 1967-81 Camaro Steering Column 🔥

Direct fit tilt steering columns with an original look for 1967-81 Camaro models. Made with 2" stainless steel tubing and are designed to fit the original dash mounts. Each column includes a billet dress-up kit (tilt/turn signal levers and hazard knob), GM wiring (4-1/4" connector) and an all new canceling cam. 1969-81 columns include keyed ignition switch. Your choice of paintable mill

finish, black p	owder coats	ed, or polished. N	lade in USA
1" 48-Spline	Shaft		
FR21019A	1967-68	mill finish	689.99 c
FR21019B	1967-68	black	833.99 e
FR21019C	1967-68	polished	833.99 e
FR30009A	1969-81	mill finish	800.99 e
FR30009B	1969-81	black	930.99 e
FR30009C	1969-81	polished	1052.99 e
1" DD Shafi			
FR21020A	1967-68	mill finish	576.99 e
FR21020B	1967-68	black	732.99 e
FR21020C	1967-68	polished	724.99 e







816.99 ea

928.99 ea

1081.99 ca



FR30102R - black

#### 1969-81 Tilt Steering Column

Tilt steering columns feature all-new components including a one piece cast upper housing design with a keyed GM ignition that has the standard GM plug. The ignition switch is located in the 3 o'clock position for added comfort and convenience. These columns are manufactured using 2" stainless steel tubing and a high strength, all steel shaft with Teflon coated bearings. They include the tilt and turn signal levers and hazard knob. The shift lever with the shift indicator are included on column shift applications. Three finishes to choose from! Columns are 33" long, with 1"-48 spline shaft and are a direct fit for 1969-81 Camaros or a column 33" long with a 1"-DD shaft for rack and pinion steering. A stock GM steering wheel from a 1969 and newer GM passenger car will bolt to these steering columns. rtant: Reuse of original column to dash clamp is

required for installation, with some modification necessary or use part #FR20300 column strap clamp if you want to save your old column. If you do not want to do that you may use FR20114K and not use the OEM mounting. Floor Shift

1" DD Shaft		
FR30001	paintable	787.99 ea
FR30001B	black powder coated	940.99 ea
FR30001S	polished	971.99 ea
1" - 48 Spline	Shaft	
FR30002	paintable	787.99 ea
FR30002B	black powder coated	940.99 ea
FR30002S	polished	1069.99 ea
	Column Shift	
1" DD Shaft		
FR30101	paintable	966.99 ea
FR30101 FR30101B	paintableblack powder coated	1062.99 ea
FR30101	paintable	1062.99 ea
FR30101 FR30101B FR30101S 1" - 48 Spline	paintable	1062.99 ea 1238.99 ea
FR30101 FR30101B FR30101S 1" - 48 Spline FR30102	paintableblack powder coatedpolished	1062.99 ea 1238.99 ea 944.99 ea
FR30101 FR30101B FR30101S 1" - 48 Spline	paintable	1062.99 ea 1238.99 ea



## 1969-81 Steering Column Strap Clamp

The steering column strap clamp is used to fit OEM mount features rubber mount for vibration absorption. FR20300 1969-81 83 99 ca



The slip shaft is a cut-to-fit design to allow three inches of movement eliminating binding caused by body flex Includes a 30 inch 1" DD shaft (which can be cut to

size) and a protective bellows. Note: Requires universal joints to be ordered separately. 450036 30" x 1" DD 78 99 ca



#### Rillet U-Joints

These billet U-joints are CNC-machined from aircraft steel to precision tolerances. Features sealed needle bearings for longer wear and electroless nickel-plated for corrosion resistance Note: \*Universal fit

1"DD v 3/4"DD FR1717DD U-joint 1"DD x 13/16"DD FR1758 U-joint 105.99 ca 13/16" -36 x 1" - 48 Spline







#### 1967-81 Column Floor Mount This swivel floor mount makes installing a Flaming

River tilt column in vour classic 1967-81 Camaro simple. The machined aluminum ball swivels to allow you to easily position the column at virtually any angle. Features a polished aluminum finish with satin back plate.



#### 1970-81 Steering Column Seal

Reproduction steering column seal for 1970-81 Camaro models. This piece is manufactured out of rubber foam and is installed between the steering column retainer and the firewall 152758



#### **Key Column Wiring Adapter**

The key column wiring adapter is designed to adapt your wiring harness to a Flaming River ignition style column. Non-original column switch.

Important: Not necessary if your previous column had an ionition switch FR20118 31 99 ca



#### 1969-81 Camaro Steering Column/Pigtail Set

Includes: 2 keyed column ignition switch pigtails, 1 turn signal pigtail with 2 connectors, and 1 dimmer switch pigtail. 12" pigtails include proper crimps installed on factory connectors for an OE appearance and GM color coded, industry certified high temp wiring rated at 600 Volts. Ready to plug-in and splice to your existing harness or to use as a starting point to building your own. Easy-to-follow instructions included. 1969-81 42.99 set





#### 1967 Column Shift Indicator Lens

This is a column shift indicator lens for 1967 Camaro that was originally equipped with a Powerglide transmission. This clear plastic lens is precision laser cut with white painted letters. TITLES TIL 100 T

		3-speed auto	25.99	ea
700R or 2				
S139	1967	overdrive	23.99	ea











## Steering Column Components



#### 1982-89 Lock Housing Cover

Correct steering column lock housing which installs in the steering column. Includes provisions for the ignition lock assembly. For Camaro models equipped with tilt steering columns.

G8078	1982-86	with tilt wheel	146.99 ea
G8075	1982-89	manual trans	204 99 ca



COMPONENTS

CONSOLE

ď



#### 1976-93 I ock Plate Cover

Reproduction of the steering column lock plate cover for 1976-81 GM models without tilt wheel and 1982-93 all GM models.

T70428 1976-93 . 2.99 ca



qm

#### 1969 Column Lock Plate Retainer 🔥

GM replacement steering column lock plate retainer for 1969 Camaro models. This piece is a round wire retainer that holds the lock plate in position. For vehicles with or without tilt





#### 1967-69 Steerina Column Wedae 🔥

Reproduction of steering column wedge shim for Camaro models. Shim is made from steel as original. A9100212 1967-69... 10 00 ca



#### 1967-78 Steering Column Shaft Sphere

Reproduction of the original steering column shaft spheres designed for 1967-78 Camaro models. This sphere set consists of two column shaft steering spheres and spring. 26057095 1967-70 ... 12.99 set all with tilt ... 26057095 1971-78 with AT and tilt .. 12.99 set

#### 1967-81 Steering Column Lock Shoe Spring Reproduction steering

column spring for the lock shoe return assembly. 7804912 1967-81 9 99 ca



#### 1976-02 Tilt Steering Rack Set

OER® Authorized reproduction rack and sector gear set is manufactured with durable teeth to prevent gears from slipping. This set helps when the vehicle is parked, the gears lock the steering wheel in place, preventing it from being turned without the ignition key.

T70429 1976-02





#### 1969-02 Lower Steering Shaft Bearing Set

Lower steering shaft bearing set for 1969-02 Camaro models. This set uses a sealed ball bearing to prevent steering column play caused when the rubber slip-on seals of the original design wear out over time. Can be installed with the removal of the lower steering shaft without removing the main steering column. Includes: the ball bearing, adapter, retainer, and clip.

Shaft Bear	ing Set		
A8100507	1969-02		49.99
Individual	Bearing		
G6536	1969-75	with tilt wheel	83.99





#### 1967-69 Steering Column Rubber Boot

Reproduction boot that slides over the steering column at the base of the floor. This rubber part is commonly cracked or melted from brake fluid exposure. Replacing your boot will help keep fluids from entering through

Note: Installation requires removal of steering column. 7805550 1967-69 ..... 15 99 es

the firewall area



#### 1967-68 Steering Column Support Rods Reproduction steering column support rods for 1967-68

Camaro models, Manufactured in steel with the correct contours and finished with black EDP. A9100217 1967-68 20 00 set



#### 1967-69 Steering Column Bracket 🔔

Reproduction of the steering column dash bracke 1967-69 Camaro models. Used to mount the stee				
column to the brace under the dashboard.				
14928	1967-68	69.99 ea		
14744	1969	69.99 ea		



#### 1967-69 Steering Column Clamp Plate

Reproduction steering column to floor cover and gasket for 1967-69 Camaro models. This clamp mounts the steering column underneath the dash board. 3899848 1967-68.....





SC1062

1969...

14929



44.99 ca

#### Universal Cruise Control Units

Cruise control units to upgrade your driving experience. Available for both computerized and non-computerized engines. For computerized engines, this Rostra unit gathers information from you vehicle's computer, so no external sensors are required. Adjustable for 2000, 4000, or 8000 pulses per mile. For non-computer engines, this Rostra electric servo unit uses solid state electronics for accuracy and reliability. Servo and control units are small enough to fit under any dash. Includes pulse generator and either a black column mounted handle or black dash mounted control.

Cruise Control Units with Column Mounted Control with electronic speedo ... 308.99 set with cable driven speedo 356.99 set SC1059 SC1060 Cruise Control Units with Dash Mounted Control CRS20002 with cable driven speedo 356.99 set with electronic speedo .... 308.99 set CRS30002

Optional Acc		
SC1061	polished handle cover	40.99 ea
SC1062	brushed handle cover	40.99 ea
DD100101	dash mount cc switch	61.99 ea

## **Turn Signal Components**

#### 1982-92 Dimmer Switch Actuator

Reproduction dimmer switch actuator for various 1982-92 Camaro models. This piece fits inside the column and is manufactured out of plastic as original





#### Billet Steering Column Lever Set

Billet steering column lever set from Ringbrothers to fit early GM steering columns and aftermarket ididit and Flaming River columns. Machined from 6061-T6 aluminum and are available in either a natural aluminum or a black anodized finish.

A9100291 A9100292	naturalblack	
		Odi
-	3898283	
	30,0203	-40
and the same	3921449	
-		
	3832567	
-	459011	

## 1967-78 Tilt Wheel Release Lever 🔥

3898283	1967	19.99 ea
3921449	1968-70	19.99 ea
3832567	1967-70	14.99 ea
459011	1976-78	19.99 ea



#### 1967-79 Turn Signal Lever

Correct reproduction turn signal lever for 1967-79 Camaro models with or without the tilt wheel option.

Note: Without	cruise control.	
3909580	1967	16.99 ea
3961517	1968-70	15.99 ea
14005066	1971-79	10 00 00

#### Custom Turn Signal Lever

This custom turn signal lever gives your interior a cool, custom look. It has a sleek tapered design with a beautiful polished finish and is manufactured using high-quality stainless steel.

Note: This lever is the turn signal lever for models without tilt steering wheel only



## 1967-74 Turn Signal Lever Knob

Correct reproduction turn signal lever knob for 1967-74 models. Each knob is configured and manufactured exactly as original

KW216 1967 black 8 99 ca KW217 1968-74 black 8.99 ca



## 1982-02 Combination Switches

Reproduction of the original combination turn signal lever and wiper switch for 1982-02 Camaro models. Each combination switch comes in your choice of black or chrome, as original. Various switches are available to fit a wide variety of GM optional equipment. With Cruise Control

25075752 25031456		black chrome	
	Nithout C	ruise Control	
With Pulse	Wiper		
22510733	1984-02	black	12.99
22510144	1984-87	chrome	12.99
Without Pu	lse Wiper		
22510732	1982-89	black	22.99
			القالف



#### 1967-86 Turn Signal Cancelling Cam 🔥 Reproduction turn signal cancelling cams for the

1967-86 Camaro model years listed.					
399294	1967-68 1969-81	with tilt			
7812211 7812210	1969-86	with tilt	8.99 ca 13.99 ca		





#### 1967-92 Turn Signal Cam Activator 🔥

SM15	1967-68	with tilt wheel	10.99	ea
SM17	1967-68	without tilt wheel	9.99	ea
SM18	1969-83		5.99	ea
SM18	1984-86	without Berlinetta	5.99	ea
SM18	1987-92	all	5.99	ea





#### 1967-02 Turn Signal Switch

Reproduction or ACDelco replacement turn signal switch for 1967-02 Camaro models Note: SM211 switch may be used with 8 peg connector by removing column shift bulb, retainer, and wire. SM235 is

or Berlinetta with column mounted turn signal switch.							
Reproduction							
M211	1967-68	9 pin plug – MT	44.99	ca			
M226	1967-68	8 peg plug - MT	109.99	ca			
698897	1967-68	8 peg plug - MT	44.99	ca			
SW327	1969-76		27.99	ca			
995963	1977-83		31.99	ea			
995963	1984-88	except Berlinetta	31.99	ea			
M235	1984-88	Berl. w/clmn switch	43.99				
995974	1989-90		34.99	ea			
M276	1991-02		44.99				
995963	1989-02	all w/10 terminal	31.99	ca			
	Replacem						
38067	1969-80	use w/G8080 adapter	52.99				
ายกยา	1060 90	adapter for GSO67	60.00	an			









#### 1969-88 Turn Signal Switch Connector Set This connector set includes the correct terminals and connectors for any 1969 or newer GM steering column. Includes both male and female 3-7/8" and

	1969-88	9.99 s
New!	/EID	mm



## 1967-02 Hazard Switch Knob

OER® hazard/emergency flasher knobs for various 1967-02 Camaro models, 1967-70 models are diecast and chrome-plated as original. 1971-02 models are injection molded ABS plastic and feature white painted details as original.

	396256	1967		12.99 ca	
	398165	1968-70		10.99 ea	
	411525	1971-77		6.99 ea	
	748770	1978-02	spring button type	16.99 ea	














## **Custom Steering Wheels**





D



#### 1969-94 Leather 14" Steering Wheel Kits Replace the outdated, uncomfortable stock steering

wheel in your Camaro with a modern, padded leather grip steering wheel and a classic center spoke design! The 14" diameter wheel is easier to manage and provides your dash with a unique sporty look available in black, tan, gray or red. Kit includes everything you need to mount the wheel including, steering wheel, mounting hardware kit, chrome or brushed mounting hub, and choice of horn button and ring with either red/white/blue Bow Tie, blue/silver Bow Tie, black/ red Bow Tie, crossed flags or SS logo.

Note: Must specify logo suffix on steering wheel kit: A - red/white/blue Bow Tie, B - blue/silver Bow Tie, C - black/ red Bow Tie, D - cross flags, E - SS logo.

Daniel L. J. Carella White I

R304411	1969-94	black	260.99 kit
R304412	1969-94	tan	243.99 kit
R304413	1969-94	gray	243.99 kit
R304414	1969-94	red	231.99 kit
Chrome Sp.	oke Wheel		
R304511	1969-94	black	320.99 kit
R304512	1969-94	tan	
R304513	1969-94	gray	320.99 kit
R304514	1969-94	red	308 99 kit



## to have when replacing your OEM or

replacement any model	nt steering wheel. Can be used it s steering wheel. Allows easy r heel. Complete instructions incl	for almost emoval of
K212 X2291		19.99 set 22.99 set









## 1967-94 Leather 14" Steering Wheel

Each wheel features a thick padded leather grip for driving comfort and a classic center spoke design that is reminiscent of the optional sport wheels from muscle car era. The smaller 14" diameter wheel is easier to manage and provides your dash with a unique sporty look. Each steering wheel kit includes everything you need to mount the wheel. Includes: the steering wheel, mounting hardware kit, mounting hub, and your choice of a Bow Tie or crossed flags horn cap. Note: Must specify center type: A - brushed, B - chrome

Bow Tie Cap					
lack Wh	eel				
30511	1967-68		206.99 kit		
30521	1969-94	without tilt	245.99 kit		

Black Whee	21			
R30511	1967-68		206.99	kit
R30521	1969-94	without tilt	245.99	kit
R30531	1969-94	with tilt	245.99	kit
Grav Wheel	ı			
R30611	1967-68		206.99	kit
R30621	1969-94	without tilt	245.99	kit
R30631	1969-94	with tilt	245.99	kit
Red Wheel				
R30711	1967-68		206.99	kit
R30721	1969-94	without tilt	245.99	kit
R30731	1969-94	with tilt	245.99	kit
Tan Wheel				
R30811	1967-68		206.99	kit
R30821	1969-94	without tilt	245.99	kit
R30831	1969-94	with tilt	245.99	kit
	Cross	Flags Cap		
Black Whee				
R30512	1967-68		239.99	kit
R30522	1969-94	without tilt	259.99	kit
R30532	1969-94	with tilt	259.99	kit
Gray Wheel	ı			
	1967-68			
R30622	1060 04	without tilt	259 99	kit
R30632	1969-94	with tilt		
	R30511 R30521 Gray Whee R30631 R30631 R30621 R30631 R30731 R307721 R30721 R30731 R30831 R30831 R30831 R30831 Gray Wheel R30512 R30522 R30522 R30532 Gray Wheel	R3051   967-68 R3052   1969-94 R3053   1969-94 R3053   1969-94 R3051   1967-68 R3061   1967-68 R3061   1969-94 R30711   1967-68 R30711   1969-94 R30711   1969-94 R30711   1969-94 R30711   1969-94 R30711   1969-94 R30711   1969-94 R30811   1969-94 R30811   1967-68 R30821   1969-94 R30831   1969-94 R30832   1969-94	R30521   1969-94   withiut ill.	R30511   1967-68   206.99   245.98   245.99   245.99







#### 1967-94 Wood 14" Steering Wheel

Classic styling meets sports car design with these unique custom steering wheel kits. Wheels feature a contoured wood grip and a classic center spoke design that is reminiscent of the optional wood wheels from the late 1960's muscle car era. 14" diameter wheel kit includes: steering wheel, mounting hardware kit, mounting hub, and Bow Tie or cross flags horn cap.

Chrome Center				
	Iorn Cap			
R30111	1967-68			
30112	1969-94	with tilt	245.99	kit
R30113	1969-94	without tilt	245.99	kit
Cross Fla	gs Horn Car	,		
30114	1967-68		219.99	kit
30115	1969-94	with tilt	259.99	kit
R30116	1969-94	without tilt	259.99	kit
	Black Ar	odized Center		
Bow Tie I	Iorn Cap			
30271	1967-68		206.99	kit

1969-94	with tilt	245.99	ki
1969-94	without tilt	245.99	ki
gs Horn Cap			
1967-68		216.99	ki
1969-94	with tilt	259.99	ki
1969-94	without tilt	259.99	ki
	1967-68 1969-94 1969-94 gs Horn Cap 1967-68 1969-94	1967-68 1969-94 with tilt	1967-68   206.99   1969-94   with tilt   245.99   1969-94   without tilt   245.99   1967-68   216.99   1969-94   with tilt   259.99





Bow Tie Horn Can

228.99 kit

259.99 kit

259 99 kit

225.99 kit

218.99 kit

218 99 kit



#### 1967-94 Leather & Wood 14" Wheel 🔥

Classic styling meets sports car design with these unique custom steering wheel kits. Wheels feature a wood and leather combination and a classic center spoke design that is reminiscent of the optional wood wheels from the late 1960's muscle carera, 14" diameter wheel kit includes: steering wheel, mounting hardware kit, mounting hub, and Bow Tie or cross flags horn cap.

R30191	1967-68		215.99 ki
R30192	1969-94	with tilt	254.99 ki
R30193	1969-94	without tilt	254.99 ki
Cross Fla	gs Horn Cap		
R30194	1967-68		269.99 ki
R30195	1969-94	with tilt	268,99 ki

Red Wheel

1967-68

1969-94

1969-94 with tilt

1969-94

1969-94

R30712

R30722

R30732

R30812

R30822

R30832

Tan Wheel 1967-68 without tilt .....

Custom Steering Wheels

#### NRG's Steering Wheel Adapter System:

NRG's modular steering wheel adapter system lets you choose the level of security for your classic vehicle. Pick from a quick release system that removes the steering wheel, a tilt lock that unlinks the wheel from the column or for total vehicle security use the Quick Lock system to prevent a would-be thief from placing a steering wheel onto the hub nd driving away.















#### Rim Sport Style Wheel

NRG Rim Sport series wheel is manufactured from high-quality materials, providing the feel of smooth luxurious wood polished aluminum center spokes and the old school brushed metal feel Mounts to any six holt hub or quick release unit and



measures 14-1/4" in diameter, and 1-1/2" deep. 152778 6 holt

#### Woodgrain Steering Wheel

1527730

6 bolt woodgrain steering wheel from NRG made from high-quality materials with a sophisticated design to let you feel the smooth luxurious wood and the aggressive matte finish. Mounts to any 6 bolt hub or quick release unit. Measures 13" in diameter, 1-3/4" deep.

matte black center...... 159.99 ea 152773C chrome center ..... 159 99 ca

#### Classic Woodgrain Wheel NRG Classic

woodgrain 3-spoke center in chrome Measuring in at approximately 14-1/2", this wheel was made to be a direct replacement for many of the older vehicle that did not feature options such as power steering. or assisted steering. It's large, sturdy, and ready for the road. Covered in custom stained Mahogany featuring polished aluminum spokes. 153801 6 holt 179 99 69



152773B

was designed to mount an aftermarket steering wheel/ quick release combination close to the original orientation. Manufactured from the highest quality aluminum using a solid, 1 piece design for maximum strength.

152780 blac 152775 blac



ek ek	short hub adapter M5-8.0 screw set	125.99 ea 13.99 set

#### Generation 2.0 Ouick Release System

These NRG 2.0 Quick Release units feature many options that conventional ball-lock Ouick Release systems do not offer, such as specially designed raised sections to prevent hub stretches and a self-locking mechanism. Note: Must use in conjunction with the short hub adapter



5 Bolt - 2.0 Quick Release Compatible with all 5 bolt Grant steering wheels, and others with 5 x 70mm bolt pattern.

black

6 Bolt – 2.0 Quick Release						
Compatible wi 6 x 70mm or 6	th all 6 bolt steering w x 74mm bolt patterns.	heels with:				
With Carbon F 152781C	iber Ring black	119.99 ea				
With Titanium						
152782BK	black					
152782GM	gunmetal	111.99 ea				
152782GL	silver	111.99 ea				

#### Generation 2.8 Ouick Release System

The NRG Gen 2.8 Quick Release provides all the benefits of the 2.0 Generation Systems ball-locking quick release system with the added benefit of an upgraded Diamond Cut flared ring. This provides leverage and grip for the pull ring allowing much easier release of

tite wheel.			440
Note: Must use in	conjunction with the short hi	ıb adapte	T.
152784BK 152784GM 152784GL		144.99 144.99 144.99	ca

#### 1/2" Steering Wheel Spacer

Bring your steering wheel closer with this 1/2" spacer. Manufactured from CNCmachined aluminum with counter sunk mounting holes to the hub and a universal 6 bolt mounting pattern. 27.99 ea 152779B black silver

#### 1967-02 Street Series Steering Wheels

MOMO street steering wheels combine 50 years of racing experience with cutting edge ergonomic design. MOMO Street wheels feature industry standard 6 bolt hubs, black top grain leather grips, and aircraft aluminum construction. They come in a variety of designs and finishes to compliment any interior. All models include a matching horn button with the MOMO logo.

Part#	Model	Diameter	Spokes	Price	
436009	Race	320mm	gray	248.99	ea
A36008	Race	350mm	gray	248.99	ea
436014	Retro	360mm	silver	258.99	ea
436010	Comp	360mm	black		
M36013	Gotham	350mm	black	258.99	ea
436027	Millenium	350mm	silver	308.99	ea
436012	Nero	350mm	black	278.99	ea
lub Ada	oter				
	1969-02	all		94.99	set

N

N

À

E





#### 1967-02 Momo Steering Wheel Adapter

This set contains a steering wheel adapter and hardware for installing a MOMO 6 bolt hub steering wheel on a 1969-02 Camaro with a stock steering column. MOMO adapters are designed to collapse in case of an accident reducing the risk of injury to the driver. M2401 1969-02

152783B









119.99 са



## **Custom Steering Wheels**



Heritage Steering Wheels MOMO Heritage Series steering wheels honor their roots with this line of performance wheels that combine exceptional quality with retro inspired design. Heritage wheels feature rotary formed aluminum 3-spoke hub designs with wood or black leather grips all inspired by past designs and emblazoned with the original MOMO ogo. By melding the past with today's innovations. MOMO has created modern day classics for any sports

car. Installs with standard 6 bolt adapters.					
Part#	Model	Grip/Spoke Color	Price		
	California	black/polished	364.99 ea		
M36019			364.99 ea		
M36025		walnut/silver			
M36026		walnut/chrome			
M36015	Prototipo	black/black	268.99 ea		
M36016	Prototipo	black/silver			
M36017	Indy	mahogany/silver	344 99 ca		

**Hub Adapter** 1969-02 94.99 set M2401 911



## Track Series Steering Wheels

COMPONENTS

CONSOLE

d

e

M36023 MOD .08

MOMO track steering wheels have a reputation for performance, craftsmanship, and safety, earned over 50 years at the highest levels of racing. Their ergonomic construction features a Italian made suede anatomic grips with hand sewn seams, surrounding aircraft aluminum hubs. There are models available with or without yellow centering stripe and everything is topped late

Installs w	ith standard 6	bolt ada	pters, sold	separately.
Part#	Model	Grip	Spokes	Price
M36020		suede	gray	248.99 ca
M36022	MOD .07	suede	black	248.99 ca
M36021	MOD .07	leather	black	248.99 ca
M36024	MOD .08	suede	black	248.99 ca

leather Hub Adapter 94 99 set M2401 1969-02 all



#### Classic Series Steering Wheel

Grant version of the popular walnut wood and optional cushion foam steering wheel. This version of the walnut wood includes finger grips and brushed finish stainless steel spokes. Kits come complete with chrome center cap and Bow Tie center emblem. Wheels measure 15 diameter, 4-1/8" deep with adapter. Mounting kit included. Note: For use on models without drivers air bag. Will work

with or withou	t tilt column.		
W9673162 W9673193	1967 1968	walnut wood walnut wood	
W9673196	1969-94	walnut wood	191.99 kit
W9693162 W9693193	1967 1968	black foam	
W9693196	1969-94	black foam	



#### 1967-94 Signature Series Steering Wheel

The Formula GT wheel features hand stitched, leather grained vinyl grip and matte black rubber styling sleeve. This 3-spoke design with machined racing holes is available with a silver satin, or black anodized aluminum finish. 15" diameter, 3-1/2" deep with adapter.

The GT Rally steering wheels are patterned after the popular Rally car look, with a solid 3-spoke design. The molded cushion grip is contoured to the shape of the hand with a leather grained finish for added comfort, control, and driving pleasure. These wheels have durable silver, or black anodized aluminum alloy spokes and includes a matte black rubber styling sleeve. 13" diameter, 3" deep with adapter. Mounting kit included!

Note: For use on models without drivers air bag. Will work with or without tilt column.

Formula GT	Style		
W17603162	1967	silver satin	
W17604193	1968	silver satin	168.99 kit
W17603196	1969-94	silver satin	164.99 kit
W17703162	1967	black anodized	162.99 kit
W17704193	1968	black anodized	168.99 kit
W17703196	1969-94	black anodized	164.99 kit
GT Rally Sty			
W7603162	1967	silver anodized	125.99 kit
W7604193	1968	silver anodized	131.99 kit

W7603196 1969-94

W7613167 1967

W7614193

W7613196

1968

1969-94

#### 1967-94 Club Sport Steering Wheel Kit

The Club Sport steering wheel with highly stylized ergonomic grips featuring hand stitched, matte black leather look vinyl covered rim with diamond grip textured vinvl hand grip inserts. The spoke center is polished aluminum

W4

W4 W4



and the grip is accented with four polished rings for a true luxury sport look, 13-1/2" diameter, 3-1/2" deep with ada

e: Will wor	k with or w	ithout tilt column.	1
523162	1967	polished spokes	125.99 kit
1524193	1968	polished spokes	127.99 kit
1523196	1969-94	polished spokes	127.99 kit























### Signature/Classic Series Wheel Accessories

These steering wheel horn buttons are optional for Grant Signature Series and Classic Series steering wheels. Signature Series Horn Caps

Horn button only, or a highly polished aluminum housing and button. Both styles will only fit Signature

Series w	neeis.				
W5650	button	blue/silver Bow Tie			
W5660	button	black/red Bow Tie			
W5661	button	Camaro			
W5652	button	cross flags			
W5649	button	SS			
W5899	button	black blank			
W5870	housing	polished aluminum	39.99 ca		
W5871	housing	black anodized	39.99 ea		
Classic Caries Harn Cana					

chromed steel cap with logo insert, or a polished billet aluminum housing and button. Fit only Classic

Series wheels.	•
W5630 chrome blue/silver Bow 7	
W5640 chrome black/red Bow Tie	
W5641 chrome Camaro script	15.99 ca
W5632 chrome cross flags	15.99 ea
W5629 chrome SS	
W5894 chrome chrome, blank	12.99 ca
W5895 chrome matte black, blank	c 5.99 ea

Signature Series Hub Adapters These billet mounting adapters are optional for the Signature Series wheels only. Available in two finishes,

these highly polished aluminum housings will replace the matte black rubber styling sleeve and plate included with Signature Series wheels. W5162 1967 black luster..... 71.99 ea

W5163	1968	black luster	71.99 ca
W5196	1969-94	black luster	66.99 ca
W51621	1967	polished aluminum	71.99 ea
W51631	1968	polished aluminum	71.99 ea
W51961	1969-94	polished aluminum	66.99 ca
W5876	housing	Bow Tie	45.99 ea

black... 248.99 ea

silver anodized 127 99 kit

black anodized 127 99 kit

black anodized

black anodized

125.99 kit

131.99 kit

# COMPONENTS


#### **Custom Steering Wheels**



#### GT Performance Foam Grip or Retro Wood Steering Wheels

Each steering wheel kit includes steering wheel, horn button assembly, hub adapter, and Grade 8 hardware. Horn buttons and hubs are billet 6061 aluminum and are secured using an exclusive o-ring design. Your choice of black anodized or polished hub and horn assembly.

Bow Tie





with rec

Row Tie





Performance Foam Grip Steering Wheel

GT Performance foam grip steering wheels set a new

GT Retro Steering Wheel Kits

GT Retro wheels are the perfect match for any project. The wheel center is manufactured from 304 stainless

steel with a brushed finish and polished edges. 15"

Polished Horn Button and Hub

A8411111 1967-68 w/engraved Bow Tie., 218,99 kit

A8411113 1967-68 with red Bow Tie ... 242.99 kit A8421111 1969-94 w/engraved Bow Tie ... 218.99 kit

A8421113 1969-94 with red Bow Tie ... 242.99 kit

A8411123 1967-68 with red Bow Tie ... 242.99 kit A8421123 1969-94 with red Bow Tie ... 242.99 kit

Black Anodized Horn Button and Hub

A8412213 1967-68 with red Bow Tie ... 214.99 kit A8422213 1969-94 with red Bow Tie ... 214.99 kit

A8412223 1967-68 with red Bow Tie ... 214.99 kit A8422223 1969-94 with red Bow Tie ... 214.99 kit

— GT Classic Steering Wheel Kits —

The GT Classic steering wheels feature a black cushion-

grip and a 3-spoke chrome center. The 1010 cold rolled steel spokes have classic lightening holes and are been

polished and chrome-plated for a perfect appearance.

Polished Horn Button and Hub

A8111113 1967-68 with red Bow Tie ... 136.99 kit

A8121111 1969-94 w/engraved Bow Tie.. 169.99 kit

A8121113 1969-94 with red Bow Tie ... 136.99 kit High Rise Style Horn Button

A8111123 1967-68 with red Bow Tie ... 136.99 kit

A8121123 1969-94 with red Bow Tie ... 136.99 kit

Black Anodized Horn Button and Hub

A8122213 1969-94 with red Bow Tie ... 134.99 kit

A8112223 1967-68 with red Bow Tie ... 134.99 kit

standard in comfort and style!

diameter with 4-1/8" dish.

Standard Style Horn Button

High Rise Style Horn Button

Standard Style Horn Button

High Rise Style Horn Button

14-1/2" diameter with 3-1/2" dish

Standard Style Horn Button A8111111 1967-68 w/engraved Bow Tie., 169.99 kit

andard Style Horn Button A8112213 1967-68 with red Bow Tie ... 134.99 kit

High Rise Style Horn Button

Row Tie

#### Retro Wood Steering Wheel

GT Retro steering wheels are perfect complement for any classic! These steering wheels feature wood with a unique V-shaped profile and sculpted finger grips so they fit perfectly in your hands. The wheel centers are manufactured from 304 stainless steel with polished

Light Walnut Wood Steering Wheel Kits Grip features genuine wood with hand rubbed light walnut stain and finished with a glossy polyurethane clear cost 15" diameter with 4" dish



edges and a fully brushed finish.

A8221111 1969-94 w/engraved Bow Tie.. 316.99 kit A8221113 1969-94 with red Bow Tie ... 313.99 kit High Rise Style Horn Button A8211123 1967-68 with red Bow Tie .. 313.99 kit

A8221123 1969-94 with red Bow Tie .. 313.99 kit Black Anodized Horn Button and Hub Standard Style Horn Button
A8212213 1967-68 with red Bow Tie .. 313.99 kit

A8222213 1969-94 with red Bow Tie .. 313.99 kit High Rise Style Horn Button A8212223 1967-68 with red Bow Tie .. 313.99 kit A8222223 1969-94 with red Bow Tie .. 313.99 kit

Dark Walnut Wood Steering Wheel Kits Grip features genuine wood with hand rubbed dark walnut stain and finished with a glossy polyurethane clear coat, 15" diameter with 4" dish

## Polished Horn Button and Hub

		w/engraved Bow Tie				
A8311113	1967-68	with red Bow Tie	313.99	kit		
A8321111	1969-94	w/engraved Bow Tie	316.99	kit		
A8321113	1969-94	with red Bow Tie	313.99	kit		
High Rise Style Horn Button						

I	A8321123				
	Black A	nodize	d Horn	Button a	and Hub

Standard S					
A8312213	1967-68	with red	Bow Tie	313.99	kit
A8322213	1969-94	with red	Bow Tie	313.99	kit
High Rise					
A8312223	1967-68	with red	Bow Tie	313.99	kit
A8322223	1969-94	with red	Bow Tie	313.99	kit





## 1967-94 GT Pro-Touring Sport Wheels 🗥

Inspired by GM's optional NK4 4-spoke Sport wheel installed in various models during the 1970's, this custom steering wheel offers a modern flair to an already classic design. The black anodized spoke design features a leather wrapped grip with "baseball" stitched seam. The polished spoke design features genuine mahogany wood outer grip and perforated leather inner. Horn buttons are machined from 6061 aluminum and are secured using an exclusive o-ring design that keeps it from "popping off". Includes your choice of a black anodized or polished hub with matching horn button and Grade 8 mounting hardware.

ortant: For Flaming River and ididit steering columns use the 1969 and later kits. Not intended for vehicles with air bag safety systems.

#### Polished Horn and Hub This kit includes a 14-1/2" diameter. polished 4-spoke wheel with a polished adapter and

our choice of an engraved or red Bow Tie horn button. The horn buttons cover the wheel mounting bolts for a clean custom look

A8621113	1969-94	red Bow Tie	462.99 kit
A8621111			467.99 kit
A8611113		red Bow Tie	
A8611111		engraved Bow Tie	

#### Black Horn and Hub This kit includes a 14-1/2 x 14-1/4" diameter, 2-3/8 dish, black anodized 4-spoke wheel with black anodized adapter and a red Bow Tie horn button. The horn

button exposes the bolts that mount the wheel for a high-performance look Note: The dimensions of this wheel replicate the original NK4 Sport Wheel.

A8512223 1967 red Bow Tie...... 373.99 kit A8522223 1969-94 red Bow Tie...... 368.99 kit





SU450 Steering Wheel Cover

These covers will keep your wheel cooler in the summer and warmer in the winter. Made of Supertherm high-quality vinyl material that looks and feels like leather. Easy lace up installation. Instructions included with each cover

Note: Please specify color when ordering. Wheels Up to 3-1/8" Grip Width \$11450 3-1/4" W and up to 15-1/2" D.. 6.99 ea

Wheels Up to 3-3/8" Grip Width 3-1/2" W and up to 15-1/2" D.. 9.99 ea SU550











## BLUBNOUND GON801E d DABH

D

#### **Custom Steering Wheels**



polished finish billet horn butt

light

EST20103

ES126P03 FS126P04

Light Mahogany CH401610 14\*

F\$126P01

nahogany



ligh

mahoeam

FS120103 FS126P01

FS126P03 FS126P04

Light Mahogany

CH404610 14

Dark Mahogany

15\* CH504620

Black ABS Plastic Horn Button

Polished Billet Aluminum Horn Button

without logo.

with SS logo - Mounting Hub Adapter

FSA0156P 1969-94 6 bolt adapter

CH404620

FS120103

FS126P01

FS126P02

FS126P03

FS126P04

FS126P05

FSA0256P 1967

FSA0856P 1968

OE Steering Colu

CH504620 dark mahogany wheel shown with polished Forever Sharp horn button

polished finish on billet horn button

dark

mahogany

Classic 6 Bolt Steering Wheel

Forever Sharp Classic 6 bolt steering wheels feature

outstanding quality and sleek design. Each wheel is

crafted from real mahogany wood with finger grooves

on the back and steel spokes finished in bright polished

chrome-plating. A urethane coating on the mahogany

grip provides for a longer life and improved heat

resistance on hot summer days. Wheels feature a 6 hole bolt pattern with a 1-3/4" dish depth and are

available in 14" and 15" diameters. Finishes include

either a light or dark hand stained mahogany finish.

Important: Steering wheels require mounting adapter and your choice of horn buttons, sold separately.

Steering Wheels

Horn Buttons

with Forever Sharp logo ..

horn button delete w/o logo

with Bow Tie logo .....

Polished Aluminum

6 bolt adapter ....

6 bolt adapter.

with Forever Sharp logo

chrome spokes .. 129.99 ea

chrome spokes .. 129.99 ea chrome spokes .. 139.99 ea

14 99 ca

29.99 ca

29.99 ca

29.99 ca 54.99 ca

54.99 ca

59 99 ca

50 00 ca

59.99 ea













FF

FF FF FF 19 FR201500E



R20150BK





FS013B - black powder



## Classic Deep Style Mahogany Wheel 🔥

#### Forever Sharps' deep style, dark mahogany wood steering wheel is manufactured from real mahogany wood and features aluminum rivets, brushed aluminum

spokes, as well as finger indentations on the backside for comfort and grip. A urethane coating has also been applied to give the wheel a longer life and improved heat resistance for those hot summer days. Features a 3 hole bolt pattern, 15" (14-3/4") diameter with a 4" dish depth and decorative rivets.

mounting aaa	ipier, soia separatety.		
	Steering Wheels		
FS519322	15" dark mahogany wheel	154.99	ea
	Horn Buttons		
FS120302	chrome horn button cap	14.99	ea
	Mounting Hub Adapter		

OE Steering Column 1967 3 bolt adapter 29 99 ca FSA083 1968 3 bolt adapter 29.99 ea 1060 04

1969-81 Water Fall Steering Wheel 📤

Flaming River's unique steering wheel is very similar in design to that of the 2010 Camaro a great retro modern look. Featuring billet machine work wrapped in soft leather available in your choice of color. Includes hom button assembly. Mounting adapter sold senarately M 19

easures 13.8" in	diameter.	separatery				
69-81 Steering V						
R20150BK	black					
R20150LT	light tan	596.99 ea				
R20150LG	light gray	602.99 ea				
R20150WH	blizzard white					
R20150DG	slate gray	537.99 ea				
69-81 Mounting Adapter						
20150HGAD "	Flaming River	151 99 ca				











Note: Chrome horn button/cap FS120302 and 3 bolt

	Steering Wheels	
FS519322	15" dark mahogany wheel	154.99
	Horn Buttons	
FS120302	chrome horn button cap	14.99
	Mounting Hub Adapter	
Note: Please	add derived finish to part number	when

ordering: "P" = polished; "B" = black powder coated

FSA013 3 bolt adapter 29 99 ca For Flaming River or ididit Steering Column FSA013 1967-94 3 bolt adapter 29.99 ea

#### FS126P05 **Empire 6 Bolt Steering Wheel**

dark

on back grip

FSA0156P

Forever Sharp 6 bolt Empire steering wheels feature outstanding quality and sleek design. Each wheel is crafted from real mahogany wood with finger grooves on the back and steel spokes finished in bright polished chrome-plating. A urethane coating on the mahogany grip provides for a longer life and improved heat resistance on hot summer days. Wheels feature a 6 hole bolt pattern with a 1-3/4" dish depth and are available in 14" and 15" diameters. Finishes include either a light or dark hand stained mahogany finish. Important: Steering wheels require mounting adapter and your choice of horn buttons, sold separately. Steering Wheels

H501610	15" chrome spokes	129.99 ca
ark Maho		
H401620	14" chrome spokes	
H501620	15" chrome spokes	129.99 ea
	Horn Buttons	
	Plastic Horn Button	
\$120103	with Forever Sharp logo	
	let Aluminum Horn Button	
\$126P01	horn button delete w/o logo	29.99 ca
\$126P02	without logo	29.99 ca
S126P03	with Forever Sharp logo	
\$126P04	with Bow Tie logo	54.99 ca
\$126P05	with SS logo	54.99 ca
	Ma	_

chrome spokes .. 129.99 ea

#### Polished Aluminum OE Steering Column

FSA0256P	1967	6 bolt adapter	59.99 ca	
FSA0856P	1968	6 bolt adapter	59.99 ca	
FSA0156P	1969-94	6 bolt adapter	59.99 ca	
For Flaming	River or	ididit Steering Col.	umn	
FSA0156P	1967-94	6 bolt adapter	59.99 ca	

Sharp

#### **Custom Steering Wheels**



black vinyl

FSV109913 atte black spokes black leather





#### Leather or Vinvl Half-Wrap Wheel Forever Sharp's popular billet "muscle" steering wheel

is 14" in diameter and forged from aircraft standard 6061 aluminum. Wheels feature finger indentations on the backside, a 1-3/4" dish depth and 5 hole bolt pattern. Includes half wrap and billet wheel in either a polished or matte black (powder coated) finish. Important: Steering wheels require mounting adapter and your choice of horn buttons, sold separately.

Steering Wheels

white vinylcarbon fiber grain vinyl	104.99 ea 104.99 ea 104.99 ea
white vinyl carbon fiber grain vinyl	104.99 ca
white vinyl	104.99 ca
cream vinvl	104.99 ca
orange vinvl	104.99 ca
tan vinvl	104.99 ca
royal blue vinyl	104 99 ca
red vinyl	104 99 ca
grav vinyl	104.99 ca
black vinyl	104.99 ca
	161 99 ea
	114.55 Cu
carbon fiber grain vinyl	114.99 ea
	114.99 ca
cream vinyl	114.99 ca
oranga vinyl	114.99 ca
toyai bide vinyi	114.99 ca
	114.99 ca
gray vinyi	114.99 ca
biack vinyi	114.99 ea
	134.99 ea
	shack leather, black vinyl, gray vinyl, red vinyl, toyal blue vinyl, tan vinyl, teream vinyl, white vinyl, carbon fiber grain vinyl obes, black leather, black leather, proyal blue vinyl, tan vinyl, tan vinyl, gray vinyl, tan vinyl,


olished aluminum black powder coated. 29.99 ca Mounting Hub Adapter Note: Please add desired finish to part number when ordering: "P" = polished; "B" = black powder coated.

OE Steering Column

S A 0 1 5 6	1067.04	5 holt adapter	50 00 an				
or Flaming River or ididit Steering Column							
SA0156	1969-94	5 bolt adapter	59.99 ea				
SA0856	1968	5 bolt adapter	59.99 ea				
SA0256	1967	5 bolt adapter	59.99 ea				



FSW109918 matte black spokes, mahogany w/center burn and



οī horn

#### Sharp Real Wood Half-Wrap Wheel

Each billet wheel is 14" in diameter and forged from aircraft standard 6061 aluminum. Wheels feature finger indentations on the backside, a 1-3/4" dish depth and 5 hole bolt pattern. Includes half wrap and billet wheel in either a polished or matte black (powder coated) finish. Select with or without brass or aluminum rivets. Important: Steering wheels require mounting adapter and your choice of horn buttons, sold separately.

ea

ca 00

ea

ca ea

	Steering wheels	
Polished Spoke	es	
FSW109814	real wood	134.99
FSW109817	mahogany w/brass rivets	161.99
FSW109818	mahogany w/alum rivets	161.99
Matte Black S	pokes	
FSW109914	real wood	154.99
FSW109917	mahogany w/brass rivets	154.99
FSW109918	mahogany w/alum rivets	154.99
	Horn Buttons	
5 Bolt Style		
DELIGED		20.00

FS125P	polished aluminum	29.99 ea
FS125B	black powder coated	29.99 ea
IV	lounting Hub Adapter	
Note: Please a	dd desired finish to part number	when
ordering: "P"	= polished; "B" = black powder	coated.

OE Steering Column 5 bolt adapter FSA0256 1967 59 99 ca FSA0856 1968 5 holt adapter 50 00 00 1969-94 5 bolt adapter FSA0156 59.99 ea FSA0156 1967-94 5 bolt adapter 59.99 ea

















#### Hydrographic Half-Wrap Wheel Forever Sharp's popular billet "muscle" steering wheel

is 14" in diameter and forged from aircraft standard 6061 aluminum. Wheels feature finger indentations on the backside, a 1-3/4" dish depth and 5 hole bolt pattern. Includes half wrap and billet wheel in either a polished or matte black (powder coated) finish. Choose from our faux carbon fiber or burlwood hydrographic designs. Important: Steering wheels require mounting adapter and your choice of horn buttons, sold separately.

	Steering Wheels			
Polished Spo				
FSV109811		114.99		
FSV109812	burlwood hydrographic	114.99	ea	
Matte Black	Spokes			
FSV109911	carbon fiber hydrographic	104.99	ca	

F3 V 109912	buriwood nydrograpine	104.99 6
	Horn Buttons	
5 Bolt Style		
FS125P	polished aluminum	29.99 c
FS125B	black powder coated	29.99 e

Mounting Hub Adapter Note: Please add desired ) ordering: "P" = polished: "B" = black powder coated OE Steering Column

For Flaming	River or id	idit Steering Col	umn	
FSA0856 FSA0156	1968	5 bolt adapter 5 bolt adapter	59.99	
FSA0256 FSA0856	1967 1968	5 bolt adapter	59.99 59.99	

FS125P

F\$125B









29.99 ea



o

#### Camaro Steering Wheels



#### 1967-68 Standard Steering Wheel

OER® reproduction standard steering wheel for 1967-68 Camaro models with standard interiors, without the deluxe (N30), or wood (N34) wheel option, Available in black.

9745977 1967-68 ...... 249.99 ea



#### 1967 Deluxe Steering Wheel OER® reproduction of the optional (N30) deluxe

steering wheel for 1967 Camaro, Features a bright chrome shroud as pictured. Horn cap sold separately. te: Mounting screws for shroud are not included

9746436 1967... ..... 289.99 ca



#### 1968 Deluxe Steering Wheel OER® reproduction of the optional (N30) deluxe steering wheel, also used with deluxe interior packages

or decor groups, on 1968 Camaro. Features a brushed chrome shroud. Replace a cracked or damaged steering wheel and help bring the interior appearance back to showroom condition. Horn cap sold separately. Note: Mounting screws for shroud are not included.

STEERING WHEELS

9747536 1968



#### 1967-68 Simulated Walnut Steering Wheel Features correct simulated wood wrapped around

brushed aluminum center spokes. Mounting hardware and center cap not included. Originally, the wheel was available as option (N34) part #9746195 in 1967-68 and was referred to by the factory as the woodgrain plastic rim sport style steering wheel.



## 1969 Standard Steering Wheel

Reproduction of the standard steering wheel installed on 1969 Camaro models. This wheel is manufactured to exact specifications and will fit exactly as original. Note: Installation hardware, shroud, horn buttons, etc., are

3939731	1969			
3939732	1969		249.99	
3939733	1969		249.99	
3939735	1969	dark green	249.99	ca



#### 1969 Simulated Rosewood Steering Wheel

Features correct simulated wood wrapped around brushed aluminum center spokes. Mounting hardware and center cap not included. Originally, the wheel was available as option (N34) part #3960722 in 1969 and was referred to by the factory as the woodgrain plastic rim sport style steering wheel.

2060722 1969



#### SW054 1969 Comfort Grip Steering Wheel

15379

Reproduction cushion grip steering wheel which was NK1 option on 1969 models. Features correct slotted 3-spoke design, brushed finish stainless steel or black spokes and a textured grip in your choice of four colors.

153920 SW053

Brushed S	ilver Spol	kes		
8952700 153920 SW053 SW054	1969 1969 1969 1969	black gripsaddle gripblue gripred grip	159.99 ea 159.99 ea	
SW034 Black Spo 153797		black grip	159.99 ca	



#### 1971-81 Four-Snoke Snort Steering Wheel

Reproduction of the 4-spoke Sport steering wheel for 1971-81 Camaro models. This high-quality reproduction features a soft black padding and a 4-spoke design as original. 458998 1971-81 269 99 ca



#### 1978-81 Four-Spoke Z28 Rope Steering Wheel

Reproduction 4-spoke sport steering wheel for 1978-81 Camaro Z28 models. Features simulated rope

wrapping as original. 9761613 1978-81

CONSOLE COMPONENTS

4

m

#### Camaro Steering Wheels



#### 1967-68 Walnut Steering Wheel Kit 🔥

Classic Industries® offers this complete steering wheel kit which includes the reproduction walnut wood steering wheel, steering wheel hub adapter, hom mounting kit and Bow Tie horn button. Each component is manufactured by OER® ensuring the highest quality part available. The original steering wheels are often cracked or worn out after years of use. Utilizing this kit will help improve the appearance of your interior.

If you're replacing a standard or deluxe wheel, the hub assembly will be necessary. If you're replacing an original wood wheel, then the included hub won be necessary. See individual components.

R6532 1967-68 ..



#### 1969 Standard Steering Wheel Kit

OER® steering wheel kits for various 1969 Camaro models. These steering wheels kits include our injection molded colored ABS steering wheels, center shroud with "hot-stamp" chrome trim, LH and RH buttons and horn contacts. Available in

4 ractory co	nois. Center sin oud embrem son	ascparatery.				
	1969 Steering Wheel Kits					
R3492	black	299.99 kit				
R3493	black/cherrywood shroud					
R3494	red	299,99 kit				

R3497	dark green	299.99	kit
	ng Wheel Only		
3939731	black	249.99	ca
3939732	dark blue	249.99	ca
3939733	red		
3939735	dark green	249 99	ca







#### 1969 Rosewood Steering Wheel Kit 🥂

Classic Industries® offers this complete steering wheel kit which includes the reproduction rosewood steering wheel, steering wheel hub adapter, horn mounting kit and Bow Tie horn button. Each component is manufactured by OER® ensuring the highest quality part available. The original steering wheels are often cracked or worn out after years of use. Utilizing this kit will help improve the appearance of your interior. If you're replacing a standard or deluxe wheel, the hub assembly will be necessary. If you're replacing an original wood wheel, then the included hub won't be necessary. See individual components.

1969 without tilt wheel ..... 369.99 kit D6524 1060 with tilt wheel 369 99 kit



#### 1969 Comfort Grip Steering Wheel Kit 🗥

horn/wheel mounting kit

Classic Industries® offers this complete steering wheel kit which includes the reproduction comfort grip steering wheel, steering wheel hub adapter, horn mounting kit and Bow Tie horn button. Each component is manufactured to ensure the highest quality part available. The original steering wheels are often cracked or worn out after years of use. Utilizing this kit will help improve the appearance of your interior. If you're replacing a standard or deluxe wheel, the hub assembly will be necessary. If you're replacing an original comfort grip wheel, then the included hub won't be necessary. See individual components. K619B 1969 black w/o tilt wheel.. 269.99 kit K619 1969 silver w/o tilt wheel. 249.99 kit K620B 1969 black with tilt wheel 269.99 kit 1969 silver with tilt wheel



#### 1982-89 Leather Steering Wheel 🔥

OER® reproduction of the original style leather wrapped steering wheel designed for 1982-89 Camaro models. Each steering wheel is produced to factory original specifications with stamped steel center ring and authentic leather grip. This steering wheel was originally installed in 1982-86 models with NK3 leather interior option or 1987-89 models with NP5 leather interior option: typically Z28 and IROC-Z models of the era. Horn cap is sold separately under part #17983442

17983441 1982-89 with leather..... 389.99 ea



#### 1971-81 Sport Steering Wheel Set 🗥

Reproduction of the 4-spoke Sport steering wheel for 1971-81 Camaro models. This high-quality reproduction features a soft black padding and a 4-spoke design as original. Set that includes the steering wheel, horn cap, horn cap retainer, and mounting set. Horn cap emblem sold separately, Many emblem styles to choose from

881346 1971-81 Sport wheel set ..... 329.99 set



#### 1978-81 Z28 Rope Steering Wheel Set 🥒

Reproduction of the 4-spoke Sport steering wheel for 1971-81 Camaro models. This high-quality reproduction features a soft black padding and a 4-spoke design as original. Set includes the steering wheel, horn cap, horn cap retainer, and mounting set. Horn cap emblem sold separately, Many emblem styles to choose from. 881352 1978-81 Rone wheel set 329 99 set







red dark green





## Steering Wheel Components

#### 1967 Camaro Horn Cap 👊 🚾 Restoration

Classic Industries® is proud to offer this expertly crafted original style polished chrome die-cast horn cap unit for 1967 Camaro models. This part features the Camaro emblem correctly cast into the horn cap as pictured. Correctly manufactured with bright chrome polished finish



39.99 ea



for originality



1967 Pre-Assembled Horn Cao High-quality die-cast reproduction horn cap with the acrylic emblem assembled.

ote: Rubber mounting ring sold separately. KW82 1967 RS.... 26.99 ea 26,99 ea KW83 1967











#### 1967 Horn Can/Horn Can Emblem

#### Reproduction chrome finish 1967 horn cap manufactured with bright polished chrome and reproduction horn cap

emblems for 1967 Standard, RS and SS Camaro models featuring correct finish, images, and text where applicable. Horn cap emblem of your choice can be installed onto cap. Will install easily as original. C473 horn cap ...... 14.99 ea

CW302	1967	SS emblem	9.99 ca
2441	1967	SS-350 emblem	9.99 ca
220	1967	RS emblem	9.99 ca
CW 304	1967	Camaro embiem	9.99 ea

#### 1967 Deluxe Horn Can Emblem

This is a reproduction Bow Tie logo hom button emblem for 1967 models with deluxe steering wheel. Made in the USA and Officially Licensed by GM.

ste. This is the emble

into the horn cap. Correctly

chrome finish

3928354

manufactured with a brushed

only. The horn cap is

7070

Σ

П

ď



ntly not being reprodi CM4465 1967 blue Bow Tie .

1968 Camaro Horn Cap OER® reproduction die-cast brushed chrome horn cap for 1968 Camara models This cap features the Camaro emblem properly die-cast









#### 1968 Pre-Assembled RS/SS Horn Can

This is a high-quality die-cast reproduction horn cap with the acrylic emblem assembled and ready-to-install!

KW85	1968	26.99 ea
KW86	1968	26.99 ea



#### 1968 Horn Cap/Horn Cap Emblem

Reproduction satin finish cap manufactured with bright polished chrome and reproduction horn cap and shroud emblems for 1968 RS and SS Camaro models featuring correct finish, images, and text where applicable. Horn cap emblem of your choice can be installed onto cap.

C475	1968	horn cap	14.99 ea
C445	1968	RS horn cap emblem	9.99 ea
C443	1968	SS horn cap emblem	9.99 ea
		000	



#### 1968 SS/SS 396 Steering Wheel Emblem

Reproduction SS and SS 396 steering shroud emblem for 1968 Camaro SS models with deluxe steering wheel shroud. Mounts to the center of the steering wheel shroud. .... 21.99 ea CM6775 1968 SS shroud emblem... CM4475 1968 SS-396 shroud emblem 34.99 ea

## 1967-69 Horn Button Cap for Wood Wheel

BM Restoration Excellent reproduction horn button cap for 1967-69 Camaro models with the optional wood or comfort grip wheel. Includes the Bow Tie emblem in center with a black background.

3045461 1967-69





K213DG

19 99 nr

4

i.



#### 1969 Steering Wheel Horn Buttons 🗥

K213R

1969 K213DG

Reproduction horn buttons for 1969 Camaro steering wheels. Includes LH and RH horn buttons. Available in factory colors listed below. Sold as pairs. 1969 black.... 19 99 nr 19.99 pr K213R 1969 red 19.99 pr K213DB 1969 dark blue

## 3030755



22 77

#### 1969 Shroud Emblems & Hardware

Reproduction steering shroud emblems and shroud mounting hardware for 1969 Camaro models. Six mounting screws included in hardware set. Emblame

3939755 3939756	1969 1969	blue Bow Tie	12.99 ea
3939758 Shroud Mo R 15386			
		set of 6	5.99 set



111				
black 939760	dark 3961		red 51775	dark green 3961778

#### 1969 Steering Wheel Shrouds

Reproduction steering shroud for 1969 Camaro models. Manufactured in four colors or with a cherrywood insert, 6 mounting screws included. With Silver Painted Accents

3961775	1969	red		
3961774	1969	dark blue	69.99 ca	
3961778	1969	dark green	69.99 ca	
3972735*	1969	cherrywood	74.99 ea	
With Chrom	e Accen			
3939760HS	1969	black	89.99 ca	
3961775HS	1969	red	89.99 ca	
3961774HS	1969	dark blue	89.99 ca	
3961778HS	1969	dark green	89.99 ca	
3972735HS	1969	cherrywood	94.99 ca	



14008377











#### 459033 1971-81 Horn Cap and Emblems

Reproduction steering wheel horn cap buttons for various 1971-81 Camaro models. Check listing description for model type. Horn cap emblems install into the horn cap, sold separately, 4-Spoke Sport Steering Wheel Horn Cap

1971-81 horn cap...... 18 99 ca 4-Spoke Sport Steering Wheel Horn Cap Emblems

29742 ^	1971-79	white Bow Tie	
40315	1973-78	Type LT	29.99 ca
52886	1971-81	SS	29.99 ea
992304		black Bow Tie	
32649	1974-79	red/white/blue badge	29.99 ea
4008377	1977-79	red Z28	39.99 ea
59033		black Z28	
4002866	1979-81	red Berlinetta	
4008432	1979-81	yellow badge	39.99 ea
4020237	1980-81	black Z28	39.99 ea



#### 17983442 748730 1982-89 Camaro Leather Wrapped Steering Wheel Horn Cap 🔥

OER® reproduction of the original leather wrapped horn button cap for 1982-89 Camaro models with leather steering wheel. This beautiful reproduction is manufactured to exact specifications including correct grain leather and 1982-89 Camaro emblem.

17983442 1982-89 horn cap...... 74.99 ea horn contact wire 12.99 ea 748730 1982-89



#### 1970-75 Steering Wheel Huh Nut 🔥

Special nut used to tighten the steering wheel to the column assembly. For all 1970-75 steering wheels, 124934 1970-75 1/2"-20 ... 1 39 ca



#### 1967-69 Comfort Grip/Wood Wheel Hub

Each adapter is for factory wood wheels or OER® reproduction wood wheels. Correct reproduction will fit as original. All holes are in correct mounting positions. Screws not included Note: Not for use with aftermarket wood steering wheels

Wood Whe				
3930062	1967-68		54.99	ca
Wood/Com	fort Grip WI	ieel		
3937896	1969	black		
3937895	1969	chrome	54.99	ca
				_





111

These sets include all the necessary components to install your original or reproduction wood or comfort grip steering wheel on 1967-70 Camaro models. Note: Hub adapter is necessary for Camaro models not originally equipped with wood or comfort grip wheel. Wood or Comfort Grip Wheel Mounting Sets

K579	1967-68			
K438	1969	without tilt		
K439	1969	with tilt	32.99	set
Individu	al Compon	ents		
E275	1967-69	mounting screw set	6.99	
3937897	1967-70	horn cap mount	19.99	ca



#### 1967-68 Standard Horn Can Mounting Ring Necessary when installing 1967 or 1968 horn caps

Provides the necessary interlock between horn cap and horn contact. This rubber ring is not included when purchasing a horn cap and is essential for installation. 1967-68



#### 1967-81 Horn Cap Mounting Set

This set includes all the necessary components needed to install the horn cap on 1967-81 standard or deluxe steering wheels.

Note: Not for use on 1967-68 vehicles equipped with optional wood style or comfort grip steering wheels.						
K137 K137	1967-68 1971-81	with NK4 option	24.99 24.99			

#### 1971-81 Horn Can Retainer Reproduction horn button cap

retainer for 1971-81 Camaro models and various Chevrolet models with the NK4 optional 4-spoke Sport steering wheel This retainer is used to mount the horn cap to the steering wheel. 329738 1971-81 OER®





#### 1969 Camaro Horn Button Contact 🔥

Correct reproduction horn contacts for 1969 Camaro models with standard steering wheel. These contacts will assure you get the connections you require to make your horn buttons functional. 3939746 1969 19.99 pr





	196/-	UZ HO	ırn cor	Itact	<u> </u>	
Correct r replace d	eplacemen amaged or	t horn defecti	contact ve origin	unit	designed to	
748740	1967-02				5 99 set	



#### 1974-90 Horn Relav Pigtail

Wiring is often overlooked as being the cause of a malfunctioning horn. Replace the corroded horn relay pigtail in your 1974-90 Camaro model with a quality reproduction and bring your horn back to full working order. WE220

# HR62



### 1967-02 Horn Relay

GM service replacement or reproductions are available for the applications listed below. The GM service item may differ slightly in appearance than the original. HR627 1967-71 black w/o Delco logo 32.99 ea HR015 1969-71 black w/Delco logo.. 69.99 ea HR015W 1969-71 white w/Delco logo 69.99 ea 1972-73 reproduction 3006283 40 00 00 HR635 1974-95 9.99 ca service replacement D1776 1974-95 ACDelco brand...... 12 99 ca 19265 1996-97 17.99 ea service replacement G4290 1996-97 ACDelco brand..... 25,99 ea service replacement ACDelco brand..... 19264 1998-02 5 99 69 G4291 1998-02 0 00 00





Correct reproduction horn mounting bolts used on most GM vehicles from 1967-82. Features correct headmark. Includes external tooth star washers and 2 bolts.



#### 1967-97 Horn Assemblies Reproduction horn assemblies for 1967-97 Camaro

models. Each horn is manufactured with the correct 'swirl" body design and features the "Delco-Remy logo in the original font. Includes the correct

				_
5198	1970-97	universal fit	156.99	ρι
5197	1969	direct fit	139.99	pi
5199	1967-68	direct fit	134.99	pi
	g brackets.			







#### 1967-02 ACDelco Horn ACDelco service replacement horn for 1967-02 Camaro models. Each horn mounts on either the

radiator support or the hood lock catch support. Available for high and low tone as original. G8692 1967-96 high note .... .. 45.99 ea 45.99 ea G4288 1997-02 high note G8817 1967-81 low note. 54.99 ca 54.99 ea G8817 1993-96 low note G4289 45 99 ca 1997-02 low note











G7348



o

Note: Shipped oversize.

#### Center Consoles



#### 1967 Camaro Fully Assembled Consoles

OER® reproduction consoles are available in manual or automatic transmission configuration, and with or without console gauges. Each console features correct flocking on the inner glove box and glove box door as original. 1967 consoles come fully assembled in a variety of configurations for automatic or standard transmission.

_
ij
99 ea
99 ea
99 ea
99 ea
99 ea
99 ea
•



#### 1968-69 Camaro Fully Assembled Consoles

Consoles for 1968-69 models are available as non-assembled kits (without gauges) or DASH & CONSOLE COMPONENTS as fully assembled consoles (with or without gauges) that are ready for installation. 1968-69 consoles with gauges are available with your choice of ammeter or voltmeter. Note: Wiring for gauges or lamps sold separately. Shipped oversize.

ı	3-Speed Manual Consoles							
ı	R316807	1968	without gauges	479.99	ca			
ı	R316907	1969	without gauges	479.99	ca			
4-Speed Manual Consoles								
ı	R316806	1968	with ammeter	749.99	ca			
ı	R316806V	1968	with voltmeter					
ı	R316805	1968	without gauges	479.99	ca			
ı	R316906	1969	with ammeter	749.99	ca			
ı	R316906V	1969	with voltmeter	749.99	ca			
ı	R316905	1969	without gauges	479.99	ca			
ı	Powerglide Con	usoles						
ı	R316804	1968	with ammeter	749.99	ca			
ı	R316804V	1968	with voltmeter	749.99	ca			
ı	R316803	1968	without gauges	479.99	ca			
ı	R316904	1969	with ammeter	749.99	ca			
ı	R316904V	1969	with voltmeter	749.99	ca			
ı	R316903	1969	without gauges	479.99	ca			
ı	TH350/TH400	Consoles						
ı	R316802	1968	with ammeter	749.99	ca			
ı	R316802V	1968	with voltmeter					
ı	R316801	1968	without gauges	479.99	ca			
ı	R316902	1969	with ammeter	749.99	ca			
ı	R316902V	1969	with voltmeter	749.99	ea			

without gauges

CENTER CONSOLES



## 1968-69 Non-Assembled Console Kits

Console kit for your 1968 or 1969 Camaro featuring virtually every item you need to replace your cracked or missing console.

Important: Console kits are sold non-assembled (assembly required). Refer to GM factory assembly manual for additional items which may be required.								
Manual Tr	Manual Transmission Consoles							
R752	1968	without gauges	3-speed	379.99				
R753	1968	without gauges	4-speed	379.99				
R756	1969	without gauges	3-speed	379.99	kit			
R757	1969	without gauges	4-speed	379.99	kit			
Automatic	Transmiss	ion Consoles						
R750	1968	without gauges	Powerglide	379.99				
R751	1968	without gauges	TH350, TH400	379.99				
R754	1969	without gauges	Powerglide	379.99	kit			
R755	1969	without gauges	TH350, TH400	379.99	kit			



#### 1967-69 Camaro Console Body

Injection molded and die-cast reproductions of the 1967-69 Camaro console body. Manufactured to exact specifications and featuring correct etched grain on the front and sides just as original. 1967 console includes entire console base with chrome and states just as one singular. For closely infentius climic consists has a minimum of the consists and inner glove box features correct style flocking. 1988-69 includes complete top shell and bottom base sections. Consoles are offered in black and can be painted to match the interior. See index for OER\* interior paint.

3918725 3919081 3938640	1967 1967 1968-69	models without gauges	479.99 ea 459.99 ea 169.99 ea
			OH
	7		
	3075708	469930	

#### 1970-81 Camaro Console

Reproduction console for 1970-81 Camaro models. Each part is injection molded (when required) and pre-assembled. Includes: the upper and lower sections, side air vents, ashtray lid, console door assembly, and lock assembly. Due to variances air vents, ashtray lid, console door assembly, and lock assembly. Due to variances in the transmissions, shift plates are sold separately. Fits all 3-speed, 4-speed, and automatic models. For 1973-81, original console components can be removed from the existing console and installed on to the new one. Rear cover plate and console glove box/fid assembly sold separately.

	iome welding n ed double overs	nay be required to install floor bracket. ize.	082	
3975798 469930 469937	1970-72 1973-81 1973-81	assembled console	399.99 389.99 389.99	c



#### 1982-92 Camaro Upper Console Plate Reproduction center console for 1982-92 Camaro. All original console components

can be removed from the existing console and installed onto the reproduction console. Power windows, power hatch and convertible switch locations are marked on the bottom of console so they can be trimmed out if necessary. Includes the forward panel trim plate. 748690

479 99 ca

1969

**D** Autor

#### Console Gauges



#### 1967 Console Gauge Assembly

Reproduction assembly contains the console gauge bezel, bottom gauge housing, 4 gauges and the clock ready-to-install. If you had original console gauges, simply use the original wiring. If console gauges are being added to a non-console gauge vehicle, new wiring and modification of the console will be required.

Console wiring sold separately. te: Gauge wiring harnesses and bulbs sold separately. 3952637 1967 assembled w/gauges 589.99 set 6458139 1967 gauge housing only.. 199.99 ea



#### 1967 Console Gauges and Lens

OER® reproduction gauges for 1967 Camaro models with the optional console gauge package. Reproduced with the orrect colors and gauge faces. Console gauge lens set features precision optical grade clear acrylic. Molded from a hard chrome mold, they feature the correct green color lettering on the fuel/temperature

		hole for the set stem.		Ī
6291986	1967	oil gauge	59.99	
6291987	1967	amp gauge	49.99	ć
6402807	1967	fuel gauge	39.99	
6402808	1967	temperature gauge	49.99	4

#### 1967 1967 Console Clock

K133

gauge lenses .... 19.99 set

OER® reproduction console clock for 1967 Camaro models with the optional console gauge package. The clock face features the correct color illuminated green dial with second hand as shown. Will fit and install in reproduction or original gauge housings.

Important: Remanufactured with quartz design. Differs slightly from original clock function but remains cosmetically correct. 3901613 1967..... ... 289.99 ca

IIIIIIIIIIII	222222111
******	00000011

#### 1982-92 Console Screw Set

Reproduction of the screws to attach the console on 1982-92 Camaro models. Includes: the correct star head screws to mount the console, shifter cover, door hinge and glove box. Also includes screws for the radio cover. 24 99 set 15142 1982-92









With Amn Gauge



#### 1968-69 Console Gauge Assembly 🔥

Reproduction pre-assembled console gauge set for 1968-69 Camaro models. Includes: exact reproduction oil, temperature, battery, and fuel gauges. Will install on genuine GM or OER® reproduction consoles. Normally found on most high-performance models including Z28s, however, can be installed on any 1968 or 1969 Camaro. Gauges with silver faces were originally installed on Camaro models. Note: Gauge wiring harnesses and bulbs sold separately

Pre-Assembled Console Gauge Set

3952635		silver faces	
3952636	1968-69	black faces	369.99 sc
With Volt	Gauge		
3952635V		silver faces	
3952636V	1968-69	black faces	369.99 sc
	Indiv	idual Gauges	
Silver Fac			
6461641	1968-69	oil gauge	59.99 ca
6473265	1968-69	amp gauge	54.99 ca
A912901		volt gauge	79.99 ca
6431423		fuel gauge	54.99 ea
6489836	1968-69	temperature gauge	59.99 ea
G7609	1968-69	temp gauge NOS	109.99 c
		ige Base and C	over
	onsole Gai	uge Base	
6480876	1968-69		23.99 ea
		uge Cover Bezel	
6480875	1968-69		29.99 ca
	Console	Gauge Bezels	
6480884	1968-69	fuel/oil bezel	17.99 ea
6480881	1968-69	battery/temp bezel	17.99 ca







wn with gauges (sold separately)

#### 1968-69 Console Gauge Pod The easiest way of adding additional gauges to your interior and maintaining a factory look! It mounts four

gauges to your factory console and angles them slightly towards the driver. Manufactured in black ABS and can be painted to match the color of your interior. Features mounting holes for four 2-1/16" gauges. Gauges and console sold separately. AM10002 1968-69 black

000000000 0000000000

#### 1968-69 Console Gauge Screw Kit 🔥

This console gauge assembly screw kit contains enough screws and washers to assemble or reassemble a set of reproduction or original console gauges. Although not cosmetically correct in appearance, this kit will function as original. R2344 1968-69. 22.99 kit



#### 1968-69 Console Gauge Connectors 🥂 Reproduction connectors used to mount the wires to

the back of the gauges. Includes connectors for all 4 console gauges. The gauge mounting connectors are necessary for the gauges to operate properly. Mounting connectors are included when purchasing the full gauge package set. 6480885 1968-69 23 99 set



#### 1968-69 Console Gauge Light Bulbs 🗥 Correct bulbs for 1968-69 console gauge kits. Includes

R454626 1968-69 10 99 kit









6480877



1968-69

Gauge Mounting Plates

1968-69 rear, battery/temp

14 99 ca

4 bulbs

# BLUBUULU

# CONSOLE ď

#### Console Replacement Parts



3919069 - features original style flocking on the inner portion of the lid

3972012A - with button and latch assembly

#### 1967-72 Reproduction Console Lid 🔥

Reproduction console lids for 1967-72 Camaro models Each lid features the correct grain. The 1968-69 lid features the inner flocking just like original. Lids will install on original or reproduction consoles. Available in black, paint to desired color.

3893861 1967 84 99 69 3919069 1968-69 w/inner flocking. 39.99 ea 3972012A 1970-72 w/button & latch 119.99 ea



		led backing in the ation as original i
firethorn	camel tan	light blue
jucinom	CLIMATI ILIM	ngm bint
dark carmine red	white	dark blue

#### 1973-81 OEM Style Repro Console Lid Correct reproduction console lid for 1973-81 Camaro

models. This superb reproduction is exact in every detail! Features correct grain vinyl material with plastic injection molded backing. If you're looking for a replacement that is original in appearance and quality, this is it. Features the original style stop bracket making this a complete replacement

	10019554	1973-81	black	79.99 ca
	10019555	1976-78	firethorn	79.99 ca
ı	10019556	1973-81	light blue	79.99 ca
ı	10019557	1973-81	camel tan	79.99 ca
ı	10019558	1978-80	dark carmine red	79.99 ca
	10019559	1973-81	white	79.99 ca
ı	10019560	1973-81	dark blue	70 00 00

# AUTHORIZED

#### 1982-92 Console Lid

Correct replacement lid originally installed on all 1982-92 Camaro console assemblies. Features correct mounting hinge and latch assembly. This lid is available in black, paint to match the desired color by first spraying with vinyl primer then with vinyl dye. Following this process will assure not only the correct color, but the quality you want when finished. 14035760 1982-92 black...... 149.99 ea



#### 1993-96 Console Lid

Reproduction console lid for 1993-96 Camaro models manufactured to OEM specifications. Can be painted to match your interior using OER interior paints. FH2202 1993-96 149 99 ca



#### 1997-02 Camaro Console Door

Reproduction console doors for 1997-02 Camaro models. Console doors can be painted to match your desired color by first spraying with vinyl primer then with vinvl dve. Δ9701355 1997-99 148.99 ca graphite .....

A9701348 2000-02 148 99 ca



#### 1967-69 Console Lid Hinge OER® reproduction console lid hinge for 1967-69

Camaro models is authentically manufactured in the correct gauge metal and comes in a matte black finish as original. It is also recommended that the console rubber stoppers be checked and replaced at the same time if needed 3893866 1967. 10 00 00 3919071 1968-69 19 99 ca

#### 1970-72 Console Mounting Brackets

We offer correct mounting brackets for all 1970-72 consoles. This set includes front, center and rear brackets. These OER® reproductions are stamped exactly as original. Some welding may be required when installing the brackets to the floor. 1070 72 K665 AT .... 54 99 set



#### 1967-81 Console Mounting Bracket

Reproduction bracket used to mount the console assembly to the floor. The main bracket assembly which keeps your console where it belongs can be used with original GM consoles or OER® reproductions. Console hardware set includes correct rivet nuts with generic bolts and washers for console installation.

153258	1973-81	reproduction	27.99 set
3893889 3919163	1967 1968-69	OER®	

#### 1968-69 Console Mounting Set

Console mounting set for 1968-69 Camaro models. Correct rivet nuts with generic bolts and washers for console installation A9100214 1968-69 6 99 set



#### 1967-69 Console Lid Spring

OER® reproduction of the console lid spring for 1967-69 Camaro consoles. The spring allows the console lid to open to the proper angle. Without this spring your console door will not function properly. 3899868 1067 3919073 1968-69 1.99 ea





1973-81 Console Button Return Spring Replacement spring assembly that allows the console door opening button to spring back.

478568 1973-81



#### OER® reproduction of the console lid arm for 1967-69

Camaro consoles. This arm limits the opening of the console lid and provides the mounting point for the console lid spring.

3899867 3919072	1967 1968-69	



#### 1973-81 Console Lid Arm

OER® reproduction center console lid arm for 1973-81 Camaro models. Manufactured to factory specifications and designed to replace a broken original K7380 1973-81 ..

## 1967 Console Seat Belt Clins

These console seat belt clips are used to retain the seat belt buckle assembly when the belts are not in use. These clips attach to



are die-stamped steel and triple chrome-plated. Note: Screws not included. 18.99 pr 3913682 1967

#### 1968-69 Console Seat Relt Bracket

Keeping your seat belts where they belong when not in use and having a place to put them is what this part is all about. Fits directly into the console of a 1968-69 Camaro. The seat belts attach to this bracket keeping them in

place until they're used again. 3919198 1968-69 12.99 ca



### 1970-72 Console Latch and Button 🔥

OER® reproduction of the 1970-72 Camaro console latch and button 3972993 1970-72 30 00 00

#### 1968-69 Console Hardware Kit 🕮

This console assembly trim screw kit contains enough screws nuts and washers to assemble or reassemble an OER roduction or original



as original Note: Console gauge assembly screw kit sold senarately





#### 1967-69 Console Ashtrav Lid

Correct reproduction die-cast ashtray lid including correct grain. Can be painted to the desired color by using OER® color matched acrylic lacquer paints (see index). This product may be added to your existing original console or installed on OER®

3898867	1967		29.99 c
3929928	1968-69	black	19.99 c



#### 1997-02 Ashtrav Lid

Reproduction console ashtray lid. Installs between the shifter and the cup holder. Available in graphite

15016 15017 152958	1997-99 2000-02 2000-02	graphite – repro MT ebony – repro MT ebony – repro AT	29.99	ca
--------------------------	-------------------------------	---	-------	----





#### 1967-81 Console Door Rumner

Eliminate the rattling of the console door with these high-quality reproduction rubber bumpers. Each bumper set is designed to replicate the original configuration and replaces the original exactly. Installs

A4250 1967-81

in 1/4" diameter hole. Sold in pairs.



#### 1997-02 Console Door/Ashtrav Bumper This is a correct reproduction console door and console

ashtray cover bumper for 1997-02 Camaro models. Sold individually, use as required. 17007965 1007.02

17997865	1997-02	console ashtray	





## 1967-72 Console Ashtray Lid Hinge Pins

	in proper alignment and working	
3893867	1967	7.99 set
3919075	1968-72	4.99 set





#### 1967-72 Console Ashtray Lid Springs Reproduction console ashtray lid springs for 1967-72

Camaro models are used to securely hold the ashtray

nu open or	Closed.		
3842306 3929942	1967 1968-72	6.99 pr 6.99 pr	

#### 1973-81 Console Door Latch Correct replacement

assembly for the often broken or missing original. For all 1973-81 Camaro consoles with push-in style latches 478567 1973-81



#### 1973-81 Rear Console Cover Plate 🔥

Reproduction console cover plate designed for 1973-81 Camaro models. This reproduction will help make your original or reproduction console look like new. Features correct grain and fits like a glove! Manufactured by OER®.

1973-81



#### 1997-02 Console Coin Holder

Genuine GM coin holder that fits inside the console and holds small change. G4415 1997-02 32.99 ca



#### 1997-02 Center Console Storage Tray Reproduction center console storage tray for 1997-02

Camaro and Firebird models. Each tray will replace a missing or damaged original.

A930010 A930011	1997-99 2000-02	graphite	



1997-99 Console Switch Rezel Reproduction convertible top switch bezel mounted

on the console for 1997-99 Camaro models 152959 1997-99











gm

# COMPONENTS CONSOLE ď

#### Consoje Repjacement Parts



### 1967-71 Console AT Indicator Ruth

This bulb is correct for automatic transmission shift pattern illumination. Installs under the shift plate and lights up the shift pattern indicator.

168	1970-71	1.99 ca
1445	1968-69	
1895	1967	




## 1973-81 Console Glove Box Assembly

OER® reproduction console glove box that fits directly into console area and provides space for storage. Includes the plastic top lid portion for easy mounting of original or reproduction padded console lid.

478562 1973-81





#### 1969 Plug-n-Chug Drink Holder The Plug-N-Chug dashboard drink holder installs in

seconds by sliding your ashtray out and sliding the show or just cruising in your daily driver, you'll find this standard size double drink holder a welcome addition to your cockpit. Best of all, it installs with absolutely no modifications to your vehicle. During the show, simply unplug the drink holder and plug the original ashtray back in its place for an original interior appearance. Upholstered in a variety of colors with automotive grade vinyl.

Note: Specify black, dark blue, dark green, graphite, medium green, orange, or red when ordering. HH1004 1969 plug-n-chug ..

Add storage to your classic Camaro with absolutely NO modifications to your vehicle!









#### 1967-73 Cup Holder Consoles

Classic Consoles center consoles are designed and made specifically for 1967-73 Camaro models with bucket seats only. Constructed of automotive grade vinvl and double stitched with commercial nylon thread, this accessory console is an extremely durable and practical way to add storage to your classic Camaro with absolutely no modifications to your vehicle. Comes standard with nicely padded lift up armrest, fully lined interior and drink holders. Choose between the Humphugger consoles designed for 1967-73 models without factory installed consoles, or the saddle console designed for 1967-69 Camaro models with a factory installed console. Available in Camaro interior colors Please specify 2 or 3 letter color code when ordering.

Humphugger Design				
For Models without Factory Ce HH1001 1967-73 without c				
Saddle Decian				

For Models with Factory Console models. Medium Gold and green colors oreen color for 1968-69 models HH1010 1967 with console.... 190.99 ea

1968-69



#### 1973-81 Armrest w/Drink Holder

Add the cup holder that GM left out of the 2nd Gen Camaro with the Holdster™ armrest replacement. This is not a plastic cap, but rather a new padded armrest and king size drink holder complete with a new factory hinge. Installation is simple, remove your old armrest and hinge and mount the Holdster™ in its place. Upholstered in black vinyl and includes a matching black drink holder trim ring to match the original vinyl of your interior. Want to customize the Holdster™ to match your vehicle? Choose from 5 different color coordinated cup holder trim rings (red, blue, silver, camel, or gold) to create your own look. Also available without cup holder.

HH1012 1973-81...



#### 1982-92 Replacement Style Armrest

Make driving more comfortable in your third gen with this padded armrest replacement for 1982-92 Camaro models. The "armrest" is manufactured using new foam padding and comes upholstered black automotive grade vinyl to match your interior. This is not a reproduction cap, but rather a replacement style padded armrest that does away with the stock latching system. Installation is simple, remove your old armrest from the factory hinge and mount the new armrest using the 3 enclosed screws.

HH1006 1982-92 99 99 69



#### 1982-92 Armrest w/Drink Holder

Add the cup holder that GM left out of the 3rd Gen Camaro with the Holdster<sup>TM</sup> armrest replacement. This is not a plastic cap, but rather a new padded armrest and king size drink holder complete with mounting screws. Installation is simple, remove your old armrest from the factory hinge and mount the Holdster<sup>TM</sup> to the factory hinge using the 3 enclosed screws. Upholstered in black vinyl and includes a matching black drink holder trim ring to match the original vinyl of your interior. Want to customize the HoldsterTM to match your vehicle? Choose from 4 different color coordinated cup holder trim rings (red. blue, silver, or gold) to create your own look. HH1011

1982-92

HH1002

with console 190 99 ea



#### **Console Replacement Parts**





3075877



3893863



3040501

3021805

#### 

#### 1967-81 Console Shift Plates for Manual or Automatic Transmissions

Reproduction console shift plates for 1967-81 Camaro models. Available for either manual or automatic transmissions and feature chrome outer trim. Shift plates will install on original GM or reproduction consoles. Shift patterns and screws are available separately. The 1968 shift plates feature the correct gunstock walnut woodgrain running vertically along the insert and the 1969 shift plates feature the correct cherrywood woodgrain. running vertically along the insert. Automatic Transmission Shift Plat

Manual Transmission Shift Plates				
3921895	1967		59.99 ca	
3921800	1968		49.99 ca	
3949537	1969	cherrywood	54.99 ca	
3975874	1970-71	4-speed	74.99 ca	
3991787	1972	4-speed	74.99 ca	



#### 1967-81 Console Shift Plate Screws

Includes set of 4 screws used to mount the shift plate to the console. Each screw is specially designed for mounting the console shift plate. The early 1967-69 screws are chrome while the 1973-81 style is black as original. K490 1967-69 4 screws. 3 99 set 4 99 set 4 screws

П	3893863	1967	2 piece	54.99 ca
П	3921805	1968	walnut	49.99 ca
П	3949591	1969	cherrywood	49.99 ca
П	3975877	1970-72		79.99 ca
П	6264779	1973-78		89.99 ca
н	14015852	1979-81		89.99 ca

#### 1968-69 Auto Shift Lamp Mounting Plate

Reproduction stamped steel plate which fits beneath the shift plate. Lamp plates



3919162 11 99 ca 1968-69



#### 1983-92 Trans Shift Plate

Replace your damaged automatic or 5-speed shifter replate with these accurate reproduction transmission shifter plates for 1983-92 Camaro models. 1983-89 plates feature white lettering, 1990-92 plates have yellow lettering as original. Available for automatic

transmissic	n or 5-speed	models.	
TG8389	1983-89		149.99 ca
TG83895	1983-89		159.99 ea
TG9092	1990-92		149.99 ca
TG90925	1990-92	5-speed	149.99 ca

113:



#### 1982-92 Leather Wrapped Park Brake Lever

OER® reproduction of the factory original leather wrapped park brake handle that will fit a wide variety of 1982-92 Camaro models when a leather grip is desired. Each handle is manufactured in injection molded plastic and hand wrapped in genuine leather for an authentic original appearance. An exact replica of the handle GM originally installed on 1982-92 Camaro models equipped with the leather wrapped steering wheel option or when an upgraded leather feel and cosmetic upgrade is desired

14089468 1982-92 with leather.... 79.99 ea



#### 2000-02 Console Trim Plate Assembly

Reproduction center console trim plate assemblies for 2000-02 Camaro models. Available for automatic or 6-speed manual transmissions. For manual transmissions, choose between either a bare or complete trim plate. Bare trim plates must reuse their existing shifter boot, shifter boot ring, ashtray lid, ashtray insert, and cigarette lighter assembly. Where as on the complete trim plate, these items are included.

Note: Ashtray light bezel, ashtray lid spring and storage tray not included with both MT versions.

Reproduction - Manual Transmission 109.99 ea A9400160 2000-02 bare.. A9400161 2000-02 complete. 169 99 ca













## BLANKONEDO CONBOLE ď

748817 1968

748818

1969

#### Console Shift Plates



#### 1968-69 Console Shift Plate Insert 🔥 OER® Reproduction woodgrain inserts. Each insert features the original walnut or cherrywood pattern.

Apply this insert over		
the old insert and reap	ply. Simply peel and a	apply!
748820 1968 walr	ut auto trans	6.99 ea
		6.99 ca
748822 1969 cher		6.99 ca
748823 1969 cher	rywood manual trans	6.99 ea



#### 1968-69 Console Shift Plate Insert 🔥

Reproduction of the console shift plate woodgrain insert with the original type metal backing. The metal backing allows the woodgrain plate to be affixed to your original shift plate eliminating the possibility

748819	1968	manual trans	11.99 ca
C653	1969	manual trans	11.99 ca



#### 1968-69 Console Forward Plate Insert

Reproduction of the original style walnut or cherrywood woodgrain insert for 1968-69 Camaro models. Each woodgrain replacement insert is die-cut and features pre-drilled holes for the console emblem. The grain runs vertically, as original. Renew this commonly peeling, chipped, or burned original by simply applying this insert over the original woodgrain, or remove the old woodgrain and apply the adhesive backed insert onto your console plate. Each insert installs with simple peel off and apply installation.

1968-69	Console	Forward
---------	---------	---------

#### Panel Plate

Forward console plate featuring correct woodgrain and mounting studs. Each console panel plate is manufactured to exact factory specifications and features the correct color walnut or cherrywood pattern on the plate. Note: Emblem is

available separately

392

394



1826	1968	walnut	26.99	ea
19586	1969	cherrywood	26.99	ea

#### 1970-72 Console Forward Insert

Reproduction of the console shift plate insert for 1970-72 four-speed models. This insert will become faded over time. Renew this commonly peeled or burned original by simply applying this over the original or peel off the original and reapply. K031 1970-71



#### 1973-81 Auto Shift Plate Insert

K032 1972

This is a high-quality reproduction of the engine turned shifter plate insert that fits 1973-81 Camaro models with an automatic floor shifter Renew this commonly neeled or burned original by simply applying this over the original or peel off the original and reapply. 14605 1973-81



#### 1968-69 Forward Console Plate Emblem Small die-cast reproduction chrome-plated emblem that fits

directly on the forward section of the console. This is emblem for all 1968-69 consoles which were not originally equipped with console gauges. 3918614 1968-69





#### 1967 Auto Shift Plate Lens

Reproduction injection molded clear plastic lenses for 1967 Camaro models with 2-speed, 3-speed or automatic overdrive transmissions. Features all gear indicator lettering in the correct translucent green coloration. 3893874 1967 Powerglide, OER® ..... TH350/TH400, OER® 7.99 ca 3086833 1967 7.99 ea 1967 overdrive.... 20.99 ca



#### 1968-69 Auto Shift Plate Pattern

Injection molded reproduction clear plastic lens for 1968-69 models with automatic transmission. Features all gear indicator lettering in the correct translucent green. The S120 shift plate pattern is for overdrive transmissions. S150 shift plate pattern is for a reverse valve body installed in a 3-speed

3919160	1968-69	Powerglide	8 99 ca
3919161	1968-69	Turbohydramatic	
S120	1968-69	with overdrive trans	24.99 ea
S150	1968-69	reverse shift	37.99 ca

### 1973-81 In-Dash Shift Plate

Replace your faded in-dash shift plate with one of these peel-and-stick plastic reproductions! For 1973 polish for tu auton

1515

1516

	Camaro moc		L.
hed	plastic plate	is available	L.
rbo	350/400 or o	overdrive 15155	15167
nati	e transmissio	on.	<u> </u>
5	1973-81	turbo 350/400	. 12.99 ea
7	1973-81	overdrive	12.99 ca

6.99 ca

6.99 ca

#### 1968-69 Camaro Auto Console Center Shift Plate

original center shift plate insert designed for 1968-69 Camaro models with automatic transmissions Includes original type flat black paint with raised chrome edges. This center shift plate will fit original and reproduction shift plates.





#### 1967-69 Rear Console Lens and Reflector Exact injection molded translucent polypropylene

Replace your melted, bubbled, or discolored original with these excellent reproductions.

3893869 3919077 191991	1967 1968-69 1968-69	lens OER® lamp reflector	10.99 8.99 9.99	ca



#### 1968-72 Shift Plate Seal Set

Shift plate seal set for 1968-72 consoles with automatic transmissions. Manufactured with compression molded neoprene and include molded in steel inserts as original. The mounting holes are precut for easy installation. K51 1968-72 21.99 set



#### 1967 Auto Shift Lens Backing Plate 🔥

Reproduction black backing plate originally installed directly below the shift plate lens on all 1967 automatic transmission console shift plates. This high-quality reproduction plate will install as original. 3893875 1967



#### 1968 Manual Shift Plate Slider Retainer

Reproduction shift plate slider retainer which is used to mount the shift plate slider to the shift plate. This retainer was originally installed on all 3-speed and 4-speed 1968 Camaro models, Manufactured by OER®. 3010158 1968.....



#### 1968-69 Console Shift Plate Emblem 🔥 OER® reproduction 3-speed or 4-speed emblem

originally installed with 1968-69 manual transmission console shift plates. 2010121 1968-69 3-speed...... 14.99 ea 3919122 1968-69 4-speed.. 14.99 ca



#### 1968-69 Five-/Six-Speed Shift Plate

Have you swapped a modern overdrive gearbox into your classic? Finish the job with one of these console shift pattern emblems! Choose from 5- or 6-speed shift patterns, available in laser etched on polished stainless steel or in black with white for an OE appearance. Mounts with high-quality 3M adhesive tape. Stainless Steel

1010451	1968-69	6-speed	36.99	ca
OE Style				
1010452	1968-69	5-speed	29.99	ea
1010453	1968-69	6-speed	29.99	ca



#### 1967 Shift Plate Slider Retainers

Reproduction shift plate slider retainers for 1967 Camaro models with automatic or manual trans consoles. This holds the sliders in place on the shift

plate. Ir	icludes 2 r	etainers as shown.	
K754	1967	auto or manual trans	8.99 pr



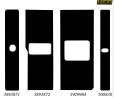
lens on all 1968-69 consoles. This reproduction is manufactured by OER® and will fit original consoles or reproduction consoles. Each plate is finished in the original black color. 3921803 1968-69 10.99 69



#### 1967 Shift Plate Bulb Retainer

Excellent quality reproduction shift plate bulb retainer originally installed on all 1967 automatic shift plates. Inserts directly below the shift plate area. The lamp socket installs directly into the retainer.

3893876 1967... 11.99 ea



#### 1967-81 Console Shift Plate Slider 🔥

Shift plate slider which is precision die-cut from black polypropylene as original. The die-cut slider features

a precision	cut hole for	the shifter opening.		
3893871	1967		5.99	
3893872	1967	manual	6.99	ca
3929984	1968	with 4-speed	5.99	ea
500838	1973-81	automatic	9.99	ca













#### Gearshift Boots



#### 1967-69 Shift Plate/Retainer/Boot Kit

Reproduction shift boot, shift plate, and retainer for all 1967-68 Camaro 3- and 4-speed and 1969 Camaro 3-speed manual transmission models without a floor console. Kit includes mounting hardware.

3 Piece Kit with Mounting Screws
R671 1967-69 MT w/o console 87 99 kit

Individue	d Componer	uts		
3893853	1967-68	4-speed boot only	28.99	ca
3893853	1967-69	3-speed boot only	28.99	ca
3893854	1967-69	retainer only	19.99	ca
3893855	1967-69	shift plate only	44.99	ca



#### 1967-69 Console Shift Roo

Originally installed on 1967-68 Camaro models with 4-speed manual transmissions and 1969 3-speed models. For Camaro models originally equipped with factory consoles. Not for use on non-console models. 3074526 1967-68 4-speed ...... 25.99 ea 3974526 1969 3-speed. 25 99 ca



#### 1969 4-Speed Hurst Shift Boot

Originally installed on 1969 Camaro models with 4-speed Hurst shifters. This is an exceptional reproduction which will work well with all original Hurst shifters. For models with console or without console applications.



#### 1970-81 Manual Upper Shift Boot \wedge Originally installed on 1970-81 Camaro models with

3-speed or 4-speed manual transmissions. Shift boot retainer available separately. It is recommended to replace the shift boot retainer when installing the upper shift boot. 3973966

GEARSHIFT BOOTS





#### 1982-02 Lower Shifter to Shift Tunnel Root

Reproduction lower shifter boot for 1982-02 Camaro models. Manufactured to factory specifications with pre-punched mounting holes. This is the lower boot that is bolted to the shift tunnel.

152954	1982-92	T5 – 5-speed	
152955	1993-02	T56 – 6-speed	



#### 1993-02 Manual Shifter Boot Ring 🔥

Reproduction manual shifter boot ring. If your ring was damaged while servicing your shifter, replace it with one of these reproductions.



#### 1967-68 Four-Speed Console Seal Cover

OER® reproduction console seal cover originally installed on 1967-68 Camaro models with a factory 4-eneed manual transmission console 3903522 1967-68 4-speed...... 9 99 69



#### 1968 Four-Speed Upper Shift Boot Seal Originally installed on 1968 Camaro models with

4-speed manual transmissions. For Camaro models originally equipped with factory consoles. This is the upper seal. K449 1968 4-speed



#### 1970-81 Lower Shift Boot Seal

Replace your rotted or missing lower shift boot with this quality reproduction. It will fit all 1970-81 Camaro models with manual transmissions 3990467 1970-81 19 99 ca



#### 1967-69 Three- and Four-Sneed Root Retainer Plate

Reproduction shift boot retainer plate for all 1967-68 three-speed and 1969 four-speed with console shift boots (3974526). Produced in high grade die-cut steel. All mounting holes are pre-punched in correct

diameters	and locations	3.	
3893877	1967-68	4-speed	19.99 ea
3893877	1969	3-speed	19.99 ea

0790055

#### 1969 Hurst Gearshift Boot Retainer Plate Reproduction type shift boot retainer plate for shift

boots. These plates are available in chrome for models without console or black for models with consoles. Both retainer plates will fit either application.

0790055 1060 chrome...... 16.99 ea 9780054 1969 black ..... ..... 12.99 ea



#### 1970-81 Gearshift Boot Retainer Plate

OER® shift boot retainer plate for use with all 3- or 4-speed transmissions. An exact replacement for virtually all manual transmissions for 1970-81 models. 3973970 1970-81

COMPONENTS

3108N00

#### **Console Components**



#### 1969 Manual Shift Tunnel Black plastic tunnel is located directly below the shift

plate and extends downward to the rubber shift boot. This reproduction is manufactured in a precision thermal vacuum formed black ABS plastic material. Note: For use with floor consoles only.



#### 1970-72 Manual Shift Tunnel

This excellent quality reproduction from OER® duplicates the shift tunnel for 1970-72 Camaro models with manual transmissions. Manufactured as original in black ABS plastic material

973964	1970-72	29.99 ea



#### 1973-81 Manual Shift Tunnel

Reproduction shift tunnel assembly installed on all 1973-81 Camaro models with 3-speed or 4-speed transmissions. The tunnel is reproduced to exact factory specifications for a precise and snug fit. The shift opening holes line up exactly. Manufactured in ABS materials. Features the correct hot stamped raised chrome trim and metal reinforcements on all four mounting screw holes.

Note: For use with floor consoles only. 1973-81 44 99 ca 478571



#### 1967-81 Console Gauge Wiring Harnesses

Console gauge wiring is made easy with Classic Industries® console gauge wiring harnesses for 1967-69 Camaro models. Each harness is produced with original color wires and correct terminals.

#### Console Gauge Wiring Conversion Kits

Includes console wiring from gauges to conversion harness and the conversion harness to the main under dash harness. Features correct terminals. tant: There is not a conversion harness fro

shift AT or MT to MT console shift with gauges. Front snijt AI or MI 10 MI console snijt with gauges. From lighting, engine and under dash harnesses must be ordered senantely and replaced for this application

CA6705K	1967	floor shift MT	173.99	
CA6706K	1967	console shift AT	168.99	kit
CA6709K	1967	column shift AT	208.99	
CA6805K	1968	floor shift MT	173.99	
CA6806K	1968	console shift AT	168.99	kit
CA6809K	1968	column shift AT	208.99	
CA6905K	1969	floor shift MT	173.99	kit
CA6906K	1969	console shift AT	193.99	kit
CA6909K	1969	column shift AT	169.99	kit

#### Console Gauge Conversion Harnesses Each conversion harness is used to connect the console

gauge wiring to the under dash harness. It must be used in conjunction with the console gauge harness. ote: There is not a conversion harness from column shift AT or MT to MT console shift with gauges. Front lighting, engine and under dash harnesses must be ordered

separately a	separately and replaced for this application.					
		AT Console Shift				
CA6709E	1967	-	129.99	ca		
CA6809E			129.99			
CA6909E	1969		129.99	ca		
		AT Console Shift				
CA6706E	1967	-	114.99			
CA6806E	1968		114.99			
CA6906E	1969		114.99	ca		
MT Floor Shift to MT Console Shift						
CA6705E	1967		114.99			
CA6805E	1968		114.99			
CA6905E	1969		114.99	ca		
Console Wiring Harnesses						

These harnesses are manufactured for all Camaro models with or without factory gauges. Each harness is noted either with or without factory gauges and

reatures the	contect o	riginal color and gau	ge wires.
Without Co	onsole Ga	uges	
CA70654	1967	ÄT	57.99 c
CA70656	1967	MT	19.99 e
CA85113	1968	AT	57.99 c
CA85112	1968	MT	19.99 e
CA97578	1969	AT	57.99 c
CA97580		MT	19.99 e
CA01595	1970-73	AT	46.99 e
CA93713	1979-81	AT shift indicator	19.99 e
With Cons	ole Gauge	25	
CA70655	1967	AT	88.99 c
CA70657	1967	MT	67.99 c
CA85114	1968	AT	88.99 c
CA85115	1968	MT	67.99 c
CA97579	1969	AT	88.99 c
CA07501	1060	MT	67.00 -



#### 1967-81 Clock Harness

A correct reproduction clock harness for Camaro models. May be installed when replacing original wiring or when installing a factory clock in a Camaro which was not originally equipped with a clock.

CA05717	1980-81	dsh clk & glve bx lt	34.99	ea	
CA01548	1970-79				
CA97523	1969		39.99		
CA85143	1968-69	ensle mounted clock			
CA70686	1967	ensle mounted clock			

C

Ċ



#### 1967-69 Console Gauge Oil Line

Correct oil line which is required to allow the oil gauge to operate correctly, 51" long. 3006102 1967-69 6 99 00



#### 1967-69 Nil I ine Block Fitting

Original style oil line block fitting with sleeve and nut, used to adapt oil line to the engine block for a console oil gauge. KW321 1967-69



#### 1967-69 Small Block Oil Line Fitting

Reproduction small block oil line fitting for Camaro models with correct markings, Includes: tall engine block coupler fitting, oil line compression bushing, and nut. Can be used for almost any mechanical oil gauge, Brass, 3/4" tall, A9100218 1967-69. 14 99 es



#### 1967-69 Big Block Oil Line Clip

Reproduction stamped steel oil line clip for 1967-69 Camaro models with a big block engine. This clip mounts to the rear exhaust manifold bolt and guides the oil line to the gauge from the oil fitting on the oil filter mounting boss.

1967-69 big block 18 99 ca











# BLUSCOMOD STOSNOD ď

DABH

m

#### **Accelerator Parts**



#### 1967-69 V8 Accelerator Pedal Assembly This is the accelerator assembly from the firewall for

all V8 vehicles. Includes the accelerator pedal, pedal mount pin and spring, accelerator rod, rod to firewall support with bushings and throttle arm. Reproduction Accelerator Pedals

K1520 1967-69 6 cylinder..... K1520 1967-69 V8 with dual carb... 59.99 ea 59 99 ca

OER® Reproduction Accelerator Pedals V8 K519 1968-69 V8 w/o cowl induction 69.99 ea K 520 1969 V8 w/cowl induction ... 49.99 ea



#### 1967-81 Accelerator Pedal Pad and Trim

Reproduction accelerator pedal pad and trim for 1967-81 models. Pad features correct ribbed design and mounts directly to the accelerator arm. 1967 pedal pad includes a steel back plate. Trim is finished in stainless as original. Accelerator Pedal Pads

3909978 steel backed, OE style 12.99 ea 1968-81 injection molded..... K919 6.99 ca Accelerator Pedal Pad Trim Plate



#### 1970-71 Accelerator Pedal Pad Some 1970-71 Camaro models originally equipped

some 1970-11 Camaro models originally equipped with a high-performance 350 engine with a floor mounted accelerator pedal pad. This pad was only installed on special Z28 350 high-performance vehicles and is longer than the standard pad. Features the correct

17.99 ea 13.99 ea 2.99 ea



#### 1967-69 Billet Accelerator Pedal Assemblies

Add a touch of class to the interior of your Camaro with one of these CNC-machined cable style accelerator pedal assemblies from Billet Specialties. These pedals convert your old linkage to a more modern cable style linkage giving you additional firewall clearance and smoother operation. They install in the factory location with the existing hardware.

Note: Throttle cable not included. B199160 polished .. 169 99 ca B199165 161 99 ca



#### 1967-69 Billet Aluminum Pedal Pads These CNC-machined pedal pads are specifically designed to compliment your Billet Specialties gas pedal. Each pad includes all the stainless steel hardware needed for a quick and clean install.

Gas Pedal P	ad	
B199260		
B199265	black	61.99 ea
Automatic E	rake Pedal Pad	
B199460	polished	61.99 ca
B199465	black	62.99 ea
Brake/Clutc	h Pedal Pad	
B199360	polished	64.99 ca
B199365	black	49.99 ea
E-Brake Pea	lal Pad	
B199660	polished	57.99 ca
B199665	black	52.99 ca



#### Billet Throttle Assemblies

These billet throttle assemblies have an anodized finish with machined highlights and are available in gray and black. Throttle assemblies are fully adjustable and feature uniquely designed molded rubber inserts, with a spring loaded gas pedal. Sets include pedal covers that don't require drilling for installation. Made in USA.

	1967-69 1970-81	black black		264.99 ea 264.99 ea
Throttle P146 P171 P147 P172	Assemblies 1967-69 1970-81 1967-69 1970-81	black black black black black black	automatic automatic manual	396.99 set 396.99 set 468.99 set 468.99 set





#### 1967-02 Aluminum Pedal Cover Set

These aluminum pedal covers are unique to the market, as they actually bolt-on to your pedal, not clamped. Manufactured with a hard coat black anodized inner and a brushed aluminum outer to completely replace the pedal pads. Includes: the pedals, hardware, and instructions. The 1967-69 dead pedal has an access hole to accommodate the dimmer switch.

Note: Use rubber soled shoes for better grip. Manual Transmission

M11012	1970-72	exc. Z28		
M11802	1970-72	Z28 only		
M11012	1973-77	3.25" clutch pdl	149.99	set
M13002	1976-81		149.99	
M15004	1993-02		149.99	set
	Transmissi			
M14004	1993-02		144.99	set
Dead Peda	ı			
M12010	1967-69		54 99	00





140.00 ---

#### Billet Pedal Covers Designed to match billet throttle assemblies for 1967-

81 Camaro, Firebird and 1968-74 Nova, Pedal covers feature an anodized finish with matching highlights. Available in black, gray with uniquely designed rubber inserts. No drilling is required. Available for manual and automatic applications. Made in USA.

P135 black automatic..... P137 black manual 114 99 ca



#### 1982-02 Accelerator Pedal Pad

Reproduction accelerator pedal pad for 1982-02 models. 1993-02 features correct honeycomb pattern. Fits all models 152956 1982-92 . 14.99 са C95210 1993-02 accelerator pedal... 14.99 ea

#### Accelerator Parts



#### Barefoot Accel Pedal/Dimmer Cover

Stomp on it in true retro style with this groovy barefoot accelerator pedal and dimmer switch cover. This far out pedal covertakes you back to the psychedelic sixties every time you drive your Chevrolet. Chrome cover mounts over your existing accelerator pedal and is accented in black. Mounting bracket and screws included.

\$8520 barefoot accelerator pedal....... 18.99 ea barefoot dimmer switch 6.99 ca \$8521



#### 1967 Accelerator Pedal Bushings 🔥

This pair of bushings will eliminate excessive play in the gas pedal pad while promoting a smoother, more even operation.



#### 1967-81 Accelerator Pedal Tension Spring Reproduction original type tension spring that will

enable your gas pedal pad to position itself properly. The spring attaches under the pedal pad and attaches to the rod assembly to keep the pedal angled correctly. 1967-81



#### 1967-72 Accelerator Pedal Rod Support

OER® reproduction and Genuine GM accelerator pedal rod supports for 1967-72 Camaro models. Steel versions also includes bushings.

OER® Rep 3924409 3863501	1967 1968-69	steelplastic	20.99 e 16.99 e
Genuine G G7181	iM 1970-72	standard models	13.99 e

#### 1967-91 Accelerator Pedal Mounting Pin

#### This special mounting pin is just what you need to correct a loose accelerator pad. Allows the pad to attach to the accelerator arm correctly and tightly. This pin is not for 1970-71 Z28 floor mounted accelerator pads.




#### 1967-69 Accelerator Pedal Rod

Reproducti					
Camaro m	odels. This	s rod cor	nects	between	the
throttle arm	and the ac	celerator	pedal.		
3909980	1967-69	V8		29 99	ea

3909980 1967-69 V8 14318 1968-69 dual carb/6 cvl	
	29.99 ea

#### Universal Accelerator Rod OER® universal accelerator rod. This rod is needed

when modifications will not allow the use of the original rod between the accelerator pedal lever and the carburetor. Bend and shape as needed. Adjusts 12" to 14", Measures: 14-1/2" long. AL124 universal.....



#### 1967-69 OE-Style Accelerator Rod 🔔

Correct reproduction accelerator rod and swivel assemblies for 1967-69 Camaro models. This piece is commonly bent or broken after years of use. Service replacements for some applications. Can also be used for custom/aftermarket intake and carburetor applications.

I			small block	29.99 ca
		Intake/Quad 1967-69	frajet small block	24.99 ea
	Low Rise L KW6362	Intake/Quad 1968-69	frajet small block	24.99 ea
		Intake/Holl 1968-69	ey small block	32.99 ea
		Intake/Quad 1967-69	rajet big block	39.99 ea
l		Intake/Holl 1968-69		32.99 ea



#### 1967-69 V8 Accelerator Throttle Lever Correct reproduction of this long discontinued GM

throttle arm. This item will replace your worn out or missing original. Available for all 1967-69 V8 Camaro models with or without cowl induction. Includes the clamp bolt and nut.

6.0					
3959	113	1969	with cowl induction	20.99	ea
39235			except cowl induction	19.99	
39125		1967	small block	18.99	
		1967	big block		

#### 1967-69 Throttle Lever Arm Pinch Bolt

Correct reproduction accelerator throttle lever to nedal rod pinch bolt kit, includes one 1/4"-20 x 1-1/4" Grade 5 bolt, nut, and washer. 154214 1967-69... 2 99 00



#### 1967-69 Accel. Rod Grommet and Sleeve Reproduction grommet and sleeve unit where rod fits

into the linkage. This grommet routinely deteriorates due to engine heat or chemical spillage. Replacing the grommet will keep your throttle rod from becoming loose or sloppy. K521

1967-69	2 required	3.99	se
8		Œ	÷
403	929 A97005	04	٨

#### 1968-75 Accelerator Control Cable Retainer OER® reproduction of the correct retainer used to hold

the accelera	tor control o	able. This retainer s	lips over
the cable ar	d clips into	the hole on the ac ually, I required per	celerator
403929	1968-69	6 cylinder	
A9700504	1969	with CrossRam	
403929	1970		4.99 ca
403929	1971	8 cylinder	
403929	1972-75	all	4.99 ca

#### 1968-70 Accelerator Spring Bracket

Retainer bracket which mounts on top of the coil bracket was for 1968-70 Camaro models with small block engines and Rochester Q jet carbs. C307911 1968-70...



#### 1970-71 Accelerator Pedal Ball Stud Reproduction pivot ball stud for 1970-71

Camaro/Z28 models with special high-performance 350 engine. 1/4"-20 x 1-1/2 Studs can break after years of use and may need to be replaced. 2 required. Note: May require washer for proper height. 4868300 1970-71 reproduction





o

Ŗ٥

CONSOLE















## ž Ξ П ŀ

#### Brake/Clutch Pads

#### 6 Piece Pedal Pad and Trim Kit Includes a parking brake, brake, P5005 and accelerator pedal pad with the appropriate matching trim plates.

#### 8 Piece Pedal Pad and Trim Kit



clutch, and accelerator pedal pad with the appropriate matching trim plate.

#### 1967-81 Pedal Pad Kit with Trim Plates

This kit is designed to replace pedal pads and trim plates on any 1967 through 1981 Camaro (except 1970-71 Z28 with floor mounted gas pedal). Some brake pedal pad kits include a standard style brake pad while others include a brake pad that features a stainless emblem that says "DISC BRAKES" in the center of the pad. Each 6 piece auto trans kit includes a parking brake, brake, and accelerator pedal pad with the appropriate matching trim plates. Each 8 piece manual trans kit includes a parking brake, brake, clutch, and accelerator pedal pad with the appropriate matching trim plate.

Nole: *Except 19/0-/1 Z28 with floor mounted accelerator pedal.				
Auto	matic Tra	ansmission – 6 Piece Pedal Pad and Trim Kit		
Drum Br	akes			
R5004	1967-68	all, with "PARK" on parking brake pedal 29.99 k		
R5002*	1969-81	with drum brakes	it	
Disc Bra	kes			
R5005	1967-68	all, with "PARK" on parking brake pedal 29.99 k		
R5003*		with "disc brakes" emblem		
R5002*	1969-81	without "disc brakes" emblem	ıt	
		smission – 8 Piece Pedal Pad and Trim Kit	н	
Drum Br	akes		•	
Drum Br R5006	akes 1967-68	all, with "PARK" on parking brake pedal 32.99 k		
Drum Br R5006 R5008*	1967-68 1969-71	all, with "PARK" on parking brake pedal	it	
Drum Br R5006 R5008* R5010	akes 1967-68 1969-71 1972-81	all, with "PARK" on parking brake pedal 32.99 k	it	
Drum Br R5006 R5008* R5010 Disc Bra	akes 1967-68 1969-71 1972-81 kes	all, with "PARK" on parking brake pedal	it	
Drum Br R5006 R5008* R5010 Disc Bra R5007	1967-68 1969-71 1972-81 kes 1967-68	all, with "PARK" on parking brake pedal	it	
Drum Br R5006 R5008* R5010 Disc Bra R5007 R5009*	1967-68 1969-71 1972-81 kes 1967-68 1969-71	all, with "PARK" on parking brake pedal	it it it	
Drum Br R5006 R5008* R5010 Disc Bra R5007	1967-68 1969-71 1972-81 kes 1967-68	all, with "PARK" on parking brake pedal	it it it it it	

#### 1970-71 Z28 Pedal Pad Kit with Trim Plates

This kit is designed to replace pedal pads and trim plates on 1970-71 Camaro Z28 with floor mounted accelerator pedal. Some brake pedal nad kits include a standard



style brake pad while others include a brake pad that features a stainless emblem that says "DISC BRAKES" in the center of the pad. Each 5 piece auto trans kit includes parking brake, brake, and accelerator pedal pads with the appropriate matching brake trim plates. Each 7 piece manual trans kit includes parking brake, brake, clutch, and accelerator pedal pads with the appropriate matching brake and clutch pedal trim plates.

te: Floor mounted accelerator pedal trim plate not included and sold separately. E Disea Dadel Dad and Tris

	Drum B				
ı	R5019	1970-71	Z28 with AT	42.99	kit
ı	Disc Bra	kes			
ı	R5016	1970-71	Z28 with AT	38.99	kit
ı	Ma	nual Tra	nemission - 7 Piece Pedal Pad and Trin	n Kit	

R5017 Disc Brakes R5018 1970-71 Z28 with MT and 3" clutch pedal... 46 99 kit



#### 1967-81 Pedal Pad Kit without Trim Plates

This kit is designed to replace pedal pads only on any 1967 through 1981 Camaro (except 1970-71 Z28 with floor mounted gas pedal). Some brake pedal pad kits include a standard style brake pad while others include a brake pad that features a stainless emblem that says "DISC BRAKES" in the center of the pad. Each 3 piece auto trans kit includes a parking brake, brake, and accelerator pedal pad. Each 4 piece manual trans kit includes a parking brake, brake, clutch, and accelerator pedal pad. Note: \*Except 1970-71 Z28 with floor mounted accelerator pedal.

	Automati	c Transmission – 3 Piece Pedal Pad K	it
Drum Bi	rakes		
38332	1967-68	all, with "PARK" on parking brake pedal	13.99 k
38333*	1969-81	with drum brakes	13.99 k
Disc Bra	kes		
38344	1967-68	all, with "PARK" on parking brake pedal	19.99 k
38334*	1969-81	with "disc brakes" emblem	19.99 k
38333*	1969-81	without "disc brakes" emblem	13.99 k
	Manual	Transmission - 4 Piece Pedal Pad Kit	
Derem De	eaker		

38353*	1969-71	w/o "disc brakes" emblem, w/3" clutch pedal	18.99 kit
R5009A	1972-81	w/o "disc brakes" emblem, w/2" clutch pedal	18.99 kit
Disc Brak			
38359	1967-68	all, with "PARK" on parking brake pedal	19.99 kit
38345*	1969-71	with "disc brakes" emblem, 3" clutch pedal	19.99 kit
38353*	1969-71	w/o "disc brakes" emblem, w/3" clutch pedal	18.99 kit
R5009A	1972-81	w/o "disc brakes" emblem w/2" clutch pedal	18 99 l-it

R5009A	1972-81	w/o "disc bra	kes" emblem	, w/2" clutch	pedal 13	8.99 ki
an 9						E
_ ,	er jasia		8	A9	100251	

1967-69 Billet Pedal Cover Sets

Billet pedal cover sets for 1967-69 Camaro models. Pedal covers are CNC-machined from a solid piece of aluminum to fit the curve of your pedals to perfection and are offered in black, or satin finishes. te: These 3 and 4 piece pedal sets include a emergency brake pedal cover.

Automatic Pedal Covers 3 Piece Manual Pedal Covers 4 Piece 145 00 cat

A9100230	satin	A9100251	satin 172.99 set
• •			116013

#### 1967-81 Dark Series Billet Aluminum Pedal Cover Sets

Give your cockpit a serious, hard core look with these Dark Series billet pedal covers for the classic Camaro. Machined from 6061-T6 billet aluminum, these pedals are then finished in flat black anodized hard coat and then installed with black Torx fasteners. Available for automatic or manual transmission, each set includes hardware

and detailed	mounting	instructions. Dead pedai cover sold separately.			
M16011	1967-81		199.99		
M16012	1967-81	manual transmission	209.99	set	
M16013	1967-81	dead pedal	59.99	ca	

#### 1993-02 Accelerator/Brake Pedal Pad Kit

Reproduction pedal kit for 1993-02 Camaro models equipped with a manual transmission. The accelerator pedal is manufactured in rigid ABS plastic while the brake pad is manufactured in black rubber, as original. Both pedals feature the correct hexagonal pattern and textured pedal faces.



Drum Brakes





3030001



#### 1967-81 AT Brake Pad

OER® reproduction automatic transmission brake pedal pads for various year ranges. Choose disc brake pedal pad with stainless "DISC BRAKES" emblem in center of pad or pedal pad without the emblem. 3930091 1968-81 w/disc brakes logo... 11.99 ea

K982 1967-81 without logo ..... 6.99 ca



F081

#### 1967-81 MT Brake Pad OER® reproduction manual transmission brake pedal

pad for various year ranges. Choose disc brake pedal pad with stainless "DISC BRAKES" emblem in center of pad or pedal pad without the emblem 3935721 1968-81 w/disc brakes logo... 10.99 ea

1967-81 without logo ... 5.99 ca K981



#### 1982-92 MT Brake Pedal Pad

Correct replacement brake pedal pad for all 1982-92 Camaro models with manual transmission. The brake pedal pad is an exact replacement including the honeycomb style pattern.

1982-92...



#### 1982-86 AT Brake Pedal Pad

Correct replacement for all 1982-86 Camaro models equipped with automatic transmissions. This is a replacement part which will install as originals. 14038654 1982-86



#### 1987 AT Brake Pedal Pad

Reproduction brake pedal pad for 1987 Camaro models equipped with an automatic transmission. This is a correct replacement for 1987 Camaro models with

MD8 ontion 153502



#### 1988-92 AT Brake Pedal Pad

Replacement for your late model brake pad. 14038654 1988-92 14 99 ca



#### 1993-02 ABS Brake Pedal Pads

Reproduction brake pedal pads for 1993-02 Camaro models with Anti-Lock brakes. This direct replacement pad is manufactured in rubber with the correct honeycomb pattern as original and features the letters "ABS". Available for automatic or manual transmissions.

15011 1993-02 with MT 1993-02 with AT... 14.99 ca



### 1967-71 Clutch Pedal Pad

Reproduction clutch pedal pad for all manual transmissions from 1967-71 where the brake pedal pad and clutch pedal pad are the same exact size. This pedal pad measures approximately 3-1/2" wide at the top of the pad to fit a 3" pedal. ..... 5.99 ca

1967-71 for 3" pedal......



#### 1977-81 Clutch Pedal Pad

Reproduction of the original clutch pedal pad that was installed on 1972-81 Camaro manual transmission models (except M21 4-speed trans). Each pedal pad is manufactured to replicate the original in every detail. For use on 2" pedal assemblies.

Note: 1976-77 Camaro models with M21 4-spec models with 3" clutch pedal) must use part #K981. 1972-81 for 2" pedal.





OE style reproduction or a GM replacement clutch pedal pads are available for all 1982-02 Camaro models with manual transmissions. The OE style reproduction pad has the correct "Honeycomb" pattern design while the GM replacement pad has a horizontal line pattern. 14038638 1982-02 OE style repro ..... G6547 1982-92 GM replacement.. 14.99 ea

1982-02 Clutch Pedal Pad



Ha:

113:

O

COMPONENTS



#### 1967-81 Rrake Pad Trim Plate

Reproduction brake pedal pad trim for 1967-81 models equipped with automatic transmission and power disc or drum brakes. Features original style tabs for easy replacement. Fits part #3930091 or K982 brake pedal pads.

K920 1967-81 6 99 ca

#### 1967-81 MT Brake Pedal Pad Trim Plate

Reproduction brake pedal pad trim for all manual transmissions from 1967-81 where the brake pedal pad and clutch pedal pad are the same exact size. On some models, the brake pedal was larger than the

clutch pedal to differentiate between the two pedals and provide a larger area for the foot to connect with the brake pedal. This trim plate fits when the 2 pedals are the exact same size.

1967-81 brake pedal pad trim., 5.99 ea

#### 1967-81 MT Clutch Pedal Pad Trim Plate Reproduction clutch pedal

pad trim for all manual transmissions from 1967-81. Part #K911 fits where the brake pedal pad and clutch pedal pad are the same exact size. Part #A9100228 fits when



the clutch pedal is slightly smaller than the brake pedal. To determine which one you need, measure the pedal top at the widest point and order the pad closest to your measurement. Most 1967-71 models are equipped with a 3" pedal. In 1972, the pedal size decreased to 2" at the widest point. 1967-71 for 3" pedal .... 5.99 ca

A9100228 1972-81 for 2" pedal

135



14038655











4

DABH



#### **Brake Pedals/Components**



#### 1967-81 Brake Pedal & Clutch Pedal 🔥

The sets of brake and clutch pedal assemblies contain 2 pedals, 4 nylon bushings, and 1 retainer clip. These pedal assemblies are available for 1967-81 Camaro models Note: This is a prepackaged set and is sold in pairs only

	uires later style clutch pedal pad #A3		
C2554	1967-68	79.99	set
E339	1969	79.99	set
KW327	1970-71		
KW328	1972-81	89 99	set

PEDAL COMPONENTS



#### 1982-02 Clutch/Brake Pedal Assembly

Reproduction clutch and brake pedal assembly for 1982-02 Camaro models. Ideal for those who are converting to a manual transmission, or for those need a replacement assembly. 1982-92 assemblies include switches and pigtails, 1993-02 assemblies include the throttle pedal assembly.

A9400135 A9400139	1982-92 1993-02	



#### 1967-69 Muscle Car Pedal Assembly Give your interior a fresh look with a muscle car pedal

set. This is a direct bolt-in assembly, manufactured from lightweight aluminum and features graphite powder coated arms with silver pedals. Made in USA. Note: \*For drive-by-wire applications. Accelerator arm

- 1	not included.				
П	P107*	1967-69	auto - DBW	509.99 set	
П	P117	1967-69	auto	700.99 set	
П	P118	1967-69	manual	928.99 set	



#### 1967-68 Brake/Clutch Pedal Assemblies

Reproduction brake and clutch pedal assemblies for 1967-68 Camaro models. Pedal assemblies include: brake pedal, clutch pedal (manual trans only), pedal support bracket, pedal pad, and trim,

A910210	1967-68	with AT	229.99 ea
A910041	1967-68	with MT	258.99 ea



#### 1967-69 Brake/Clutch Pedal Support Bracket

Reproduction brake and clutch pedal support bracket for 1967-69 Camaro models. Features heavy gauge steel stamping as original and fits automatic or manual pedals. Replaces 1967-68 GM part #3918739 and 1969 GM part #3950064, 3972008, 3999496.

3918739	1967-68	AT or MT	99.99 ea
3950064	1969	AT or MT	99.99 ea



#### 1967-69 Automatic Brake Pedal 🔥

Replace your worn out or missing brake pedal with this quality reproduction. Fits all 1967-69 Camaro models with automatic transmissions.

KW831 1967-69.



#### 1967-68 Pedal Support Rod Set

Reproduction pedal support rods for Camaro models with automatic or manual transmission. These rods support the pedal support assembly and also support the steering column

A9100217 1967-68 20 00 cm





#### 1967-69 Master Cylinder Clevis Pin 🔥 Reproduction master cylinder clevis pin for 1967-69 Camaro models. This pin is used to attach the master

cylinder pushrod to the brake pedal assembly. Can be used on vehicles with manual or power brakes. Includes retainer clip. Made in USA. HC452 1967-69 6 99 ca



### 1967-69 Brake/Clutch Pedal Pin 🔥

Reproduction brake/clutch pedal pin for 1967-69 Camaro models. This pin holds the clutch and brake pedals to the housing under the dash.

HC453 1967-69 pin with clip...... 17.99 ea 1967-69 PT10 2.99 ca clin only

#### K1448 1967-92 Brake and Clutch Pedal Bushings

Your choice of OER® reproduction or GM service replacement of the often worn nylon brake and clutch pedal bushings. These bushings fit over the brake and clutch cross shafts and help eliminate excessive side to

side movement and pedal binding at the pivot. G8545 1967-92 GM replacement....... 4.99 ea K1448 1967-92 OER® - set of 4 ...... 4.99 set



#### 1967-81 Clutch Pedal Return Bumper 🔥

Replace your worn out or missing clutch pedal bumper with this quality reproduction. This bumper is correct for all 1967-81 Camaro models with manual transmissions 1967-81 3 99 ca

1967-81 Pedal Retainer Installs on the end of the clutch pedal

retaining rod and linkage rods on 1967-\$1 models 3749084 1967-81



2.59 ca

#### 1967-78 Park Brake Adjustment Nuts

Park brake cable adjustment nuts for Camaro models. Replacement for the right rear cable nuts. A9500106 1967-78

AUTHORIZED



mounted brake boosters or under floor linkage when you need a longer rod to reach the pedal. Rod can be cut to your desired length if necessary. Rod measures 4-3/4' overall, 3" on the threaded portion, and thread size is 3/8"-24 on the female end, and 3/8"-24 on the male end. Includes nut. Zinc-plated for corrosion resistance. 153651



#### 3/8"-24 Rrake Pedal Clevis

Universal fit clevis for many potential uses, including connecting a brake master cylinder or power brake booster pushrod to the brake pedal arm. Measures approximately 2" long, is tapped for 3/8"-24 fine thread. Zinc-plated for superior corrosion resistance. 1536607. universal



Universal fit pedal rod extensions are ideal for firewall mounted brake boosters or under floor linkage when you need a longer rod to reach the pedal. Rods measures 1-1/2" or 2-1/2" overall, hole size is 3/8" on the end. Comes zinc-plated.

1-1/2" 2-1/2" 153661 153662 7.99 ca

#### Brake Lamo Switch Retaining Clip

Reproduction of the retaining clip that holds the brake lamp switch in place The retaining clip is designed for 1/2" diameter switches



1361699 1967-81



#### 1970-81 Ston Lamn Bracket

Stamped stop lamp bracket for 1970-81 Camaro models without cruise control. Includes correct nut and bolt. A9100229 1970-81



#### 1967-02 Brake Lamo Switch

Replacement brake lamp switches for your 1967-02 Camaro models.

vote: CC=Cruise Control, SC = Speea Control.			
Reproduct	ion		
1261219	1967-69	without cc, w/o sc	6.99 e
25524845	1970-86	with cc	8.99 c
1261219	1970-72	without cc	6.99 c
1261219	1973-79	without cc, w/o sc	6.99 c
1261219	1976-79	without cc	6.99 c
1261219	1980-81	without cc, AT	6.99 c
1261219	1980-86	without cc, MT	6.99 c
25504628	1981-86	without cc, AT	9.99 c
DR492	1987-92	without cc, AT	19.99 c
DR495	1987-92	with cc	12.99 c
DR492	1989-92	w/o cc, 5-speed MT	19.99 c
DR461	1995-98	6 terminal	7.99 e
DR4112	1999-02	6 terminal	18.99 e
Delco Rep	lacement		
2850A	1967-86	with cc	14 99 €

#### 1995-98 6 terminal 1999-02 6 terminal .. 1967-69 Brake Lamp Switch Bracket

Reproduction brake lamp switch bracket mounts on the brake pedal and engages the stop lamp switch on 1967-69 Camaro models equipped with optional power brakes 14298 1967-69

D1541D











## П ë DABH

m

#### KAR Accessories



#### Black Billet Aluminum Throttle Assembly

Gleaming polish not your style? Then take a look at these stealthy black billet spring loaded throttle assemblies that feature a removable lower arm splined for versatile mounting to either the right or left of the bracket. The shaft and arm are machined together into bracket. The shaft and arm are machined together into a one piece design requiring no pins. Matching black billet brake pad mounts with a 1/2\*-20 stud built into the back of the pad. Available in standard or extra large sizes. Pedal floor spacers are recommended when installing pedal on vehicles with thick carpet or carpet padding.

Throttle Assembly with Rubber Insert BG6004 standard size, 1-1/2" x 4" 204.99 ea BG6012 X-large, 2" x 5". 210.99 ca

Brake Pedal with Rubber Insert Pad RG6005 standard size, 3" x 2"...... X-large, 3-3/4" x 2-3/4"... 66 99 es 72.99 ca RG6013

Dimmer Switch Pedal with Rubber Insert Pad BG6006

Throttle Pedal Floor Spacer GPS6014B black

32.99 ca









through firewall

#### 1967-69 Rillet Aluminum Pedal Assembly

These 1967-69 Camaro billet aluminum throttle pedal assemblies are designed to bolt into the stock location on the firewall, allowing you to change from rod linkage to throttle cable. The throttle pad is spring loaded like the OE design and splined for right or left adjustment of the foot pad. Brake pad cover is designed to fit over the stock steel pad. Available in solid billet or with

I HODEL HISCI	ts in paus.	
BAG6091	accelerator pedal only	79.99 ca
BAG6092	accelerator pedal w/rubber	79.99 ca
BAG6095	accelerator pedal assembly	210.99 ea
BAG6096	acc. pedal assy. w/rubber	210.99 ca
BAG6093	AT brake pad	79.99 ca
BAG6094	AT brake pad with rubber	79.99 ca
BAG6101	MT brake/clutch pad	62.99 ea
BAG6102	MT brake/clutch pad w/rbbr	62.99 ca
BAG6100	park brake pad	39.99 ca
BAG6099	park brake pad w/rubber	39.99 ea

LOKAR ACCESSORIES







### Polished Aluminum Throttle Assembly 🔥

Polished billet aluminum throttle assemblies are the first spring loaded pedals in the industry! These beautifully carved pieces are spring loaded like the OE design, and feature a splined removable lower arm for versatility in mounting to the right or left of the bracket. The shaft and arm are combined in a one piece design that requires no pins. Matching billet aluminum brake pad mounts with a 1/2"-20 stud built into the back of the pad. Available in a standard size or extra large size. Pedal floor spacers are recommended when installing

pedal on vehi	cles with thick carpet or carp	et paddi	ing
Throttle Asse	mbly with Ball Milled Pad		
BAG6001	standard, 1-1/2" x 4"	204.99	ca
BFG6010	X-large, 2" x 5"	210.99	ca
Brake Pedal	with Ball Milled Pad		
BAG6002	standard, 3" x 2"	66.99	ca
BFG6011	X-large, 3-3/4" x 2-3/4"	72.99	ca
	tch Pedal with Ball Milled I		
BAG6003		32.99	ca
Throttle Peda	al Floor Spacer		
GPS6014	billet aluminum	32.99	ca
Throttle Asse	mbly with Rubber Insert		
BAG6004	standard, 1-1/2" x 4"	204.99	ca
BFG6012	X-large, 2" x 5"	210.99	ca
	with Rubber Insert Pad		
BAG6005	standard, 3" x 2"		
BFG6013	X-large, 3-3/4" x 2-3/4"	72.99	ca

Dimmer Switch Pedal with Rubber Insert Pad

billet aluminum

Throttle Pedal Floor Spacer



#### Chromed Steel Throttle Assembly

The first spring loaded pedals in the industry! These chromed steel throttle assemblies are spring loaded like the OE design, and feature a removable, splined lower arm for versatile mounting to the right or left of the bracket mount. Available in standard or extra large pedal

sizes. A m	sizes. A matching dimmer switch pad also available.			
	Chrom	ed Steel		
	ssembly with R			
SG6007		1-1/2" x 4"		
SG6016	X-large	2" x 5"	162.99 ea	
Brake Ped	al with Rubber	Insert Pads		
SG6008	standard size	3" x 2"	66.99 ea	
SG6017	X-large	3-3/4" x 2-3/4"	78.99 ea	
Dimmer S	witch with Rub	ber Insert Pads		
SG6009			32.99 ea	
Throttle Pedal Floor Spacer				
GPS6015	chrome		32.99 ea	



#### Fliminator Floor Mount Gas Pedal

The Eliminator floor mount gas pedal is crafted from billet aluminum and designed to eliminate routing cables through the firewall. It includes an adjustable aluminum splined shaft and stainless steel under the floor cable mounting bracket Can be mounted in multiple positions for various floor and toe board angles.

rtant: Requires a 36" cut-to-fit Lokar throttle cable, LS1. Ramjet and Vortec applications require a 48" throttle cable. with ball milled pad ... FM6097 222 99 69 FM6098 brushed w/rubber inserts.. 222.99 ea FM6099 black w/rubber inserts ..... 222.99 ea GPS6016 alum pedal floor spacer .... 48 99 69 GP\$6016B black pedal floor spacer... 48 99 ca



### Billet Adiustable Footrest

Fabricated from billet aluminum, these adjustable precision footrests feature universal mounting and adjustable angles for your ultimate comfort. Available ball milled or with rubber inserts. Includes stainless

SU	steel mounting nardware. Measures: 1-1/2" x 4".				
FI	R6115	with ball milled pad	93.99	ea	
FI	R6116	brushed with rubber inserts	93.99	ea	
FI	R6117	black with rubber inserts	93.99	ea	

32 99 ca

32.99 ca

BAG6006

GPS6014

#### **NKAR Accessories**



#### CTS-V Drive-By-Wire Pedal Pad

This direct-fit billet accelerator pedal pad is designed for applications running an LS-series engine with the CTS-V drive-by-wire pedal. Features a curved pedal pad with rubber inserts. Made in USA.

DBW6200A brushed ..... DBW6200B black .. 162.99 ea



#### 1967-81 Drive-Bv-Wire Pedal Brackets

Designed for bolt on installation, this bracket adapts the popular GM 10379038 or equivalent pedal to your 1967-81 Camaro, Remove the factory throttle linkage and bolt in place for a simple install. Adjustable to accommodate any driver. Includes black powder coated brackets and necessary stainless steel hardware. Note: Pedal assembly is not included with brackets. Genuine GM pedal assembly is sold separately.

Pedal Assem	bly Only	
G13229	Genuine GM #10379038	219.99 ea
Pedal Brack	ets Only	
DBW6300	1967-68	
DBW6301	1969	159.99 ea



#### 1967-69 Park Brake Assembly

This is a quality reproduction of a commonly broken or missing part from many 1967-69 Camaro models. This assembly includes: pedal arm, return spring, release lever, and handle. Fully functional and readyto-install in your vehicle.

1967-68... K1106 K1107 1969 .... 69.99 ca



# 3945593

#### 1967-81 Park Brake Pad

Correct reproduction of the park brake pedal pads for 1967-81 Camaro models. The 1967-68 style pad features the word "PARK". 3893181 1967-68 with "PARK" logo .... 4.99 ea 3945593 1969-81 w/o "PARK" logo ..... 5.99 ea



#### 1967-81 Park Brake Trim Plate

factory ins	ion park brake trim plates for 196: talled deluxe interiors. May be ins 31 Camaro models.	
3893182		4.99 ca
3954594	1969-81	5 99 ca





















with rubber

o

CONSOLE

#### Under Dash Park Brake Pedal Assembly This foot operated park brake assembly gives you

ease of operation along with a clean, out of the way appearance. Available in 2 styles and 3 different finishes, these pedal assemblies feature dash to firewall adjustability, adaptable mounting location capability, and hidden, heat treated gears and mechanisms for an uncluttered finish. They also include a rubber stop for quiet pedal return, as well as complete hardware and instructions. Connector cables sold separately.

	Billet Aluminum			
Solid Ball	Milled Arm			
FB9000	with ball milled pad	404.99		
FB9001	with rubber inserts in pad	404.99		
CNC Cute	out Arm			
FB9002	with ball milled pad	404.99		
FB9003	with rubber inserts in pad	404.99		
Chrome Billet Aluminum				

Chrome Billet Aluminum			
	Milled Arm		
FB9004	with ball milled pad	516.99	ca
	with rubber inserts in pad	516.99	ea
CNC Cute			
FB9006	with ball milled pad	516.99	ca
FB9007	with rubber inserts in pad	516.99	ca

Black Billet Aluminum				
Solid Ball Milled Arm				
FB9001B with rubber inserts in pad	. 404			
CNC Cutout Arm				

FB9003B with rubber inserts in pad.... 404.99 ea LOKAR ACCESSORIES









